Rosetta - ROMAP

To Planetary Science Archive Interface Control Document

RLGS-SPEC-SONC_DPS-SCIE-9065-CNES

RO-ROL-ROMAP-EAICD

Issue 1 Revision 3

13 March 2009

Prepared by: Instrument Archive Responsible and SONC

Approved by: U. Auster I. Apathy





Document No. Issue/Rev. No.

Date

RO-ROL-ROMAP-EAICD 001 / 003 17-March-09

Page 2



Document No. Issue/Rev. No. Date Page RO-ROL-ROMAP-EAICD 001 / 003 17-March-09

3

Distribution List

Recipient	Organisation

Change Log

Date	Sections Changed	Reasons for Change
2 March 2005	Creation of Issue 1 Revision 0	Initialized by TU-BS, updated by SONC. Delivered to DAWG.
24 May 2007	Sect. 2.2.1	Internal Review RIDs
14 January 2008	Revision 2	PI related RID's answered
16 March 2009	Revision 3 4.3.2, 4.3.5	Format of SPM levels 2 and 3 data changed to combined detached labels



Document No. Issue/Rev. No. Date

Page

RO-ROL-ROMAP-EAICD 001 / 003

17-March-09

TBD ITEMS

Section	Description	
2.4.8	ROMAP-SPM Derived Data	
3.4.3.6	Geometry directory	
		_
		_
		_

Document No. Issue/Rev. No. Date

RO-ROL-ROMAP-EAICD 001 / 003 17-March-09

Page

Table Of Contents

1	Intr	oduction	3
	1.1	Purpose and Scope	3
	1.2	Archiving Authorities	3
	1.3	Contents	
	1.4	Intended Readership	
	1.5	Applicable Documents	
	1.6	Acronyms and Abbreviations	4
	1.7	Contact Names and Addresses	5
2	Ove	rview of Scientific Objectives, Instrument Design, Data Handling Process and Product Generation	5
	2.1	Scientific Objectives	6
	2.2	Instrument Design	8
	2.2.		
	2.2.	2 ROMAP Electronics	11
	2.3	Data Handling Process	13
	2.4	Overview of Data Products	
	2.4.	6	
	2.4.	=	
	2.4.		
	2.4.		
	2.4.		
	2.4.		
	2.4. 2.4.		
3		hive Format and Content	
	3.1 3.1.	Format and Conventions Deliveries and Archive Volume Format	
	3.1.		
	3.1.		
	3.1.		
	3.2	Standards Used in Data Product Generation	20
	3.2.	1 PDS Standards	20
	3.2.	2 Time Standards	20
	3.2.	Reference Systems	24
	3.3	Data Validation	25
	3.3.	1 MAG quality parameter	25
	3.3.	2 SPM quality parameter	25
	3.4	Content	26
	3.4.	1 Volume Set	26
	3.4.		26
	3.4.	3 Directories	27



Document No. Issue/Rev. No.

RO-ROL-ROMAP-EAICD 001 / 003

Date

17-March-09

Page 2

4	Deta	uiled Interface Specifications	31	
2	4.1	Structure and Organization Overview	31	
2	4.2	Data Sets, Definition and Content	31	
2	4.3	Data Product Design	32	
	4.3.1	Magnetometer Science Edited Data Product Design (Level 2)	32	
	4.3.2	Simple Plasma Monitor Science Edited Data Product Design (Level 2)	34	
	4.3.3 Housekeeping Edited Data Product Design (Level 2)			
	4.3.4	Magnetometer Science calibrated Data Product Design (Level 3)	68	
	4.3.5	Simple Plasma Monitor Science Draft Calibrated Data Product Design (Level 3)	75	
	4.3.6	Housekeeping Calibrated Data Product Design (Level 3)	120	
	4.3.7			
5	App	endix: Available Software to read PDS files	131	
6	Appendix: Example of PDS detached label for ROMAP MAG level 2 data product131			
7	Appendix: Example of PDS combined detached label for ROMAP SPM level 2 data product 133			
8	Appendix: Example of Directory Listing of Data Set RL-CAL-ROMAP-2-CVP-SPM-V1.0135			



Document No. Issue/Rev. No.

Date

RO-ROL-ROMAP-EAICD

Rev. No. 001 / 003 17-March-09

Page :

1 Introduction

1.1 Purpose and Scope

The purpose of this EAICD (Experimenter to Planetary Science Archive Interface Control Document) is two fold. First it provides users of the ROMAP instrument with detailed description of the product and a description of how it was generated, including data sources and destinations. Secondly, it is the official interface document between ROMAP and Planetary Science Archive (PSA) of ESA.

1.2 Archiving Authorities

The Planetary Data System Standard is used as archiving standard by:

- NASA for U.S. planetary missions, implemented by PDS
- ESA for European planetary missions, implemented by the Research and Scientific Support Department (RSSD) of ESA

ESA's Planetary Science Archive (PSA)

ESA implements an online science archive, the PSA

- to support and ease data ingestion
- to offer additional services to the scientific user community and science operations teams as e.g.:
 - search queries that allow searches across instruments, missions and scientific disciplines
 - o several data delivery options as:
 - direct download of data products, linked files and data sets
 - ftp download of data products, linked files and data sets

The PSA aims for online ingestion of logical archive volumes and offers the creation of physical archive volumes on request.

1.3 Contents

This document describes the data flow of the ROMAP instrument on Rosetta from data acquisition until the insertion into the PSA for ESA. It includes information on how data were processed, formatted, labeled and uniquely identified. The document discusses general naming schemes for data volumes, data sets, data and label files. Standards used to generate the product are explained. Software that may be used to access the product is explained further on.

The design of the data set structure and the data product is given. Examples of these are given in the appendix.

1.4 Intended Readership

The staff of the archiving authority (Planetary Science Archive, ESA, RSSD, Lander team, design team) and any potential user of the ROMAP data.



Document No. RO-ROL-ROMAP-EAICD

Issue/Rev. No. 001 / 003 Date 17-March-09

Page 4

1.5 Applicable Documents

- AD 1. Planetary Data System Preparation Workbook, February 17, 1995, Version 3.1, JPL, D-7669, Part1
- AD 2. Planetary Data System Standards Reference, August 1, 2003, Version 3.6, JPL, D-7669, Part 2
- AD 3. Rosetta Archive Generation, Validation and Transfer Plan, January 10, 2006, Issue 2, Rev. 3, RO-EST-PL-5011
- AD 4. ROSETTA Archive Conventions RO-EST-TN-3372 Issue 5, Rev. 6, 25 March 2010
- AD 5. ROSETTA-RPC-MAG To Planetary Science Archive Interface Control Document EAICD RO-IGEP-TR0009 Issue 2.1
- AD 6. ROMAP Electronics FM2 ADP, RO-LRO-DP-300002-UA, Issue 1, Revision 0, 16/05/2001
- AD 7. ROMAP Boom & Sensor FM2 ADP, RO-LRO-DP-300003-UA, Issue 1, Revision 1, 16/07/.2001
- AD 8. ROMAP Instrument Calibration Report FM2, RO-LRO-TR-300010-WM, Issue 1, Rev. 1, 15/11/2000
- AD 9. CDMS Command and Data Management System Subsystem Specification RO-LCD-SP-3101 29/08/2001. Issue 3. Rev. 5
- AD 10. CDMS Command and Data Management System Operation Manual RO-LCD-SW-3402 12/02/2001, Issue 1, Rev. 2
- AD 11. Rosetta Time handling RO-EST-TN-3165, issue 1 rev 0, February 9, 2004
- AD 12. DDID- Data Delivery Interface Document RO-ESC-IF-5003 Issue B6 23/10/2003

1.6 Acronyms and Abbreviations

CDMS Command and Data Management System

CEM Channel Electron Multiplier

CNES Centre National d'Etudes Spatiales

CODMAC Committee On Data Management, Archiving, and Computation

COSAC Cometary Sampling And Composition
DDS Data Delivery System (ESOC server)

DECW Data Error Control Word

EAICD Experiment Archive Interface Control Document

EGSE Electronic Ground Support Equipment

ESA European Space Agency

ESOC European Space Operation Center

ESTEC European Space Research and Technology Center

ESS Electrical Support System

FM Flight Model

FPGA Field-Programmable Gate Array GRM Ground Reference Model

HK Housekeeping

IWF Institut für Weltraumforschung (IWF) in Graz

LOBT Lander On Board Time

MPS Max-Planck-Institut für Sonnensystemforschung

N/A Not Applicable

NASA National Aeronautics and Space Administration

OBDH On Board Data Handling OOBT Orbiter On Board Time

OBT On Board Time

PDS Planetary Data System
PECW Packet Error Control Word
PI Principal Investigator
PID Process Identifier

PSA Planetary Science Archive PVV PSA Volume Verifier

SC Science

QM Qualification Model



Document No. RO-ROL-ROMAP-EAICD

Issue/Rev. No. 001 / 003 Date 17-March-09

Page 5

RF Radio Frequency

ROMAP Rosetta Magnetometer and Plasma Monitor

S/C Spacecraft

SCET Spacecraft Event Time

SFDU Standard Formatted Data Unit

SONC Science Operations and Navigation Center(CNES-Toulouse)

TBC To Be Confirmed
TBD To Be Defined
TC Telecomand

UTC Universal Time Coordinated

1.7 Contact Names and Addresses

Daniel Popescu, GFI Toulouse data processing software responsible dpopescu@afi.fr

Hans Ulrich Auster, IGeP, TU-Braunschweig Magnetometer PI <u>uli.auster@tu-bs.de</u> +49 531 391 5241

Istvan Apathy, KFKI Budapest SPM PI apathy@sunserv.kfki.hu +36 209611030 +36 13922291

Gerhard Berghofer, IWF Graz Controller responsible Gerhard.Berghofer@oeaw.ac.at +43 316 4120 564

Anatoly Remizov, IKI Moscow SPM sensor responsible remizov@linmpi.mpg.de +49 5556 9790

Reinhard Roll, MPS Lindau Pressure sensor responsible roll@linmpi.mpg.de +49 5556 979 166

2 Overview of Scientific Objectives, Instrument Design, Data Handling Process and Product Generation

Main scientific goals of ROMAP are (1) long term measurements on the surface to study the cometary activity as function of the distance from the Sun and (2) magnetic measurements during the descent phase of the Lander to investigate the structure of the remnant magnetization of the nucleus.

The ROMAP sensors (fluxgate magnetometer, electrostatic analyser and Faraday cup) measure the magnetic field from 0 to 32Hz, ions up to 8.0 keV and electrons up to 4.2 keV. High integration level of



Document No.

RO-ROL-ROMAP-EAICD

Issue/Rev. No. 001 / 003 Date 17-March-09

Page 6

sensors and electronics. That is the basic for a combined field/plasma measurement instrument with less than 1 Watt power consumption and 1 kg mass. Additional two pressure sensors are included in the ROMAP sensor arrangement. The sensors are moved from COSAC to ROMAP to optimise long term operation of pressure sensors. Data of both pressure sensors are transmitted within the housekeeping frame and are handled / archived as housekeeping values

2.1 Scientific Objectives

The Magnetometer (MAG) and the Simple Plasma Monitor (SPM) are the two experiments of the Small Instrument Package ROMAP, which complement the plasma packages onboard the ROSETTA Orbiter. Both instruments deliver data about the comet / solar wind interaction and the cometary activity as function of the distance from the sun and the onset of the diamagnetic cavity formation. The SPM sensor is able to determine the major solar wind parameters like density, speed, temperature, and flow direction. The Magnetometer sensor is able to determine the magnetic field vector.

Based on camera data from the flybys of the VEGA/GIOTTO spacecrafts at comet p/Halley in 1986, it was found that only a small part of the nucleus is active. As a consequence, new models about the internal structure of the nucleus were developed, in which the heat conductivity of the surface material is a key parameter. Up to the present, however, there are no direct measurements. On the background of such models, the gas production rate Q of the target comet p/Wirtanen was calculated as function of its radial distance to the Sun [Fuselier 1995; Kührt 1995]. Whereas the predictions of both models for perihelion distances are almost identical, they significantly differ for greater distances. For R=3.5AU, for example, there is a discrepancy of about four orders of magnitude: Q=10²³ s⁻¹ according to Fuselier's model and Q=10²⁷ s⁻¹ from Kührt. This great discrepancy is an example, which demonstrates the large uncertainties about the internal structure of the nucleus.

To date, most of the studies of comet-solar wind interaction address a well-developed cometary atmosphere. During the last decade, however, it has become apparent from both observation and theory that even weakly outgassing (or weakly magnetized) bodies may act as obstacles to the solar wind, creating effects that spacecraft magnetometers can resolve. As a result of bi-ion fluid simulations of the solar wind interaction with a weakly outgassing comet (Bogdanov et al. 1995), for example, one can distinguish between three main interaction regimes ordered with increasing neutral gas production rate Q. For $Q < 10^{25} \, s^{-1}$ the cometary activity is negligible and the body behaves like an asteroid. In the range $10^{25} \, s^{-1} < Q < 10^{27} \, s^{-1}$ effects become important that cannot be explained in the framework of classical one-fluid MHD theory since the characteristic scale lengths are smaller than the heavy ion gyro-radius. There is no bow shock, only Mach cone-like structures, and the heavy ion fluid flows along a cycloidal orbit accompanied by a small-scale structuring (heavy ion bunching). This structuring is sensitive to the parameters involved (Alfven Mach number, plasma beta, production rate). In the range $10^{27} \, s^{-1} < Q$ one is confronted with a well-developed cometary atmosphere as, for example, found at p/Grigg-Skjellerup, p/Giacobini-Zinner and p/Halley. Characteristic features are the formation of a diamagnetic cavity in the immediate vicinity of the nucleus, a cometopause (ion composition boundary) and a bow shock.

For the formation of a magnetic cavity around the nucleus, from which the solar wind is excluded, a rough estimate can be derived. According to the momentum flux balance of solar wind and purely cometary plasma at the interface, the cavity radius is given by

_

(σ ionisation rate, μ mass ratio cometary ions to protons, n_{sw} solar wind density, v_{sw} solar wind velocity; see also Haerendel 1987). A cavity with a radius of 10km (as a reasonable lower limit) requires a production rate $Q=5\times10^{27}\,\mathrm{s}^{-1}$, which appears to be a threshold value for the existence of a cavity.

After landing, magnetometer and plasma monitor shall operate in a common mode (surface mode). Aim is to measure during a full cometary rotation period (8h). If the operation time is limited for energy reasons operation during a full cometary day (4h) is planed. The measurement shall be repeated in regular intervals (e.g. each 4 days) to monitor the plasma evolution with closer distance to Sun. Measurements have to be done synchronously with RPC onboard the orbiter.



Document No. Issue/Rev. No.

Date

RO-ROL-ROMAP-EAICD 001 / 003

17-March-09

Page 7

For the first time ever, the ROSETTA mission provides magnetic field measurements at very low distances from a cometary nucleus in a situation where the cometary activity is not yet fully developed. If the nucleus is not protected by an atmosphere produced by outgassing, the solar wind interacts directly with the intrinsic field and one can expect a situation similar to that observed at GALILEO's flyby at the asteroids Gaspra and Ida. Whereas the closest approach at these flybys was of the order of 1000 km, the situation here is much better because the surface field can be measured directly, practically not affected by the solar wind. In addition, during the approach to the nucleus, the probe can measure the variation of the magnetic field with distance and thus one should be able to clearly identify the type of the possible remnant magnetization.

Magnetometer data from GALILEO's flyby at the two asteroids Gaspra and Ida [Kivelson et al. 1993] together with model calculations [Baumgärtel et al. 1994, Kivelson et al. 1995a,b] have been interpreted in terms of an intrinsic magnetization of these bodies. It is generally assumed that this is remnant magnetization due to magnetic minerals such as iron-nickel, magnetite, and pyrrhotite, which were magnetized by relatively strong magnetic fields in the early solar nebula [e.g., Sugiura and Strangway 1988]. In the case of a generic relationship between asteroids and comets as to their refractory components, the magnetism of cometary nuclei could be caused by material exhibiting a natural remnant magnetization (NRM) in much the same way. Whether or not such material is present in cometary nuclei is still under debate.

Both, experimental results (mass spectrometry of particles escaped from p/Halley) and theoretical models point out primary magnetic minerals and possibly secondary magnetic material as well. One should expect the more pristine bright cometary regions to be characterized by rather primary magnetic material whereas the dark fractionated regions should be enriched by secondary magnetic material. More specifically, the following magnetic minerals/materials are being considered: Fe₃ O₄ (magnetite), Fe-Ni (metal) and (Fe,Ni)_{0.9} S (pyrrhotite) as major carriers in the light regions and magnetite and a Fe-S-Ni-Si-O-rich phase in the dark regions. This is probably the main carrier of the NRM in bulk samples of C1-chondrites.

The growth of fractal aggregates from collisions between small dust grains is generally accepted to be the first step in the formation of planetesimals and cometesimals in the early solar system. Until now, the grain-grain interactions considered within this scenario were of mechanical and electrostatic nature only. If magnetized material were present at this stage, as is suggested by meteoritic and asteroidal evidence, magnetic interactions between dust particles should be taken into account as well. It has been shown experimentally [Nuth et al. 1994] and numerically [Nübold and Glassmeier 1999, 2000] that magnetized grains tend to build elongated structures of low fractal dimension and non-vanishing magnetic moment (see Figure 1). In case of enough magnetic material is available, this process may lead to centimetre or even metre sized magnetic structures, which ROMAP might be able to detect. Remnant magnetization of primitive objects such as comets could thus be called "accretional remanence".

Document No. Issue/Rev. No. Date

RO-ROL-ROMAP-EAICD 001 / 003 17-March-09

Page

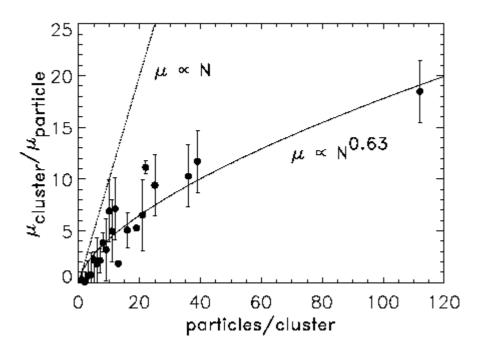


Figure 1 . Accretional remanence of growing magnetic dust aggregates in a numerical simulation [Nübold and Glassmeier, 2000].

2.2 Instrument Design

The ROMAP hardware consists of a combined magnetic field (MAG) and plasma (SPM) sensor mounted on a small boom, the near sensor electronics, a high-voltage generator (HV-part) and a small DPU (controller).

2.2.1 ROMAP Sensors

The magnetic field is measured with a vector compensated ringcore fluxgate magnetometer designed by the TU-Braunschweig and manufactured by the MPE Garching. The sensor consists of two ringcores (crossed in to each other) as well as pick-up coils and Helmholtz coils for each sensor axis. The coil system design without mechanical support allows the compensation of the external field on the ringcore position with high homogeneity and low weight (the overall sensor weight is 30g). Dynamic feedback fields as well as offset fields up to 2000nT can be generated in order to compensate Lander and/or Orbiter DC stray fields. The determination of Lander and Orbiter offsets could be done during the cruise phase using non compressible waves in the solar wind [Hedgecock 1975]. Parallel measurements of Lander and Orbiter magnetometer during Lander eject, descent and during measurement campaigns on the cometary surface gives an additional input for the inflight calibration.

The main part of the SPM-sensor is a hemispherical electrostatic analyzer with two channeltrons (CEM's) for ions measurement and one for electrons measurement. The entry of the ion channels is equipped with deflection plates to realize the spatial resolution. Despite the small size of the sensor, the sensitivity and resolution of the instrument are high and its field of view wide (appr. 100 degree). The E/q-range extends from 0 to 8 kV. Using CEMs in counting mode the electrostatic analyzer measures electron and ion distribution in a wide energy range. Hemispherical deflection plates analyze the energy in 32 or 64 steps. All major plasma parameters as electron-, proton and proton bulk velocity, density and isotropic temperature can be derived. A retarding-grid Faraday cup sensor is implemented to measure currents due to fluxes of low energy charged particles on a collector plate. The Faraday cup measures the "reduced" velocity distribution of the plasma due



Document No. Issue/Rev. No.

RO-ROL-ROMAP-EAICD 001 / 003

Date 17-March-09

Page 9

to its inherent integration over velocities contained in a plane of differential thickness perpendicular to the axis of the sensor. Because the sensor is not differential in angle, the Faraday cup requires relatively low data rates. But for a given orientation it provides differential information in velocity space only along a direction perpendicular to the retarding grid [Lazarus et al. 1993].

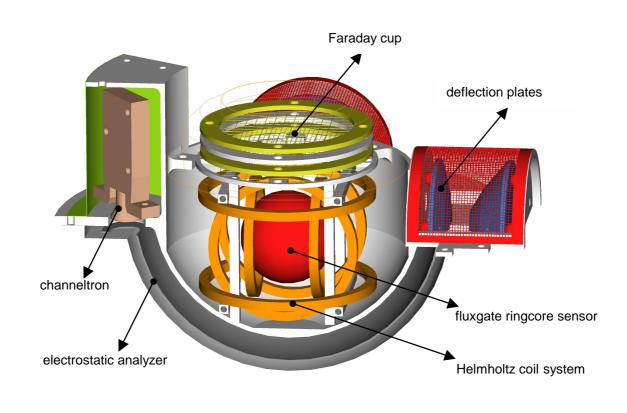


Figure 2 ROMAP MAG and SPM sensors compartment.

SPM sensor and fluxgate sensor integrated within one spherical sensor head. Figure 2 shows the sensor compartment. The sensor head is mounted on a 60 cm boom which is fixed with a hinge on the upper edge of the Lander structure and with a launch lock on the Lander balcony. After opening the launch lock, the boom

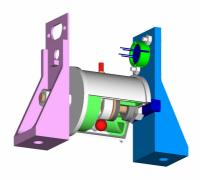


Figure 3 Pressure sensors

is deployed by two springs inside the hinge.



Document No. RO-ROL-ROMAP-EAICD

Issue/Rev. No. 001 / 003 Date 17-March-09

Page 10

Two pressure sensors are selected to cover the whole pressure range from 10⁻⁸mbar to 10¹mbar. For the range from 10⁻⁸mbar to 10⁻³mbar an ionising system (Penning) is deployed while for the range from 10⁻³mbar to 10¹mbar a heat conduction sensor (Minipirani) is available. The pressure data are transmitted in the housekeeping frames. They are handled and archived as housekeeping and not as scientific values. The combined magnetometer / SPM sensor is mounted on a 60 cm boom which is fixed with a hinge on the upper edge of the Lander structure and with a launch lock on the Lander balcony. After opening the launch lock, the boom is deployed by two springs inside the hinge. Boom and the related coordinate systems are shown in Figure 4.

The SPM sensor, the Pressure sensors and all boom parts are designed by the MPS Lindau.

ROMAP sensor orientation

Coordinates (in Lander system) of rotation centre:

X:	186.82mm	
Y:	-315.0mm	
Z:	526.2mm	

Sensor centre in stowed position:

X:	20.2mm
Y:	-315.0mm
Z:	58.7mm

Sensor centre in fully deployed position:

X:	-329.1mm
Y:	-315.0mm
Z:	526.2mm

Convertion of ROMAP system (R) in Lander System (L):

Stowed:

$$(L) = \begin{pmatrix} 0 & 0.336 & -0.942 \\ 1 & 0 & 0 \\ 0 & 0.942 & 0.336 \end{pmatrix} (R)$$

Deployed:

$$(L) = \begin{pmatrix} 0 & 1 & 0 \\ 1 & 0 & 0 \\ 0 & 0 & 1 \end{pmatrix} (R)$$

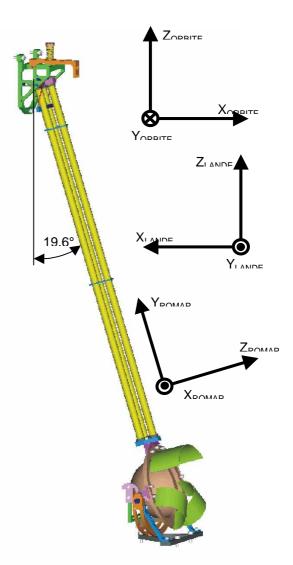


Figure 4 ROMAP sensors orientation

Document No.

RO-ROL-ROMAP-EAICD

Issue/Rev. No. 001 / 003 Date 17-March-09

Page 11

2.2.2 ROMAP Electronics

The ROMAP electronics consists of two boards placed inside the common electronics box. The central part of the near sensor electronics on the first board is a FPGA which controls AD and DA-converters. The 16-bit AD converters are digitising science and housekeeping data from all three sensors. In the block diagram (Figure 5) this data flow is drawn with dotted lines.

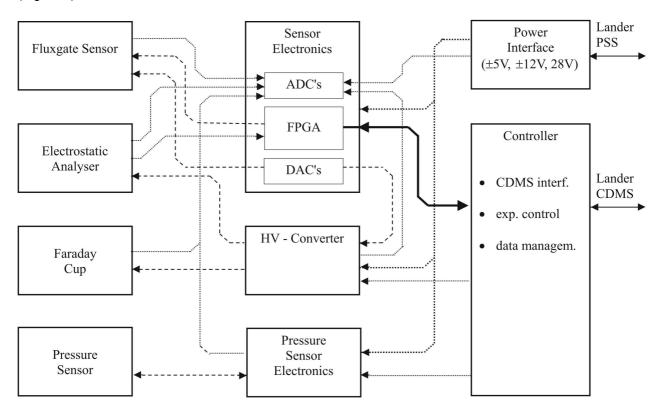


Figure 5 ROMAP electronics

Typical analogue parts of fluxgate magnetometers like filters or phase-sensitive integrators are substituted by fast digitalization of the sensor AC-signal and the following data processing in FPGA's (which overtakes the functions of the former analogue parts) [Auster et al. 1995]. In this way mass is saved without any loss of accuracy. The resolution is still restricted by sensor noise (less than 5pT/ √Hz at 1Hz) [Fornacon et al. 1999], not by electronics. Compensation fields for the magnetometer and high voltage steps for electrostatic analyser and Faraday cup are controlled via DA-converters (dashed lines). The near sensor electronics is developed by Magson GmbH Berlin The high voltage generator (developed by the KFKI) is in a separate shielded box on the front panel of the common electronics box..

The controller is located on the second ROMAP board. It controls MAG and SPM, stores their data output and implements the interface to the Lander Command and Data Management System (CDMS). It triggers the measurement cycle of the magnetometer, implements the digital magnetometer algorithm, controls the magnetometer feedback and generates data frames. For the SPM sensors the controller has implemented the counting logic for electrons and ions, samples Faraday cup data, generates SPM data frames, controls the high voltage parameters (energy, elevation), controls the channeltron HV-supply and computes the plasma parameters. In the parameter mode only the sums of the rows and columns of the sampled ion and ion-current arrays are transmitted. The controller is based on a RTX2010. Address decoder, reset logic, clock generators, control signals generator, watchdog logic and CDMS interface are integrated within a FPGA. Hard- and software are developed by the IWF Graz.

The instrument parameters and the required recourses are given in the following tables:



RO-ROL-ROMAP-EAICD Document No. Issue/Rev. No.

001 / 003 17-March-09

Page 12

Date

Instrument parameters:

type of sensor	parameter		value	
Fluxgate	dynamic range		±2.000nT	
Magnetometer	resolution		10pT	
	sensor noise		<5pT/√Hz	
	frequency range		032Hz	
	offset drift		<0.1nT/℃	
Electrostatic,	channels	ions	2 CEM	
Hemispherical		electrons	1 CEM	
Analyzer	energy range	ions	40 8000eV	
		electrons	0,35 4200eV	
	field of view	ions	100°x 100°	
		electrons	10°x 60°	
	energy steps		32 or 64, log. scaled	
	max. count rate		10 ⁶ counts/s	
	exposition time		40 1.000ms	
Faraday cup	ion integral energy		up to 2000 eV	
	resolution (current	mode)	±1.5 10 ⁻¹² - ±5.10 ⁻¹⁰ A	
	field of view		140 ⁰ x 140 ⁰	
	energy steps		16 steps	
	entrance area		6 cm ²	
Penning Sensor	range		10 ⁻⁸ – 10 ⁻³ mbar	
electric Field		10 ⁶ V/m		
	magnetic field		700 Gauss	
Pirani Sensor	· · · · · · · · · · · · · · · · · · ·		10 ⁻³ – 10 mbar	
	bridge resistors		1kOhm	

ROMAP Resources

recourses	experiment part	requirements	Σ
mass	MAG sensor	40g	
	SPM sensor	120g	
	Pressure sensor	110g	
	boom + hinge + cable	80g	
	launch lock	40g	
	pressure harness	50g	
	electronics in CEB	360g	
	(interface, analogue,		
	controller, HV-box, connectors,		
	frontplate)		
	Pressure E-Box	130g	930g
power	sensor electronics	350550mW	
	controller	180mW	
	penning electronics	100mW	
	pirani electronics	50mW	
	HV-part	200mW	<900mW
telemetry rate	surface mode		
	MAG	70 bits/s	
	SPM	30 bits/s	80 bits/s
	slow mode		
	MAG	70 bits/s	68 bits/s
	fast mode		
	MAG	4400 bits/s	4369 bits/s



Document No. Issue/Rev. No.

RO-ROL-ROMAP-EAICD

Issue/Rev. No. 001 / 003 Date 17-March-09

Page 13

2.3 Data Handling Process

SONC is responsible for data preparation and TU-BS is responsible for the distribution to Col's. The relevant contact information is provided in section 1.7.

The SONC is responsible for PDS ROMAP data sets generation and delivery to the PSA.

The ROMAP telemetry data are provided by the ESA DDS (Data Distribution Server). Following the operations plan the SONC pulls out archived packets (Science and HK) by direct request to the DDS via FTP and stores them into SONC database.

SONC also handles Auxiliary data (Attitude and Orbit files) pushed by the ESA DDS (data distribution system) server.

As soon as they are received, the Science and HK data raw packets are passed through data processing software. The SONC data processing system takes as input raw telemetry data (packets) and raw attitude and orbit files. The SPM raw data are decommutated into ions energy and angle distributions (currents and counts), Faraday cup current and electron energy distribution (counts) and preliminary calibrated. The magnetic field vectors in instrument frame are extracted, time stamped in UTC, converted to physical units (nT) and stored in the SONC database. These data are furthermore draft calibrated (offset, sensitivity and alignment calculation) and rotated into different coordinate systems (EMEJ2000, ECLIPJ2000, SM, GSM, GSE, MSO). The calibration can be performed with different sets of calibration data (alignment and sensitivity matrices and offset vectors) that are stored in the SONC data base. This allows the use of different calibrations for different time intervals. The calibrated data are not stored in the SONC database but produced on the fly from the raw data and a selected calibration set.

Consequently, the following data are immediately available through W3-SONC server (http://sonc-rosetta.cnes.fr) and the authorized users can get them for a selected time interval:

- Science (SC) and Housekeeping (HK) raw packets as binary files
- Preliminary calibrated magnetometer data (SONC level 1) in selectable coordinate systems as ASCII files
- Preliminary calibrated plasma monitor data (SONC level 1)
- Calibrated HK data as ASCII files

Moreover, the W3-SONC provides interactive plots of ROMAP science and housekeeping data.

After the proprietary period, the SONC team provides the raw data, preliminary calibrated data to the PSA team.

ROMAP-MAG Final calibration (SONC level 1_lab) has to be done by TU-BS using RPC data. Only some selected data intervals are provided to SONC and PDS during cruise.

The delivery format is described in this document.

2.4 Overview of Data Products

2.4.1 Pre-Flight Data Products

Preflight data are not subject of archiving. MAG as well as SPM data measured on ground are not representative due to environmental conditions (Earth field, stray fields, non vacuum): All relevant calibration results are summarized in the ADP.

¹ The authorization is controlled by PI (TU-BS). At his request, SONC delivers a login/password to the authorized user.



Document No.

RO-ROL-ROMAP-EAICD

Issue/Rev. No. 001 / 003 Date 17-March-09

Page 14

2.4.2 Sub-System Tests

No sub-system test data are provided.

2.4.3 Instrument Calibrations

MAG: Only selected calibration data (interpretable with limited setup information) are archived.

SPM: Instrument calibration data are not archived.

The file ROMAP_CALIBRATION_DESC.TXT (located in the DOCUMENT directory) contains information about MAG and SPM calibration.

2.4.4 Other Files written during Calibration

No additional files are available.

2.4.5 In-Flight Data Products

The in-flight data correspond to all the on board data. They can be produced during following mission phases:

MISSION_PHASE_NAME	Abbreviation	Start Date	End Date	ROMAP d	ata (1)
		(dd/mm/yyyy)	(dd/mm/yyyy)	MAG	SPM
Commissioning (part 1)	CVP1	05/03/2004	06/06/2004	Х	
Cruise 1	CR1	07/06/2004	05/09/2004		
Commissioning (part 2)	CVP2	06/09/2004	16/10/2004	Х	
Earth Swing-by 1	EAR1	17/10/2004	04/04/2005	X	
(including PC#0)					
Cruise 2	CR2	05/04/2005	28/07/2006	X	
(including PC#1,2)					
Mars Swing-by	MARS	29/07/2006	28/05/2007	Х	
(including PC#3,4,5)					
Cruise 3	CR3	29/05/2007	12/09/2007		
Earth Swing-by 2	EAR2	13/09/2007	27/01/2008	X	
(including PC#6,7)					
Cruise 4-1	CR4A	28/01/2008	03/08/2008	Х	
(including PC#8)					1
Steins Flyby	AST1	04/08/2008	05/10/2008	Х	
Cruise 4-2	CR4B	06/10/2008	13/09/2009	Х	
(including PC#9)					
Earth Swing-by 3	EAR3	14/09/2009	13/12/2009	Х	
(including PC#10)					T
Cruise 5	CR5	14/12/2009	06/06/2010	X	
(including PC#12)					
Lutetia Flyby	AST2	07/06/2010	10/09/2010	X	
RV Manoeuver 1	RMV1	11/09/2010	13/07/2011	X (tb	c)
Cruise 6	CR6	14/07/2011	22/01/2014	X (tb	c)
RV Manoeuver 2	RVM2	23/01/2014	17/08/2014	X (tb	c)
Comet	COM	18/08/2014	31/12/2015	X (tb	c)

⁽¹⁾ The last column indicates if ROMAP data are available



Document No. RO-ROL-ROMAP-EAICD Issue/Rev. No. 001 / 003

001 / 003 17-March-09

Page 15

Table 2-1 Mission phases

Date

The data, both scientific and housekeeping, are listed in document AD 6.

Data products:

ROMAP-MAG

Edited (digital units) and draft calibrated data (in nT) are available for all mission phases. Calibrated data (in nT and cleaned from interferences) are available only for selected time intervals. The time intervals are selected when data from the Orbiter magnetometer (RPC-MAG) are available (see table Table 2-2 and §3.3.1). Only calibrated data are useful for scientific interpretation.

Edited (raw) data (in ADC units) provided by SONC

Science: UTC, OBT, BX, BY, BZ

Draft Calibrated Data (in physical units, draft aligned and very draft offset corrected), provided by SONC

Science_A (in Mag Coordinates):

Science_B (in Lander Coordinates):

UTC, OBT, POS_X, POS_Y, POS_Z, BX, BY, BZ

Final calibrated Data (in physical units, cleaned from offset and spacecraft disturbances), provided by IGeP (TU-BS)

Science_E (in Mag Coordinates):
UTC, OBT, POS_X, POS_Y, POS_Z, BX, BY, BZ
Science_F (in Lander Coordinates):
UTC, OBT, POS_X, POS_Y, POS_Z, BX, BY, BZ

Mission phase	Start time (UTC)	Stop time (UTC)	Remarks
Mars swing-by	2007-02-25T01:28:04	2007-02-25T02:28:01	
Steins fly-by	2008-09-05T18:08:17	2008-09-05T19:08:16	ROMAP-MAG is switched into fast mode (64 Hz). However these data are reduced to 1Hz because correction has been derived from RPC- ROMAP comparison.

Table 2-2 Final calibrated ROMAP-MAG data time intervals

The center of the ecliptic J2000 frame is chosen according to the mission phase. During the cruise, the center is the Sun, except for the flybys of the Earth, Mars and asteroids where the center is the Earth, or Mars or asteroids. The center for different time intervals is given in Table 2-3. Only centers different from Sun are given in the table.

Start time (UTC)	Stop time (UTC)	ECLIP J2000 center
2005/03/01 01:00:09	2005/03/07 23:29:42	Earth
2007/11/07 01:30:18	2007/11/13 22:38:18	Earth
2007/11/13 22:38:18	2007/11/20 13:19:01	Earth
2007/02/24 01:01:08	2007/02/25 13:53:32	Mars

Table 2-3 The center of the ECLIP J2000 reference system for different time intervals



Document No. RO-ROL-ROMAP-EAICD Issue/Rev. No. 001 / 003

lo. 001 / 003 17-March-09

Page 16

Date

ROMAP-SPM

Edited data (in instrument coordinates)

The ROMAP electronics generates 2 types of data frames - Raw Data Frames and Parameter Data frames. The SPM data products are separated accordingly, in RAW and SPM files. The sampling procedure is the same for both modes. Only the way of transmitting the data differs.

In the **RAW mode**, the sampled data of one measurement cycle for the ion and ion-current channels are held in arrays (energy-elevation) in the ROMAP-Controller RAM.

After sampling for one measurement cycle is finished, data is packet into a specific amount of science data frames and transmitted via the CDMS interface.

For reducing the data amount, even and odd energies of both ion and ion-current channels can be transmitted alternating in consecutive Raw Data measurement cycles (at one measurement cycle the even energies of one ion channel and the odd energies of the other ion channel are transmitted and at the next measurement cycle vice versa). This is the default setting for SPM.

But also a full transmission of all energies can be selected. In this case for one cycle all data of one ion channel is transmitted and at the next cycle all of the other.

In the **PAR mode**, for reducing the amount of data to transmit, only the sums of the rows and columns of the sampled ion and ion-current arrays are transmitted. The sampling procedure is the same as for Raw Data transmission. The sums are computed when the sampling is finished.

Further details about ROMAP modes can be found in AD 6.

SC data products

For every science cycle:

UTC, OBT, Status of SPM (from HK parameters in SC data frame), Raw Data

16 (for different angles) energy distributions (counts and current) for lon1 and lon2 sensors,

- 1 energy distributions (current) for Faraday Cup sensors,
- 1 energy distributions (counts) for Electron sensors

Parameter Data

- 1 energy distributions (counts and current) for lon1 and lon2 sensors.
- 1 angle distributions (counts and current) for lon1 and lon2 sensors,
- 1 energy distributions (current) for Faraday Cup sensors,
- 1 energy distributions (counts) for Electron sensors

Calibrated data: the same as for SC data, but in physical units: energy - in keV, angle - deg, count - in sm2, current - in nA - all in accordance with calibration data.

Moreover for the calibrated data the orientation of sensors in ECLIPJ2000 coordinates is added for each distribution.

Derived data generated by SPM science group.

HK data products

Edited data (ADC counts)

16 housekeeping parameters: UTC, OBT, HK1, HK2, ..., HK16

Calibrated data (in physical units)



Document No. Issue/Rev. No.

Date

RO-ROL-ROMAP-EAICD 001 / 003

17-March-09 Page

Same parameters as for edited data but in physical units: UTC, OBT, HK1, HK2, ..., HK16

2.4.6 Documentation

The documentation directory contains the following documents:

- ROMAP Electronics FM2 ADP, RO-LRO-DP-300002-UA, Issue 1, Revision 0, 16/05/2001
- EAICD (this document)
- ROMAP CALIBRATION DESC.TXT
- TIMELINE_ph.TXT, timeline Ascii file for phase ph
- TIMELINE_ph_DESC.TXT, description of the timeline file for phase ph
- TIMELINE_ph_obty.PNG, timeline Image file for phase ph and observation type obty

2.4.7 Derived and other Data Products

MAG: The final calibrated data are considered as CODMAC level 5 (derived product) since the correction procedure can not be described sufficiently and is not reproducible. It depends on detailed situation on board (temperatures, variable currents ...) and on availability of RPC data (for the detection of changing supply currents).

SPM: TBD

2.4.8 Ancillary Data Usage

The following orbit and attitude files from ESOC are used for the generation of ROMAP data products:

ATNR (Rosetta orbiter attitude, EMEJ2000)

ORER, ORFR (Rosetta orbit, Earth Centric Earth swing by 1 and 2, EMEJ2000)

ORHR (Rosetta orbit, Heliocentric, EMEJ2000)

ORMR (Rosetta orbit, Mars Centric, EMEJ2000)

Archive Format and Content

3.1 **Format and Conventions**

Data processing level number used in ROMAP naming scheme conforms to CODMAC norm:

- 2: Edited Data Corrected for telemetry errors and split or decommutated into a data set for a given instrument. Sometimes called Experimental Data Record. Data are also tagged with time and location of acquisition. Corresponds to NASA Level 0 data.
- 3: Calibrated Data Edited data that are still in units produced by instrument, but that have been corrected so that values are expressed in or are proportional to some physical unit such as radiance. No resampling, so edited data can be reconstructed. NASA Level 1A.
- 5: Derived Data Derived results, as maps, reports, graphics, etc. NASA Levels 2 through 5.

Document No. Issue/Rev. No.

RO-ROL-ROMAP-EAICD 001 / 003

Date 17-March-09

Page 18

3.1.1 Deliveries and Archive Volume Format

A data set is delivered for each **simple mission phase**. Each data set contains **only one level data processing**. The ROMAP MAG and SPM data are archived in a separate data sets.

The list of simple mission phases is given in Table 2-1.

A data set is level-stamped as below:

- Level 2 when it contains :
- Uncalibrated SC or HK data (CODMAC level 2)
- Level 3 when it contains:
- Calibrated SC or HK data (CODMAC level 3)
- Level 5 when it contains derived data (CODMAC level 5)

In addition a data set contains:

Documents (see chapter 3.4.3.9)

A new version of a data set is provided when:

- calibration information refining
- new data processing
- higher levels production.

3.1.2 Data Set ID Formation

DATA_SET_ID = <INSTRUMENT_HOST_ID>-<target id>-<INSTRUMENT_ID>-<data processing level number>-<mission phase abbreviation>-<description>-<version>

DATA_SET_NAME = <INSTRUMENT_HOST_NAME> <target name> <INSTRUMENT_ID> <data processing level number> <mission phase abbreviation> <description> <version>

Note: The description field is used to distinguish ROMAP-MAG and ROMAP-SPM datasets.

See appendix F (16.1.1, 16.1.2) of Archive Plan Issue 2/2.

Examples of DATA_SET_ID and DATA_SET_NAME for ROMAP-MAG data obtained in-flight during CVP :

DATA_SET_NAME = "ROSETTA-LANDER CAL ROMAP 3 CVP MAG V1.0" DATA_SET_ID = "RL-CAL-ROMAP-3-CVP-MAG-V1.0"

3.1.3 Data Directory Naming Convention

See § 3.4.3.

3.1.4 Filenaming Convention

The following file **naming scheme** is used:



Document No. RO-ROL-ROMAP-EAICD

Issue/Rev. No. 001 / 003 Date 17-March-09

Page 19

{exp}_{datatype}_{begin of observation}_{length of observation}_{modeSPM}.{ext}

- exp (3 character) = RHK (HK), MAG or SPM (SC)
- datatype (3 character) = XYZ
 - o X = G for Ground, **F** for Flight
 - Y = S for Science Data, H for Housekeeping Data,
 - o Z = Data processing level :

MAG:

2 for edited data (HK, SC)

3 for calibrated data (HK)

A for preliminary calibrated SC data, in physical units, draft aligned and very draft offset corrected, in MAG coordinates

B for preliminary calibrated SC data, in physical units, draft aligned and very draft offset corrected, in Lander coordinates

C for preliminary calibrated SC data, in physical units, draft aligned and very draft offset corrected, in S/C coordinates

D for preliminary calibrated SC data, in physical units, draft aligned and very draft offset corrected, in ECLIPJ2000 coordinates

E for final calibrated SC data, in physical units, cleaned from offset and spacecraft disturbances, in MAG coordinates

F for final calibrated SC data, in physical units, cleaned from offset and spacecraft disturbances, in Lander coordinates

G for final calibrated SC data, in physical units, cleaned from offset and spacecraft disturbances, in S/C coordinates

H for final calibrated SC data, in physical units, cleaned from offset and spacecraft disturbances, in ECLIPJ2000 coordinates SPM:

- 2 for edited data (HK, SC), in MAG coordinates
- 3 for calibrated data (HK, SC), in Lander coordinates
- 5 for derived data (SC), in Lander coordinates
- begin of observation (12 characters) = time of test or working session in UTC yymmddhhmmss:
 - o yy = year
 - \circ mm = month
 - \circ dd = day
 - \circ hh = hour
 - o mm = minute
 - ss = second
- length of observation (5 characters) = duration of test or working session expressed in minutes. A file do not contain more than 10 day of data

Two working sessions are separated by a gap greater than 100 seconds for MAG (SC), greater than 200 seconds for SPM (SC). A gap of 500 secondes is used for HK data.

- modeSPM = data type for SPM label file .LBL (only). Not encountered for MAG file or other extension of files. Possible values:
 - o RAW
 - o PAR
- **ext** = extension of file. For ROMAP possible extensions are:
 - o ROL for Raw Data containing HK and SC data mixed together (CODMAC level 1)
 - o TAB for SC or HK Data (CODMAC level 2, 3 and 5)
 - LBL for label file associated to file .TAB



Document No. RO-ROL-ROMAP-EAICD Issue/Rev. No. 001 / 003

001 / 003 17-March-09

Page 20

Examples:

MAG FSA 040603123400 01542.TAB

Data included in this file are ROMAP-MAG Science data recorded on flight on 03 June 2004 beginning at 12:34:00 (UTC) for a duration of 1542 minutes. They are preliminary calibrated, in MAG coordinates.

Date

SPM FS2 050103123400 00220.TAB

Data included in this file are ROMAP-SPM Science data recorded on flight on 03 Jan 2005 beginning at 12:34:00 (UTC) for a duration of 220 minutes. These are edited data.

RHK FH3 040903121000 00800.TAB

Data included in this file are calibrated HK flight data recorded on 09 Sep 2004 beginning at 12:10:00 (UTC) for a duration of 800 minutes.

3.2 Standards Used in Data Product Generation

3.2.1 PDS Standards

The archive structure given in this document complies with PDS standard version 3.6.

3.2.2 Time Standards

3.2.2.1 Generalities

This paragraph gives a summary of the different existing formats in the Rosetta Ground segment, from their generation by the instruments to their availability at SONC:

- The Lander CDMS requires the scientific instruments to transmit the data by bursts of 8 or 64 bytes (4 or 32 16-bit words)
- When sufficient data are received, the CDMS builds packets containing 256 bytes of instrument data. The CDMS adds 18 bytes header (unit PID, sequence count, OOBT: Orbiter OBT, data type) and a 2 bytes checksum (DECW) and creates packets with a fixed length of 276 bytes². For transmission between Lander and Orbiter, a 4 bytes synchro header and a 2 bytes trailing checksum (PECW) are added, increasing the packet size to 282 bytes. The extra bytes are removed by the ESS.

To comply with ESA requirements, the time registered in the CDMS packets is the **OOBT**. It is reconstituted from the LOBT, as shown in Figure 6:

² The Lander CDMS header and the headers of the telemetry source packets from the Orbiter instruments are quite similar. There is a difference in the data field header. The byte containing PUS version, checksum flag and spare fields is set to zero in the CDMS header. Besides the last byte of the OOBT is set to zero in the CDMS header. The CDMS header has an additional word (2 bytes) after the data field header named "FORMAT ID". This word is mainly used for HK data and it contains the HK scanning period and the SID (structure identification).



Document No. RO-ROL-ROMAP-EAICD

Issue/Rev. No. 001 / 003 Date 17-March-09

Page 2

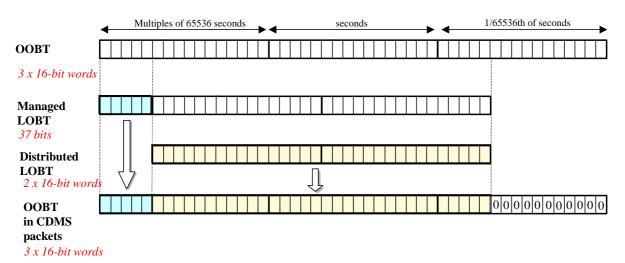


Figure 6 Reconstruction of on board time in CDMS packets

- The ESS groups together several packets and passes them to the Orbiter OBDH, which transmits them
 according to the Space/Ground interface. This part is transparent for the Lander ground segment.
- The data are delivered by the Rosetta Data Distribution System (DDS) to the SONC in SFDU format. A SFDU file is basically a collection of 276-byte packets interspersed with auxiliary information records. An 18 bytes SFDU header is added to the CDMS 276-byte packets. This header contains information added at the ground station (time correlated OBT, ground station id, virtual channel id, service channel, type of data, time quality)
- SONC processes the SFDU files to retrieve the 276-byte packets. This format is available in the SONC database.



Document No. Issue/Rev. No.

Date

001 / 003 17-March-09

RO-ROL-ROMAP-EAICD

Page 22

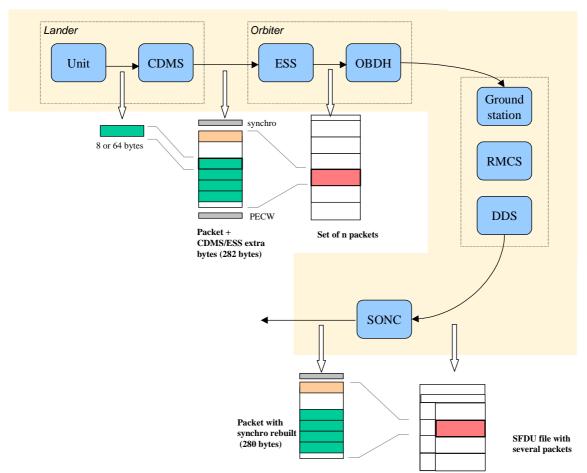


Figure 7 On board data flow

• Afterwards, SONC processes science raw packets in order to recompose the science measurement (e.g. an image, a spectrum, ...).

Figure 7 gives an overview of this data flow.

Only the following principles are applied:

- the packet wrapping is removed, and science frames that had to be split into several raw data packets are rebuilt. Basic error detection controls are applied, to recover from possible problems in the transmission chain.
- the Lander On-Board time (LOBT) (synchronised with OOBT) extracted from the packet, and corresponding UTC time coming from the SFDU header, are added.
- UTC time is calculated from the On-Board time taking into account the On-Board clock drift as following: UTC (seconds since 01/01/1970) = LOBT(seconds) * Gradient + Offset (these coefficients are extracted from TCP packets delivered by DDS).

LOBT is either the LOBT extracted from CDMS header or the Experiment internal clock when it exists (CIVA, COSAC, PTOLEMY, ROMAP, ROLIS, SESAME). In the last case, it must be taken into account that the Internal clock (32 bits) resets all 4 years, 4 months, 3 days (first reset: 03/04/2007 10:42:07).

UTC time-stamped Science and HK data are available in the SONC database and used to generate PDS format.



Document No. Issue/Rev. No.

Date

RO-ROL-ROMAP-EAICD

Rev. No. 001 / 003 17-March-09

Page 23

3.2.2.2 ROMAP Time standards

The time standards used in the ROMAP data products are:

- the ROMAP on-board time,
- the Lander on-board time,
- the DDS header time correlated,
- the UTC.

3.2.2.2.1 The ROMAP On-Board Time

ROMAP puts a time stamp of the first vector in a science data frame (MAG) or of the beginning of a data collection cycle (SPM) into the frame header. The timing information for subsequent data in the frame can be computed with the time stamp as reference. Because the interval of the received OBT is too low, the ROMAP-Controller integrates a 16bit counter with 1/32s resolution that is reset when a new OBT is received. For getting accurate time stamps, the value of the internal counter is read and added to the last received OBT. Then the time is stored to the data frame.

3.2.2.2.2 The Lander On-Board Time (LOBT)

The instruments on board the spacecraft (Orbiter) generate telemetry source packets with an OOBT (orbiter on board time) time stamp in the header.

The OOBT written into the packet header specifies the time, when CDMS can complete a packet.

In terms of HK packets this is the time of the last HK word. Using the HK scanning rate, which is given in word #9 of the packet, one can calculate the OBT of every individual word in this packet. Note that this is only valid if packets with SID (word #9) 1 or 2 are generated. Packets with SID 4 and 5 are "snapshots", which means you can apply the packet OOBT for every word in this packet. SID 3 packets have to be analysed case by case.

In terms of SC packets this is the reception of the last 32 word block by CDMS, which also completes the SC packet. How often 32 word blocks are created (and sent) by the unit, and corresponding to this the delta time between each block, might be different for each unit. So, re-calculation of OOBT for SC words depends on this unit feature.

The Orbiter On-Board Time (OOBT) is a linear binary counter having a resolution of 1/65536 sec stored in 3 16-bit words.

The <u>Lander On-Board Time</u> (LOBT) is a linear binary counter having a resolution of 1/32 sec, kept in 37 bits. Only the 32 least significant bits are distributed to the instruments, in 2 16-bit words. The 5 most significant bits are supposed constant during most of the mission, they are available through a specific service.

The LOBT is derived from the Orbiter On-Board Time (OOBT): the 11 least significant bits of the OOBT are discarded to obtain the LOBT, hence the reduced resolution. A re-synchronization between OOBT and LOBT is performed regularly (see AD 9).

The Lander is synchronized prior to Separation and during every RF link after landing. So, during descent and the First Science Sequence this should not be a problem, since LOBT is kept synchronized as long as the Lander is powered.

Technical details about sychronisation of Lander On-board Time can be found in § 2.3.2.6 of AD 9.

For a description of time handling in the Rosetta project see AD 11.

For a description of Lander on board time handling see AD 9:

§ 2.3.2.6 Synchronisation and Adjustment of Lander On-board Time

§ 2.3.2.6.1 Absolute vs. relative time references

§ 2.3.2.6.2 On-board Time Failure Modes and Recovery Procedures



Document No. Issue/Rev. No.

Date

RO-ROL-ROMAP-EAICD 001 / 003

17-March-09

Page 24

and AD 10 § 6. About Lander On-board Time.

3.2.2.2.3 The DDS header time correlated

The OOBT is converted to UTC (Coordinated Universal Time) by means of time correlation and included in the additional DDS packet header when the packets are distributed via the DDS server.

The <u>DDS header time correlated</u> (SCET field in the DDS header) is the UTC of the start of measurement derived from the OOBT by time correlation.

Its format is the Sun Modified Julian Time (MJT) i.e. two 32 bit integers. The first (MSB) contains the number of seconds since 00:00:00 on 1st January 1970 and the second (LSB) integer the number of microseconds from seconds in the first field.

Time correlation is described in AD 12 § 18.1.2.1.

3.2.2.2.4 The UTC (Coordinated Universal Time)

The <u>UTC</u> used as time stamp for SC and HK ROMAP data products (from level 2 to level 3) is calculated from the experiment on-board time taking into account the drift and reset clock.

3.2.3 Reference Systems

The reference systems used for ROMAP data products are as follows:

The GSE, GSM, and SM systems are Earth-centered coordinate systems, they are used to study the space ionized environment of the Earth and its interaction with the interplanetary medium (solar wind and its embedded interplanetary magnetic field).

The geocentric solar ecliptic system, GSE, has its X-axis and Y-axis in the ecliptic plane. The X-axis points from the Earth towards the Sun and the Y-axis points towards dusk. The Z-axis is therefore parallel to the ecliptic north pole. Relative to an inertial system this system has a yearly rotation (one Earth's year).

The geocentric solar magnetospheric system, GSM, has its X-axis in common with the GSE, while now the Y-axis is defined to be perpendicular to the Earth's magnetic dipole. In this way, the X-Z plane turns out to contain the dipole axis. It is worth noting that the GSM is then deduced from the GSE by a rotation about the X-axis.

In the solar magnetic coordinates SM the Z-axis is parallel to the north magnetic pole and the Y-axis is perpendicular to the Earth-Sun line towards dusk. The difference between this system and the GSM system is a rotation about the Y-axis. The amount of rotation is the dipole tilt angle.

The MSO is a Mars-centered coordinate system, it is the one actually used to study the space environment of Mars and its interaction with the solar wind. The X-axis and Y-axis of the Mars solar orbital system, MSO, are in the Mars solar orbital plane. This plane is inclined at 1.9 degree above the ecliptic plane. The X-axis points to the Sun, the Z-axis is the cross-product of the X-axis and Y-axis, and points to the North Mars solar orbital plane. The Y-axis is thus in the Mars solar orbital plane and points towards dusk (opposing planetary motion). Relative to an inertial system this system has a yearly rotation (two Earth's years).

At comet and asteroids, body-centered coordinate systems is also used. They are similar to the GSE (for the Earth) and MSO (for Mars) systems. The X-axis and Y-axis are in the respective body solar orbital planes. The X-axis points towards the Sun.

For cruise phases the ECLIPJ2000 is used. (Ecliptic coordinates based upon the J2000 frame, i.e. the Earth mean equator and dynamical equinox of J2000). The X-axis is aligned with the cross product of the



Document No. RO-ROL-ROMAP-EAICD

Issue/Rev. No. 001 / 003 Date 17-March-09

Page 25

north-pointing vectors normal to the Earth's mean equator and mean orbital plane of J2000 epoch. The Z-axis is aligned with the second of these normal vectors. The Y axis is the cross product of the Z and X axes.

Finally, Instrument coordinates, Rosetta Orbiter coordinates and Rosetta Lander coordinates are also used as reference systems. See 2.1 and INSTHOST.CAT file for more details.

3.3 Data Validation

The ROMAP data products are delivered to PSA by SONC. All the levels SC and HK data produced by SONC are validated by ROMAP PIs. These data are also distributed via the W3-SONC server and used by all the experiment team.

3.3.1 MAG quality parameter

Level 4:

Magnetometer quality parameter are given for draft calibrated (CODMAC level 3) and final calibrated data (CODMAC level 5). Five levels are defined as follow.

Level 0: absolute error less than 1nT
Level 1: absolute error less than 5nT
Level 2: absolute error less than 10nT
Level 3: absolute error less than 100nT

absolute error exceed 100nT

Draft calibrated data are processed from edited data by linear transformation using a default calibration matrix and an preliminary offset (averaged value). As long the Lander is not released the data are disturbed by an offset drift due to changing balcony temperatures (temperature coefficient of compensation magnet) and the magnetic field caused by the supply current of the Lander (GND loop due to electrical contact between orbiter and lander structure). Especially the dependency on supply current can be in the order of several hundred nT (1mA corresponds to about 1nT) and leads sometimes to saturation of the magnetic field measurement. Therefore for most of the intervals in which the lander is active (AFT's) are draft calibrated data are level 4 data. Some quite intervals can be archived as level 3 data.

Final calibrated data are processed by draft calibrated data by applying a manually generated correction function. Drifts are related to TCU temperature measurements, signatures of changing supply currents are detected by comparison of RPC-MAG and Romap data. This part of the procedure can not be automated. It is done for selected intervals and only the calibrated data and not procedure and correction function are subject of archiving. Expected levels are 0-2.

3.3.2 SPM quality parameter

Three data quality levels are defined for SPM. We keep however four levels (with level 2 not used) in order to have the same scheme for quality definition as for MAG data, i.e. quality ID goes from level 0 – best quality to level 4 - worst quality.

- Level 0: data quality is perfect, that means counts doesn't depends on high voltage level
- Level 1: data are scientifically of interest, but calibration could be wrong due to too low high voltage level (degradation of channeltrons might be the reason)
- Level 2: not used for SPM



Document No. RO-ROL-ROMAP-EAICD

Issue/Rev. No. 001 / 003 Date 17-March-09

Page 26

• Level 3: data are scientifically wrong e.g. because sensor is directed to orbiter (all times during cruise) but technologically usable

Level 4: data are scientifically and technologically wrong

3.4 Content

3.4.1 Volume Set

One volume corresponds to one data set. The possible values of VOLUME keywords can be found in **Erreur! Source du renvoi introuvable.**. The volume keyword values for the Mars mission phase are given in the following example.

VOLUME_NAME = "ROMAP MAG RAW DATA FOR THE MARS SWING-BY" VOLUME_SERIES_NAME = "ROSETTA SCIENCE ARCHIVE" VOLUME_SET_ID = "DE_TUBS_IGEP_RLMAG_10XX" VOLUME_SET_NAME = "ROSETTA ROMAP MAG DATA" = "RLMAG2_1023" VOLUME_ID VOLUME_VERSION_ID = "VERSION 1" VOLUME_FORMAT = "ISO-9660" = "ONLINE" MEDIUM_TYPE VOLUMES = 35 PUBLICATION_DATE = 2009-06-29 DESCRIPTION = " This volume contains data and supporting documentation from the Rosetta Mars swing by mission phase "

3.4.2 Data Set

The ROMAP data are archived in as many Data Sets as simple mission phase and level data processing. The MAG and SPM data are archived in a separate data sets

Name element	Data Set ID	Data Set Name
INSTRUMENT_HOST_ID / INSTRUMENT_HOST_NAME	RL (Rosetta Lander)	ROSETTA-LANDER
Target id / target name	See AD 4	AD 4
INSTRUMENT_NAME	ROSETTA LANDER MAGNETOME	TER AND PLASMA MONITOR
INSTRUMENT_ID	ROMAP	
Data processing level number	* Level 2 contains level 2 SC and HK * Level 3 contains preliminary level 3 SC and level 3 HK * Level 5 contains derived data Remark: Level 2 and preliminary level 3 data are delivered directly after the end of the proprietary period. Level 5 data are delivered when ready.	
mission phase abbreviation	See Table 2-1	
description	N/A	N/A.
version	The first version of a data set is V1.0)

Document No. Issue/Rev. No.

Date

RO-ROL-ROMAP-EAICD

Rev. No. 001 / 003 17-March-09

Page 2

The archive contains 5 types of data sets.

- two for Level 2 data (edited data) :

DATA_SET_ID = "RL>-<target name>-ROMAP-2>-<mission phase abbreviation>-<MAG>-Vx.x" DATA_SET_ID = "RL>-<target name>-ROMAP-2>-<mission phase abbreviation>-<SPM>-Vx.x"

- two for Level 3 data (preliminary and final calibrated data) :

DATA_SET_ID = "RL>-<target name>-ROMAP-3>-<mission phase abbreviation>-<MAG>-Vx.x" DATA_SET_ID = "RL>-<target name>-ROMAP-3>-<mission phase abbreviation>-<SPM>-Vx.x"

- one for Level 5 data (derived data) :

DATA_SET_ID = "RL>-<target name>-ROMAP-5>-<mission phase abbreviation>-<SPM>-Vx.x"

3.4.3 Directories

The organisation (directories) of each dataset type is shown below.

Level 2 datasets:

Level 3 datasets :

Level 5 datasets:



Document No. Issue/Rev. No.

RO-ROL-ROMAP-EAICD

Issue/Rev. No. 001 / 003 Date 17-March-09

Page 28

-VOLDESC.CAT

Remark: The name of Root Directory is the DATA_SET_ID.

3.4.3.1 Root Directory

The root directory contains the following files

File Name	Contents
AAREADME.TXT	Volume content and format information
VOLDESC.CAT	A description of the contents of this volume in
	PDS format readable by both humans and
	computers

The name of the root directory is the data set ID.

3.4.3.2 Calibration Directory

Calibration information can be found in the file ROMAP_CALIBRATION_DESC.TXT located in the DOCUMENT directory.

3.4.3.3 Catalog Directory

The catalog directory provides a top level understanding of the mission, spacecraft, instruments and data sets. The catalog directory contains the following files:

File Name	Contents
CATINFO.TXT	A description of the contents of the catalog directory
DATASET.CAT	Data set information
INST.CAT	Instrument information
INSTHOST.CAT	Instrument host (spacecraft) information
MISSION.CAT	Mission information
PERSON.CAT	PDS personnel catalog information about the instrument team responsible for generating the data products. There is one file for each instrument team providing data to this data set.
REF.CAT	Full citations for references mentioned in any and all of the catalog files, or in any associated label files
SOFTWARE.CAT	Information about the software included in the SOFTWARE directory

3.4.3.4 Index Directory



Document No. RO-ROL-ROMAP-EAICD

Issue/Rev. No. 001 / 003 Date 17-March-09

Page 29

The index directory contains the indices for all data products on the data set. The following files are included in the index directory :

File Name	Contents
INDEX.LBL	PDS label for the volume index file, INDEX.TAB
INDEX.TAB	Volume index in tabular format
INDXINFO.TXT	A description of the contents of the Index Directory

3.4.3.5 Geometry Directory

TBD

3.4.3.6 Software Directory

There is no software directory.

3.4.3.7 Gazetter Directory

There is no Gazetter directory.

3.4.3.8 Label Directory

The label directory contains include files (.FMT files with label definitions) referenced by data files on the data set. The following files are included in the index directory:

File Name	Contents
LABINFO.TXT	A description of the contents of this directory (.FMT files)
ROMAP_RAWHK.FMT	Edited (raw) HK data
ROMAP_CALHK.FMT	Calibrated HK data
ROMAP_MAG_RAWSC.FMT	Edited (raw) Science data
ROMAP_MAG_CALSCA.FMT	Draft Calibrated Data, Instrument coordinates
ROMAP_MAG_CALSCB.FMT	Draft Calibrated Data, Lander coordinates
ROMAP_MAG_CALSCC.FMT	Draft Calibrated Data, Orbiter coordinates
ROMAP_MAG_CALSCD.FMT	Draft Calibrated Data, ECLIP J2000 coordinates
ROMAP_MAG_CALSCE.FMT	Final Calibrated Data, Instrument coordinates
ROMAP_MAG_CALSCF.FMT	Final Calibrated Data, Lander coordinates
ROMAP_MAG_CALSCG.FMT	Final Calibrated Data, Orbiter coordinates
ROMAP_MAG_CALSCH.FMT	Final Calibrated Data, ECLIP J2000 coordinates
ROMAP_SPM_RAW_ION_CN.FMT	raw mode
	Ion spectrum definition (counts-energy-angle
	distribution, channels 1 or 2); Level 2
ROMAP_SPM_RAW_ION_CR.FMT	raw mode
	Ion spectrum definition (current-energy- angle),
	(channels 1 or 2); Level 2
ROMAP_SPM_PAR_ION_CNE.FMT	parameter mode
	Ion spectrum definition (counts-energy distribution),
	(channels 1 or 2); Level 2
ROMAP_SPM_PAR_ION_CRE.FMT	parameter mode
	Ion spectrum definition (current-energy distribution),
	(channels 1 or 2); Level 2



Document No. RO-ROL-ROMAP-EAICD

Issue/Rev. No. 001 / 003 Date 17-March-09

Page 30

ROMAP_SPM_PAR_ION_CNA.FMT	parameter mode
	Ion spectrum definition (counts-angle distribution),
	(channels 1 or 2); Level 2
ROMAP_SPM_PAR_ION_CRA.FMT	parameter mode
	lon spectrum definition (current-angle), (channels 1 or 2); Level 2
ROMAP_SPM_FC.FMT	Faraday cup current-energy distribution; Level 2
ROMAP_SPM_ELEC.FMT	Electron spectrum (count-energy distribution)
	Level 2
ROMAP_SPM_RAWC_ION_CN.FMT	raw mode
	Ion spectrum definition (counts-energy-angle
	distribution), (channels 1 or 2); Level 3
ROMAP_SPM_RAWC_ION_CR.FMT	raw mode
	Ion spectrum definition (current-energy-angle),
	(channels 1 or 2); Level 3
ROMAP_SPM_PARC_ICNT_CNE.FMT	parameter mode
	Ion spectrum definition (counts-energy distribution),
	(channels 1 or 2); Level 3
ROMAP_SPM_PARC_ION_CRE.FMT	parameter mode
	Ion spectrum definition (current-energy distribution),
	(channels 1 or 2); Level 3angles)
ROMAP_SPM_PARC_ION_CNA.FMT	parameter mode
	Ion spectrum definition (counts-angle distribution),
	(channels 1 or 2); Level 3
ROMAP_SPM_PARC_ION_CRA.FMT	parameter mode
	Ion spectrum definition (current-angle), (channels 1 or 2)
	; Level 3
ROMAP_SPM_FCC.FMT	Faraday cup current-energy distribution; Level 3
ROMAP_SPM_ELECC.FMT	Electron spectrum (count-energy distribution)
	Level 3

3.4.3.9 Document Directory

This directory contains documentation to help the user to understand and use the archive data. The following files are contained in the document directory:

File Name	Contents
DOCINFO.TXT	A description of the contents of this directory
RO-LRO-DP-300002-UA.PDF	ROMAP FM2 ADP
RO-LRO-DP-300002-UA.LBL	PDS label for file RO-LRO-DP-300002-UA
EAICD_ROMAP.PDF	This document
EAICD_ROMAP.LBL	PDS label for file EAICD_ROMAP.PDF
ROMAP_CALIBRATION_DESC.TXT	Description of the calibration of MAG and SPM
ROMAP_CALIBRATION_DESC.LBL	PDS label for ROMAP_CALIBRATION_DESC.TXT
TIMELINE_ph.TXT	Timeline Ascii file with the PDS label attached for phase ph
TIMELINE_ph_DESC.TXT	Description of the timeline file for phase <i>ph</i>
TIMELINE_ph_obty.PNG	Timeline Image file for phase <i>ph</i> and observation type <i>obty</i>
TIMELINE_ph_obty.LBL	PDS label for image TIMELINE_ph_obty.PNG



Document No. RO-ROL-ROMAP-EAICD

Issue/Rev. No. 001 / 003 Date 17-March-09

Page 31

The structure and naming scheme of the data directory is described in chapter 3.4.3.

4 Detailed Interface Specifications

4.1 Structure and Organization Overview

The ROMAP MAG and SPM data are archived in a separate data sets on the basis mission phase relative to the production of the data. The ROMAP MAG DATA directory contains subdirectories with preliminary and final calibrated data.

4.2 Data Sets, Definition and Content

The following table gives the definition of the name and id of the ROMAP data sets:

Data Set ID	Data Set Name
RL-CAL-ROMAP-2-GRND-MAG-V1.0	ROSETTA-LANDER CAL ROMAP 2 GRND MAG V1.0
RL-CAL-ROMAP-2-CVP-MAG-V1.0	ROSETTA-LANDER CAL ROMAP 2 CVP MAG V1.0
RL-CAL-ROMAP-2-CVP-MAG-V1.0	ROSETTA-LANDER CAL ROMAP 2 CVP MAG V1.0 ROSETTA-LANDER CAL ROMAP 2 CR2 MAG V1.0
RL-CAL-ROMAP-2-CR4A-MAG-V1.0	ROSETTA LANDER CAL ROMAP 2 CR4A MAG V1.0
RL-CAL-ROMAP-2-CR4B-MAG-V1.0	ROSETTA-LANDER CAL ROMAP 2 CR4B MAG V1.0
RL-CAL-ROMAP-2-CR5-MAG-V1.0	ROSETTA-LANDER CAL ROMAP 2 CR5 MAG V1.0
RL-CAL-ROMAP-2-CR6-MAG-V1.0	ROSETTA-LANDER CAL ROMAP 2 CR6 MAG V1.0
RL-CAL-ROMAP-2-RMV1-MAG-V1.0	ROSETTA-LANDER CAL ROMAP 2 RMV1 MAG V1.0
RL-CAL-ROMAP-2-RMV2-MAG-V1.0	ROSETTA-LANDER CAL ROMAP 2 RMV2 MAG V1.0
RL-CAL-ROMAP-3-CR2-MAG-V1.0	ROSETTA-LANDER CAL ROMAP 3 CR2 MAG V1.0
RL-CAL-ROMAP-3-CR4A-MAG-V1.0	ROSETTA-LANDER CAL ROMAP 3 CR4A MAG V1.0
RL-CAL-ROMAP-3-CR4B-MAG-V1.0	ROSETTA-LANDER CAL ROMAP 3 CR4B MAG V1.0
RL-CAL-ROMAP-3-CR5-MAG-V1.0	ROSETTA-LANDER CAL ROMAP 3 CR5 MAG V1.0
RL-CAL-ROMAP-3-CR6-MAG-V1.0	ROSETTA-LANDER CAL ROMAP 3 CR6 MAG V1.0
RL-CAL-ROMAP-3-RMV1-MAG-V1.0	ROSETTA-LANDER CAL ROMAP 3 RMV1 MAG V1.0
RL-CAL-ROMAP-3-RMV2-MAG-V1.0	ROSETTA-LANDER CAL ROMAP 3 RMV2 MAG V1.0
RL-E-ROMAP-2-EAR1-MAG-V1.0	ROSETTA-LANDER EARTH ROMAP 2 EAR1 MAG V1.0
RL-E-ROMAP-2-EAR2-MAG-V1.0	ROSETTA-LANDER EARTH ROMAP 2 EAR2 MAG V1.0
RL-E-ROMAP-2-EAR3-MAG-V1.0	ROSETTA-LANDER EARTH ROMAP 2 EAR3 MAG V1.0
RL-E-ROMAP-3-EAR1-MAG-V1.0	ROSETTA-LANDER EARTH ROMAP 3 EAR1 MAG V1.0
RL-E-ROMAP-3-EAR2-MAG-V1.0	ROSETTA-LANDER EARTH ROMAP 3 EAR2 MAG V1.0
RL-E-ROMAP-3-EAR3-MAG-V1.0	ROSETTA-LANDER EARTH ROMAP 3 EAR3 MAG V1.0
RL-M-ROMAP-2-MARS-MAG-V1.0	ROSETTA-LANDER MARS ROMAP 2 MARS MAG V1.0
RL-M-ROMAP-3-MARS-MAG-V1.0	ROSETTA-LANDER MARS ROMAP 3 MARS MAG V1.0
RL-M-ROMAP-5-MARS-MAG-V1.0	ROSETTA-LANDER MARS ROMAP 5 MARS MAG V1.0
RL-A-ROMAP-2-AST1-MAG-V1.0	ROSETTA-LANDER STEINS ROMAP 2 AST1 MAG V1.0
RL-A-ROMAP-3-AST1-MAG-V1.0	ROSETTA-LANDER STEINS ROMAP 3 AST1 MAG V1.0
RL-A-ROMAP-5-AST1-MAG-V1.0	ROSETTA-LANDER STEINS ROMAP 5 AST1 MAG V1.0
RL-A-ROMAP-2-AST2-MAG-V1.0	ROSETTA-LANDER LUTETIA ROMAP 2 AST2 MAG V1.0
RL-A-ROMAP-3-AST2-MAG-V1.0	ROSETTA-LANDER LUTETIA ROMAP 3 AST2 MAG V1.0
RL-C-ROMAP-2-COM-MAG-V1.0	ROSETTA-LANDER 67P ROMAP 2 COM MAG V1.0
RL-C-ROMAP-3-COM-MAG-V1.0	ROSETTA-LANDER 67P ROMAP 3 COM MAG V1.0
RL-C-ROMAP-5-COM-MAG-V1.0	ROSETTA-LANDER 67P ROMAP 5 COM MAG V1.0
RL-CAL-ROMAP-2-CVP-SPM-V1.0	ROSETTA-LANDER CAL ROMAP 2 CVP SPM V1.0
RL-CAL-ROMAP-2-CR2-SPM-V1.0	ROSETTA-LANDER CAL ROMAP 2 CR2 SPM V1.0
RL-CAL-ROMAP-2-CR4A-SPM-V1.0	ROSETTA-LANDER CAL ROMAP 2 CR4A SPM V1.0



Document No. RO-ROL-ROMAP-EAICD

Issue/Rev. No. 001 / 003 Date 17-March-09

Page 32

RL-CAL-ROMAP-2-CR4B-SPM-V1.0	ROSETTA-LANDER CAL ROMAP 2 CR4B SPM V1.0
RL-CAL-ROMAP-2-CR5-SPM-V1.0	ROSETTA-LANDER CAL ROMAP 2 CR5 SPM V1.0
RL-CAL-ROMAP-2-CR6-SPM-V1.0	ROSETTA-LANDER CAL ROMAP 2 CR6 SPM V1.0
RL-CAL-ROMAP-2-RMV1-SPM-V1.0	ROSETTA-LANDER CAL ROMAP 3 RMV1 SPM V1.0
RL-CAL-ROMAP-2-RMV2-SPM-V1.0	ROSETTA-LANDER CAL ROMAP 3 RMV2 SPM V1.0
RL-CAL-ROMAP-3-CR2-SPM-V1.0	ROSETTA-LANDER CAL ROMAP 3 CR2 SPM V1.0
RL-CAL-ROMAP-3-CR4A-SPM-V1.0	ROSETTA-LANDER CAL ROMAP 3 CR4A SPM V1.0
RL-CAL-ROMAP-3-CR4B-SPM-V1.0	ROSETTA-LANDER CAL ROMAP 3 CR4B SPM V1.0
RL-CAL-ROMAP-3-CR5-SPM-V1.0	ROSETTA-LANDER CAL ROMAP 3 CR5 SPM V1.0
RL-CAL-ROMAP-3-CR6-SPM-V1.0	ROSETTA-LANDER CAL ROMAP 3 CR6 SPM V1.0
RL-CAL-ROMAP-3-RMV1-SPM-V1.0	ROSETTA-LANDER CAL ROMAP 3 RMV1 SPM V1.0
RL-CAL-ROMAP-3-RMV2-SPM-V1.0	ROSETTA-LANDER CAL ROMAP 3 RMV2 SPM V1.0
RL-E-ROMAP-2-EAR1-SPM-V1.0	ROSETTA-LANDER EARTH ROMAP 2 EAR1 SPM V1.0
RL-E-ROMAP-2-EAR2-SPM-V1.0	ROSETTA-LANDER EARTH ROMAP 2 EAR2 SPM V1.0
RL-E-ROMAP-2-EAR3-SPM-V1.0	ROSETTA-LANDER EARTH ROMAP 2 EAR3 SPM V1.0
RL-E-ROMAP-3-EAR1-SPM-V1.0	ROSETTA-LANDER EARTH ROMAP 3 EAR1 SPM V1.0
RL-E-ROMAP-3-EAR2-SPM-V1.0	ROSETTA-LANDER EARTH ROMAP 3 EAR2 SPM V1.0
RL-E-ROMAP-3-EAR3-SPM-V1.0	ROSETTA-LANDER EARTH ROMAP 3 EAR3 SPM V1.0
RL-M-ROMAP-2-MARS-SPM-V1.0	ROSETTA-LANDER MARS ROMAP 2 MARS SPM V1.0
RL-M-ROMAP-3-MARS-SPM-V1.0	ROSETTA-LANDER MARS ROMAP 3 MARS SPM V1.0
RL-A-ROMAP-2-AST1-SPM-V1.0	ROSETTA-LANDER STEINS ROMAP 2 AST1 SPM V1.0
RL-A-ROMAP-3-AST1-SPM-V1.0	ROSETTA-LANDER STEINS ROMAP 3 AST1 SPM V1.0
RL-A-ROMAP-2-AST2-SPM-V1.0	ROSETTA-LANDER LUTETIA ROMAP 2 AST2 SPM V1.0
RL-A-ROMAP-3-AST2-SPM-V1.0	ROSETTA-LANDER LUTETIA ROMAP 3 AST2 SPM V1.0
RL-C-ROMAP-2-COM-SPM-V1.0	ROSETTA-LANDER 67P ROMAP 2 COM SPM V1.0
RL-C-ROMAP-3-COM-SPM-V1.0	ROSETTA-LANDER 67P ROMAP 3 COM SPM V1.0
RL-C-ROMAP-5-COM-SPM-V1.0	ROSETTA-LANDER 67P ROMAP 5 COM SPM V1.0

The contents of the ROMAP data sets is as follows:

RL-CAL-ROMAP-x-CVP-xxx-Vx.x contains data from commissioning (2004)

RL-CAL-ROMAP-x-CRx-xxx-Vx.x contains data from cruise phases 1 to 6 (2004-2014)

RL-E-ROMAP-x-EARx-xxx-Vx.x contains data from the 3 Earth swing-by (03/2005, 11/2007, 11/2009)

RL-M-ROMAP-x-MARS-xxx-Vx.x contains data from the Mars swing-by (02/2007)

RL-A-ROMAP-x-AST1-xxx-Vx.x contains data from asteroid Steins fly by (2008)

RL-A-ROMAP-x-AST2-xxx-Vx.x contains data from asteroid Lutetia fly by (2010)

RL-C-ROMAP-x-COM-xxx-Vx.x contains data from comet phase (2014-2015).

4.3 Data Product Design

The following types of data products are defined for ROMAP:

- Magnetometer data products: edited data (CODMAC level 2) in ADC units, preliminary calibrated data (CODMAC level 3) and final calibrated data (CODMAC level 5).
- Simple plasma monitor data products: edited data (CODMAC level 2), preliminary calibrated and final calibrated (CODMAC level 3), derived data (CODMAC level 5 TBD)
- Housekeeping data. The HK data are common for MAG and SPM and include the pressure values.

All ROMAP data products have PDS detached labels.

4.3.1 Magnetometer Science Edited Data Product Design (Level 2)

A ROMAP edited Science file contains magnetic field vectors time stamped in UTC and ROMAP on board time.



Document No. RO-ROL-ROMAP-EAICD

Issue/Rev. No. 001 / 003 Date 17-March-09

Page 33

4.3.1.1 File Characteristics Data Elements

The PDS file characteristic data elements for ROMAP MAG edited science data (level 2) are:

```
RECORD_TYPE = FIXED_LENGTH
RECORD_BYTES
FILE_RECORDS
LABEL_RECORDS
```

4.3.1.2 Data Object Pointers Identification Data Elements

The ROMAP SC edited data are organized as ASCII tables. The data object pointers (^TABLE) reference TAB files.

4.3.1.3 Instrument and Detector Descriptive Data Elements

The following data identification elements provide additional information about the ROMAP-MAG data products.

```
INSTRUMENT_HOST_NAME
                         = "ROSETTA-LANDER"
INSTRUMENT_HOST_ID
                         = RT.
                         = ROMAP
INSTRUMENT_ID
INSTRUMENT_NAME
                         = "ROSETTA LANDER MAGNETOMETER AND PLASMA MONITOR"
INSTRUMENT_TYPE
                         = {"FLUXGATE MAGNETOMETER", "ELECTROSTATIC ANALYZER",
                              "FARADAY CUP" }
DETECTOR ID
                         = MAG
INSTRUMENT_MODE_ID
                          = "N/A"
                         = "N/A"
INSTRUMENT_MODE_DESC
```

4.3.1.4 Data Object Definition

Each TAB file contains a five columns table with the raw magnetic field in Instrument frame and in ADC units: UTC, OBT, Bx, By, Bz.

```
OBJECT = TABLE

NAME = "ROMAP_MAG_RAWSC_TABLE"

INTERCHANGE_FORMAT = ASCII

ROWS = 
COLUMNS = 5

ROW_BYTES = 65

^STRUCTURE = "ROMAP_MAG_RAWSC.FMT"

END_OBJECT = TABLE
```

The structure of the TABLE object is described in the file ROMAP_MAG_RAWSC.FMT as follows:

```
/* Contents of format file "ROMAP_MAG_RAWSC.FMT" (Edited Science data) */
OBJECT
                     = COLUMN
   NAME
                     = "IJTC"
   DATA_TYPE
                     = TIME
   START_BYTE
                     = 1
                      = 23
   DESCRIPTION
                      = "This column represents the UTC
                         Of the magnetic field vector in PDS standard format
                         YYYY-MM-DDThh:mm:ss.sss"
END_OBJECT
                     = COLUMN
OBJECT
                     = COLUMN
   NAME
                     = "OBT"
                     = ASCII_REAL
   DATA_TYPE
   START_BYTE
                     = 25
   BYTES
                    = 15
   UNIT
                     = SECOND
   FORMAT
                     = "F15.5"
```



Document No. RO-ROL-ROMAP-EAICD

Issue/Rev. No. 001 / 003 Date 17-March-09

Page 34

```
DESCRIPTION
                     = "ROMAP 4 bytes counter representing the measurement
                        time synchronized with Lander On Board Time.
                        The time resolution is 0.03125 s"
END_OBJECT
                  = COLUMN
OBJECT
                  = COLUMN
   NAME
                    = "BX"
   DATA_TYPE
                    = ASCII_INTEGER
   START_BYTE
                    = 41
                    = 7
                    = "I7"
   FORMAT
   UNIT
                    = "ADC_COUNTS"
   DESCRIPTION
                   = "Magnetic field X component,
                      Uncalibrated raw data in instrument coordinates"
END_OBJECT
                  = COLUMN
OBJECT
                  = COLUMN
   NAME
                    = "BY"
   DATA_TYPE
                    = ASCII_INTEGER
   START_BYTE
                   = 49
                    = 7
   BYTES
   FORMAT
                    = "I7"
                    = "ADC_COUNTS"
   UNIT
   DESCRIPTION
                   = "Magnetic field Y component,
                      Uncalibrated raw data in instrument coordinates"
END_OBJECT
                  = COLUMN
OBJECT
                  = COLUMN
   NAME
                    = "BZ"
   DATA TYPE
                    = ASCII_INTEGER
   START_BYTE
                    = 57
   BYTES
                    = 7
                    = "I7"
   FORMAT
   UNIT
                    = "ADC_COUNTS"
   DESCRIPTION
                    = "Magnetic field Z component,
                       Uncalibrated raw data in instrument coordinates"
END OBJECT
                  = COLUMN
```

4.3.1.5 Description of Instrument

The description of the instrument is done in above and as a brief overview in the INST.CAT catalog file.

4.3.2 Simple Plasma Monitor Science Edited Data Product Design (Level 2)

A ROMAP SPM edited science file contains data for several measurement cycles.

One cycle contains the following data (in raw or parameter modes):

Raw mode

SPM header:

- UTC,
- OBT,
- Status of SPM (from HK parameters in SC data frame)

16 (for different angles) energy distributions (counts and current) for lon1 and lon2 sensors,

- 1 energy distribution (current) for Faraday Cup sensors,
- 1 energy distribution (counts) for Electron sensors

Parameter mode

SPM header (same as for raw mode)

- 1 energy distribution (counts and currents) for lon1 and lon2 sensors.
- 1 angle distributions (counts and currents) for Ion1 and Ion2 sensors,
- 1 energy distribution (current) for Faraday Cup sensors (same format as for raw mode),



Document No. RO-ROL-ROMAP-EAICD

Issue/Rev. No. 001 / 003 Date 17-March-09

Page 35

1 energy distribution (counts) for Electron sensors (same format as for raw mode)

Each measurement cycle is described by a "combined detached label" (.LBL) containing pointers to corresponding data files (.TAB).

Examples:

Raw mode:

```
SPM FS2 041007004354 RAW.LBL
```

SPMR_FS2_041007004354_CN.TAB (ion energy-angle distribution, counts)
SPMR_FS2_041007004354_CR.TAB (ion energy-angle distribution, current)
SPMF_FS2_041007004354.TAB (Faraday cup energy distribution, current)
SPME_FS2_041007004354.TAB (electron energy distribution, counts)

Param mode:

SPM_FS2_040514013124_PAR.LBL

SPMP_FS2_040514013124_CNA.TAB (ion angle distribution, counts)
SPMP_FS2_040514013124_CNE.TAB (ion energy distribution, counts)
SPMP_FS2_040514013124_CRA.TAB (ion angle distribution, current)
SPMP_FS2_040514013124_CRE.TAB (ion energy distribution, current)
SPMF_FS2_040514013124.TAB (Faraday cup energy distribution, current)
SPME_FS2_040514013124.TAB (electron energy distribution, counts)

The table objects corresponding to the distributions are detailed in the following paragraphs.

4.3.2.1 File Characteristics Data Elements

The PDS file characteristic data elements for ROMAP SPM edited science data (level 2) are:

```
RECORD_TYPE = FIXED_LENGTH
RECORD_BYTES
FILE_RECORDS
LABEL_RECORDS
```

4.3.2.2 Data Object Pointers Identification Data Elements

The ROMAP SPM SC edited data are organized as ASCII tables. The data object pointers (^TABLE) reference TAB files.

4.3.2.3 Instrument and Detector Descriptive Data Elements

The following data identification elements provide additional information about the ROMAP-SPM data products.

```
INSTRUMENT_HOST_NAME
                         = "ROSETTA-LANDER"
INSTRUMENT_HOST_ID
                         = RT.
INSTRUMENT_ID
                         = ROMAP
INSTRUMENT_NAME
                         = "ROSETTA LANDER MAGNETOMETER AND PLASMA MONITOR"
                         = {"FLUXGATE MAGNETOMETER", "ELECTROSTATIC ANALYZER",
INSTRUMENT_TYPE
                               "FARADAY CUP" }
                         = SPM
DETECTOR ID
INSTRUMENT_MODE_ID
                          = "N/A"
INSTRUMENT MODE DESC
                          = "N/A"
```

4.3.2.4 Data Object Definition

Each TAB file contains a header describing the Instrument status and the energy and angle distributions.

```
4.3.2.4.1 Ion spectrum definition (counts-energy-angle distribution), raw mode (channels 1 or 2)
```



Document No. Issue/Rev. No.

RO-ROL-ROMAP-EAICD

Issue/Rev. No. 001 / 003 Date 17-March-09 Page 36

NAME = ROMAP_SPM_RAW_ION_CN
INTERCHANGE_FORMAT = ASCII
ROWS = 256
^STRUCTURE = "ROMAP_SPM_RAW_ION_CN.FMT"

COLUMNS = 28 ROW BYTES = 232

END_OBJECT = ROMAP_SPM_RAW_ION_CN_TABLE

The structure of the TABLE object is described in the file ROMAP_SPM_RAW_ION_CN.FMT as follows:

```
Contents of format file "ROMAP_SPM_RAW_ION_CN.FMT"
               Ion spectrum definition (Level 3)
        (I1CNT or I2CNT), raw mode (channels 1 or 2)
/* *******************
/* Include the HEADER at the beginning of each measurement
OBJECT
                  = COLUMN
                   = "UTC"
   NAME
   DATA_TYPE
                   = TIME
   START_BYTE
                   = 1
   BYTES
                   = 23
   DESCRIPTION
                   = "This column represents the UTC
                      Of the SPM spectrum in PDS standard format
                      YYYY-MM-DDThh:mm:ss.sss"
END_OBJECT
                   = COLUMN
OBJECT
                = COLUMN
   NAME
                  = "OBT"
   DATA_TYPE
                  = ASCII_REAL
                  = 25
   START_BYTE
   BYTES
                  = 15
   UNIT
                  = SECOND
   FORMAT
                  = "F15.5'
   DESCRIPTION
                 = "ROMAP 4 bytes counter representing the measurement
                     time synchronized with Lander On Board Time.
                     The time resolution is 0.03125 s"
END_OBJECT
                = COLUMN
OBJECT
                 = COLUMN
                  = "MODE"
   NAME
                  = CHARACTER
   DATA_TYPE
   START_BYTE
                  = 42
   BYTES
                  = 9
   FORMAT
                  = "N/A"
   UNIT
                   = "N/A"
   DESCRIPTION
                  = "SPM mode:
                     raw or parameter"
END_OBJECT
                 = COLUMN
OBJECT
                 = COLUMN
                  = "EXPOSITION_TIME"
   NAME
   DATA_TYPE
                  = CHARACTER
                  = 54
   START_BYTE
                  = 5
   BYTES
   FORMAT
                  = "N/A"
   UNIT
                  = "N/A"
   DESCRIPTION
                  = "SPM exposition time setting:
                     short or long"
END_OBJECT
                = COLUMN
OBJECT
                 = COLUMN
   NAME
                  = "CALIBRATION"
   DATA_TYPE
                  = CHARACTER
   START_BYTE
                  = 62
   BYTES
                  = 8
```



END_OBJECT

= COLUMN

ROMAP EAICD

Document No. Issue/Rev. No.

Date

RO-ROL-ROMAP-EAICD 001 / 003

17-March-09

```
FORMAT
                    = "N/A"
                    = "N/A"
   UNIT
   DESCRIPTION
                   = "SPM calibration status:
                       active or inactive"
END_OBJECT
                   = COLUMN
OBJECT
                  = COLUMN
   NAME
                    = "CEM_SUPPLY"
   DATA_TYPE
                    = ASCII_INTEGER
   START_BYTE
                   = 72
   BYTES
                    = 1
                    = "I1"
   FORMAT
                    = "N/A"
   UNIT
   DESCRIPTION
                   = "SPM CEM supply setting:
                       step number from 1 to 5"
                  = COLUMN
END_OBJECT
OBJECT
                  = COLUMN
                    = "RESOLUTION"
   NAME
   DATA_TYPE
                   = CHARACTER
                   = 75
    START_BYTE
   BYTES
                    = 4
                    = "N/A"
   FORMAT
   UNIT
                    = "N/A"
                   = "SPM resolution setting:
   DESCRIPTION
                       low or high"
END_OBJECT
                  = COLUMN
OBJECT
                  = COLUMN
                    = "ION CHANNEL"
   NAME
   DATA_TYPE
                   = CHARACTER
                    = 82
   START_BYTE
                    = 8
   BYTES
   FORMAT
                    = "N/A"
                    = "N/A"
   UNTT
   DESCRIPTION
                    = "Ion channel status:
                       Both_off
                        Ion1
                        Ion2
                       Both_on"
END_OBJECT
                  = COLUMN
OBJECT
                  = COLUMN
   NAME
                    = "EVEN ODD"
                    = CHARACTER
   DATA_TYPE
   START_BYTE
                    = 93
                    = 8
   BYTES
   FORMAT
                    = "N/A"
                    = "N/A"
= "Indicates whether all energies
   UNIT
   DESCRIPTION
                     are transmitted (64 for full resolution and
                      32 for low resolution) or even/odd energies
                      alternatively. Takes the values:
   even_odd or full"
END_OBJECT
                  = COLUMN
OBJECT
                  = COLUMN
   NAME
                    = "I1_X_ECLIPJ2000"
   DATA_TYPE
                    = ASCII_REAL
   START_BYTE
                    = 103
                    = 6
   BYTES
   FORMAT
                    = "F6.3"
                    = "N/A"
   UNIT
                    = "X component of unit vector aligned with Ion 1 detector
   DESCRIPTION
                       in ECLIPJ2000 coordinates"
```



OBJECT

= COLUMN

ROMAP EAICD

Document No. Issue/Rev. No.

Date

RO-ROL-ROMAP-EAICD 001 / 003 17-March-09

```
OBJECT
                  = COLUMN
                    = "I1_Y_ECLIPJ2000"
   NAME
   DATA_TYPE
                    = ASCII_REAL
                    = 110
   START_BYTE
   BYTES
                    = 6
   FORMAT
                    = "F6.3"
                    = "N/A"
   UNIT
   DESCRIPTION
                    = "Y component of unit vector aligned with Ion 1 detector
                       in ECLIPJ2000 coordinates"
END_OBJECT
                   = COLUMN
OBJECT
                   = COLUMN
   NAME
                    = "I1_Z_ECLIPJ2000"
   DATA_TYPE
                    = ASCII_REAL
   START_BYTE
                    = 117
   BYTES
                    = 6
   FORMAT
                    = "F6.3"
   UNIT
                    = "N/A"
   DESCRIPTION
                    = "Z component of unit vector aligned with Ion 1 detector
                       in ECLIPJ2000 coordinates"
END_OBJECT
                  = COLUMN
OBJECT
                  = COLUMN
   NAME
                    = "I2_X_ECLIPJ2000"
   DATA_TYPE
                    = ASCII_REAL
   START_BYTE
                    = 124
                    = 6
   BYTES
                    = "F6.3"
   FORMAT
   UNIT
                    = "N/A"
   DESCRIPTION
                    = "X component of unit vector aligned with Ion 2 detector
                       in ECLIPJ2000 coordinates"
                  = COLUMN
END_OBJECT
OBJECT
                  = COLUMN
                    = "I2_Y_ECLIPJ2000"
   NAME
   DATA_TYPE
                    = ASCII_REAL
   START_BYTE
                    = 131
   BYTES
                    = 6
                    = "F6.3"
   FORMAT
                    = "N/A"
   UNTT
   DESCRIPTION
                   = "Y component of unit vector aligned with Ion 2 detector
                       in ECLIPJ2000 coordinates"
END_OBJECT
                  = COLUMN
OBJECT
                  = COLUMN
                    = "I2_Z_ECLIPJ2000"
   NAME
   DATA_TYPE
                    = ASCII REAL
   START_BYTE
                    = 138
   BYTES
                    = 6
   FORMAT
                    = "F6.3"
                    = "N/A"
   UNIT
   DESCRIPTION
                    = "Z component of unit vector aligned with Ion 2 detector
                        in ECLIPJ2000 coordinates"
                  = COLUMN
END_OBJECT
OBJECT
                  = COLUMN
   NAME
                    = "EL_X_ECLIPJ2000"
   DATA_TYPE
                    = ASCII_REAL
   START_BYTE
                    = 145
   BYTES
                    = 6
                    = "F6.3"
   FORMAT
    UNTT
                    = "N/A"
   DESCRIPTION
                    = "X component of unit vector aligned with electron
                        detector in ECLIPJ2000 coordinates"
END_OBJECT
                  = COLUMN
```



Document No. RO-ROL-ROMAP-EAICD Issue/Rev. No. 001 / 003

Date

001 / 003 17-March-09

```
NAME
                   = "EL_Y_ECLIPJ2000"
   DATA_TYPE
                   = ASCII_REAL
                   = 152
   START_BYTE
   BYTES
                   = 6
                   = "F6.3"
   FORMAT
                   = "N/A"
   UNTT
   DESCRIPTION
                  = "Y component of unit vector aligned with electron
                       detector in ECLIPJ2000 coordinates"
END OBJECT
                 = COLUMN
OBJECT
                 = COLUMN
   NAME
                   = "EL_Z_ECLIPJ2000"
                   = ASCII_REAL
   DATA TYPE
                   = 159
   START_BYTE
   BYTES
                   = 6
                   = "F6.3"
   FORMAT
   UNIT
                   = "N/A"
   DESCRIPTION
                  = "Z component of unit vector aligned with electron
                       detector in ECLIPJ2000 coordinates"
                 = COLUMN
END_OBJECT
OBJECT
                 = COLUMN
                   = "FC_X_ECLIPJ2000"
   NAME
   DATA_TYPE
                   = ASCII_REAL
   START_BYTE
                   = 166
   BYTES
                   = 6
                   = "F6.3"
   FORMAT
                   = "N/A"
   UNIT
   DESCRIPTION
                    = "X component of unit vector aligned with Faraday cup
                      in ECLIPJ2000 coordinates"
END_OBJECT
                  = COLUMN
OBJECT
                 = COLUMN
                   = "FC_Y_ECLIPJ2000"
   DATA_TYPE
                   = ASCII_REAL
   START_BYTE
                   = 173
   BYTES
                   = 6
   FORMAT
                   = "F6.3"
                   = "N/A"
   UNIT
   DESCRIPTION
                   = "Y component of unit vector aligned with Faraday cup
                      in ECLIPJ2000 coordinates"
                 = COLUMN
END OBJECT
OBJECT
                 = COLUMN
                   = "FC_Z_ECLIPJ2000"
   NAME
   DATA_TYPE
                   = ASCII_REAL
                   = 180
   START_BYTE
   BYTES
                   = 6
   FORMAT
                   = "F6.3"
                   = "N/A"
   UNIT
   DESCRIPTION
                   = "Z component of unit vector aligned with Faraday cup
                      in ECLIPJ2000 coordinates"
                  = COLUMN
END_OBJECT
/* Add index and type columns
                                                            */
                                                            */
      Index column : measurement number
/*
       Type column : measurement type (I1CNT or I2CNT)
OBJECT
                 = COLUMN
   NAME
                   = "INDEX"
   DATA TYPE
                   = INTEGER
                   = 187
   START_BYTE
                   = 5
   FORMAT
                   = "I5"
   UNIT
                   = "N/A"
```



Document No. Issue/Rev. No.

Date

RO-ROL-ROMAP-EAICD 001 / 003 17-March-09

```
DESCRIPTION = "Mea.
= COLUMN
                  = "Measurement index"
END_OBJECT
OBJECT
                 = COLUMN
   NAME
                   = "TYPE"
   DATA_TYPE
                  = CHARACTER
                  = 194
   START_BYTE
   BYTES
                   = 5
                   = "N/A"
   FORMAT
                  = "N/A"
   DESCRIPTION
                   = "Measurement type (I1CNT or I2CNT)"
END_OBJECT
                 = COLUMN
OBJECT
                 = COLUMN
                  = "ENERGY"
                 = ASCII_REAL
= 201
   DATA_TYPE
   START_BYTE
                  = 7
   BYTES
                  = "F7.2"
   FORMAT
   UNIT
                   = "ELECTRONVOLT"
                  = "Energy step"
   DESCRIPTION
END_OBJECT
                 = COLUMN
OBJECT
                 = COLUMN
               = "COUNTS_ELEVATION_1"
= ASCII_REAL
   DATA_TYPE
   START_BYTE
                   = 209
                  = 8
   BYTES
   FORMAT
                  = "F8.2"
                   = "CM**-2*S**-1"
   UNIT
   DESCRIPTION
                  = "counts for elevation step 1"
END_OBJECT
                 = COLUMN
OBJECT
                 = COLUMN
                  = "COUNTS ELEVATION 2"
   NAME
   DATA_TYPE
                  = ASCII_REAL
                  = 218
   START_BYTE
                  = 8
   BYTES
                  = "F8.2"
   FORMAT
                   = "CM**-2*S**-1"
   UNIT
   DESCRIPTION
                   = "counts for elevation step 2"
                 = COLUMN
END_OBJECT
OBJECT
                 = COLUMN
   NAME
                   = "COUNTS ELEVATION 3"
   DATA_TYPE
                  = ASCII_REAL
   START_BYTE
                  = 227
   BYTES
                   = 8
                  = "F8.2"
   FORMAT
                   = "CM**-2*S**-1"
   UNIT
   DESCRIPTION
                   = "counts for elevation step 3"
END_OBJECT
                 = COLUMN
                 = COLUMN
OBJECT
                   = "COUNTS_ELEVATION_4"
   NAME
   DATA_TYPE
                  = ASCII_REAL
   START_BYTE
                  = 236
   BYTES
                   = 8
                  = "F8.2"
   FORMAT
                  = "CM**-2*S**-1"
                   = "counts for elevation step 4"
   DESCRIPTION
                 = COLUMN
END_OBJECT
OBJECT
                 = COLUMN
   NAME
                   = "COUNTS_ELEVATION_5"
```



Document No. Issue/Rev. No. Date

RO-ROL-ROMAP-EAICD 001 / 003 17-March-09

```
START_BYTE = ASCII_REAL = 245
BYTES
                   = 8
                   = "F8.2"
   FORMAT
                    = "CM**-2*S**-1"
   UNTT
   DESCRIPTION
                   = "counts for elevation step 5"
END_OBJECT
                 = COLUMN
OBJECT
                  = COLUMN
                    = "COUNTS_ELEVATION_6"
                   = ASCII_REAL
   DATA_TYPE
                    = 254
   START_BYTE
                   = 8
   BYTES
                   = "F8.2"
   FORMAT
   UNIT
                    = "CM**-2*S**-1"
   DESCRIPTION
                    = "counts for elevation step 6 "
END_OBJECT
                  = COLUMN
              = "COUNTS_ELEVATION_7"
= ASCII_REAL
= 262
OBJECT
   DATA_TYPE
   START_BYTE
                   = 8
   BYTES
   FORMAT
                   = "F8.2"
   UNIT
                    = "CM**-2*S**-1"
   DESCRIPTION
                    = "counts for elevation step 7 "
END_OBJECT
                 = COLUMN
OBJECT
                  = COLUMN
                   = "COUNTS_ELEVATION_8"
   NAME
   DATA_TYPE
                   = ASCII_REAL
                    = 272
   START_BYTE
                    = 8
   BYTES
   FORMAT
                   = "F8.2"
                   = "CM**-2*S**-1"
   UNTT
   DESCRIPTION
                    = "counts for elevation step 8 "
                  = COLUMN
END OBJECT
OBJECT
                  = COLUMN
   NAME
                    = "COUNTS_ELEVATION_9"
   DATA_TYPE
   DATA_TYPE
START_BYTE
                   = ASCII_REAL
                   = 281
   BYTES
                    = 8
                   = "F8.2"
   FORMAT
                   = "CM**-2*S**-1"
   UNTT
   DESCRIPTION
                    = "counts for elevation step 9 "
                  = COLUMN
END OBJECT
OBJECT
                  = COLUMN
   NAME
                    = "COUNTS_ELEVATION_10"
   DATA_TYPE
                   = ASCII_REAL
   START_BYTE
                   = 290
   BYTES
                    = 8
                   = "F8.2"
   FORMAT
                   = "CM**-2*S**-1"
   UNIT
   DESCRIPTION
OBJECT
                    = "counts for elevation step 10 "
                  = COLUMN
END_OBJECT
                  = COLUMN
OBJECT
   NAME
                    = "COUNTS_ELEVATION_11"
                   = ASCII_REAL
   DATA TYPE
    START_BYTE
                   = 299
   BYTES
                    = 8
                    = "F8.2"
   FORMAT
                   = "CM**-2*S**-1"
   DESCRIPTION = "courselect" = COLUMN
                    = "counts for elevation step 11 "
END_OBJECT
```



Document No. Issue/Rev. No.

RO-ROL-ROMAP-EAICD 001 / 003

Date 17-March-09 Page 42

```
OBJECT
                  = COLUMN
                   = "COUNTS_ELEVATION_12"
   DATA_TYPE
                    = ASCII_REAL
                   = 308
   START_BYTE
                   = 8
   BYTES
                   = "F8.2"
   FORMAT
                   = "CM**-2*S**-1"
   UNIT
                    = "counts for elevation step 12 "
   DESCRIPTION
END_OBJECT
                  = COLUMN
OBJECT
                  = COLUMN
   NAME
                   = "COUNTS ELEVATION 13"
                  = "COUNTS_LL
= ASCII_REAL
   DATA_TYPE
   START_BYTE
                    = 317
                    = 8
   BYTES
   FORMAT
                   = "F8.2"
                   = "CM**-2*S**-1"
   UNIT
                    = "counts for elevation step 13 "
   DESCRIPTION
                  = COLUMN
END_OBJECT
OBJECT
                  = COLUMN
                    = "COUNTS ELEVATION 14"
   NAME
   DATA_TYPE
                   = ASCII_REAL
   START_BYTE
                    = 326
                    = 8
   BYTES
                   = "F8.2"
   FORMAT
                    = "CM**-2*S**-1"
   UNIT
   DESCRIPTION
                    = "counts for elevation step 14 "
END OBJECT
                  = COLUMN
OBJECT
                  = COLUMN
                    = "COUNTS_ELEVATION_15"
   NAME
   DATA_TYPE
                   = ASCII_REAL
   START_BYTE
                   = 335
   BYTES
                    = 8
                    = "F8.2"
   FORMAT
                    = "CM**-2*S**-1"
   UNIT
   DESCRIPTION
                    = "counts for elevation step 15 "
END_OBJECT
                  = COLUMN
OBJECT
                  = COLUMN
   NAME
                    = "COUNTS_ELEVATION_16"
   DATA_TYPE
                   = ASCII_REAL
                  = 344
   START_BYTE
   BYTES
                    = 8
                   = "F8.2"
   FORMAT
                   = "CM**-2*S**-1"
   UNIT = "cour
DESCRIPTION = COLUMN = COLUMN
                    = "counts for elevation step 16"
END_OBJECT
```

4.3.2.4.2 Ion spectrum definition (current-energy-angle), raw mode (channels 1 or 2)

```
OBJECT
                         = ROMAP_SPM_RAW_ION_CR_TABLE
   NAME
                          = ROMAP_SPM_RAW_ION_CR
    INTERCHANGE_FORMAT
                         = ASCII
    ROWS
                         = 96
    ^STRUCTURE
                          = "ROMAP_SPM_RAW_ION_CR.FMT"
    COLUMNS
                          = 28
   ROW_BYTES
                          = 200
END_OBJECT
                          = ROMAP_SPM_RAW_ION_CR_TABLE
```

The structure of the TABLE object is described in the file ROMAP_SPM_RAW_ION_CR.FMT as follows:

```
/* Contents of format file "ROMAP_SPM_RAW_ION_CR.FMT" */
/* Ion spectrum definition (Level 2) */
```



Document No. Issue/Rev. No. Date RO-ROL-ROMAP-EAICD 001 / 003 17-March-09

```
(I1CRT or I2CRT),
                        raw mode (channels 1 or 2)
/* Include the HEADER at the beginning of each measurement
= COLUMN
OBJECT
   NAME
                  = "UTC"
                = "UTC
= TIME
   DATA_TYPE
   START_BYTE
                 = 1
   BYTES
                  = 23
                   = "This column represents the UTC
   DESCRIPTION
                     Of the SPM spectrum in PDS standard format
                     YYYY-MM-DDThh:mm:ss.sss"
END_OBJECT
                  = COLUMN
OBJECT
                 = COLUMN
                 = "OBT"
   NAME
              = Ac
= 25
15
   DATA_TYPE
                 = ASCII_REAL
   START_BYTE
   BYTES
                 = 15
   UNIT
                  = SECOND
                 = "F15.5"
   FORMAT
   DESCRIPTION
                 = "ROMAP 4 bytes counter representing the measurement
                     time synchronized with Lander On Board Time.
                    The time resolution is 0.03125 s"
END_OBJECT
               = COLUMN
OBJECT
                 = COLUMN
                 = "MODE"
   NAME
                = CHARACTER
   DATA_TYPE
                 = 42
   START_BYTE
                 = 9
   BYTES
   FORMAT
                 = "N/A"
                  = "N/A"
   UNIT
   DESCRIPTION
                 = "SPM mode:
                     raw or parameter"
                 = COLUMN
END_OBJECT
               = "EXPOSITION_TIME"
= CHARACTER
OBJECT
   DATA_TYPE
   START_BYTE
                  = 54
   BYTES
                  = 5
   FORMAT
                 = "N/A"
                  = "N/A"
   UNIT
   DESCRIPTION
                 = "SPM exposition time setting:
                    short or long"
END_OBJECT
                  = COLUMN
OBJECT
                 = COLUMN
                 = "CALIBRATION"
   NAME
   DATA_TYPE
                  = CHARACTER
                 = 62
   START_BYTE
   BYTES
                  = 8
   FORMAT
                  = "N/A"
                  = "N/A"
   UNIT
   DESCRIPTION
                 = "SPM calibration status:
                    active or inactive"
END_OBJECT
                 = COLUMN
OBJECT
                 = COLUMN
   NAME
                  = "CEM SUPPLY"
               = ASCII_INTEGER
= 72
   DATA_TYPE
   START_BYTE
   BYTES
                  = 1
   FORMAT
                  = "I1"
```



Document No. Issue/Rev. No.

Date

RO-ROL-ROMAP-EAICD 001 / 003 17-March-09

```
UNIT
                   = "N/A"
   DESCRIPTION = "SPM CEM supply setting:
                     step number from 1 to 5"
END_OBJECT
                   = COLUMN
OBJECT
                  = COLUMN
                  = "RESOLUTION"
   NAME
   DATA_TYPE
                   = CHARACTER
                   = 75
   START_BYTE
                   = 4
                   = "N/A"
   FORMAT
                   = "N/A"
   UNIT
                  = "SPM resolution setting:
   DESCRIPTION
                    low or high"
                   = COLUMN
END_OBJECT
OBJECT
                   = COLUMN
                = "ION_CHANNEL"
= CHARACTER
= 82
   NAME
   DATA_TYPE
   START_BYTE
   BYTES
                   = 8
   FORMAT
                   = "N/A"
                   = "N/A"
   UNIT
   DESCRIPTION
                   = "Ion channel status:
                      Both_off
                      Ion1
                      Ion2
                      Both_on"
END_OBJECT
                   = COLUMN
OBJECT
                  = COLUMN
                   = "EVEN_ODD"
   NAME
                  = CHARACTER
   DATA_TYPE
   START_BYTE
                  = 93
   BYTES
                   = 8
   FORMAT
                   = "N/A"
                   = "N/A"
   UNIT
                   = "Indicates whether all energies
   DESCRIPTION
                    are transmitted (64 for full resolution and
                    32 for low resolution) or even/odd energies
                    alternatively. Takes the values:
                      even_odd or full"
END_OBJECT
                   = COLUMN
/* *********************
/* Add index and type columns
/*
      Index column : measurement number
      Type column : measurement type (CNT or CRT)
/* ***********
OBJECT
                 = COLUMN
                  = "INDEX"
   NAME
   DATA_TYPE
                   = INTEGER
                  = 103
   START_BYTE
   BYTES
                  = 5
   FORMAT
                   = "I5"
                   = "N/A"
   UNIT
   DESCRIPTION
                   = "Measurement index"
END_OBJECT
                 = COLUMN
OBJECT
                 = COLUMN
   NAME
                  = "TYPE"
   DATA_TYPE
                   = CHARACTER
   START_BYTE
                   = 110
   FORMAT
                   = "N/A"
   UNIT
                   = "N/A"
```



Document No. Issue/Rev. No.

Date

RO-ROL-ROMAP-EAICD 001 / 003

17-March-09

```
DESCRIPTION
                   = "Measurement type (I1CRT or I2CRT)"
END_OBJECT
                 = COLUMN
OBJECT
                 = COLUMN
   NAME
                   = "ENERGY_BIN"
   DATA_TYPE
                   = INTEGER
                  = 117
   START_BYTE
                   = 2
                   = "I2"
   FORMAT
                   = "N/A"
   UNIT
   DESCRIPTION
                   = "Energy bin number"
END_OBJECT
                = COLUMN
OBJECT
                 = COLUMN
   NAME
                   = "CURRENT_ELEVATION_1"
   DATA_TYPE
START_BYTE
                 = INTEGER
= 120
                  = 4
   BYTES
                  = "I4"
   FORMAT
   UNIT
                   = "ADC_UNITS"
                  = "Current for elevation step 1"
   DESCRIPTION
END_OBJECT
                 = COLUMN
   DATA_TYPE = INTEGER
START_BYTE = 125
BYTES
OBJECT
                   = 4
   FORMAT
                   = "I4"
   UNIT
                   = "ADC_UNITS"
   DESCRIPTION
                   = "Current for elevation step 2"
END_OBJECT
                = COLUMN
OBJECT
                 = COLUMN
                   = "CURRENT_ELEVATION_3"
   NAME
   DATA_TYPE
                  = INTEGER
   START_BYTE
                   = 130
                   = 4
   BYTES
                  = "I4"
   FORMAT
                   = "ADC_UNITS"
   UNIT
   DESCRIPTION
                   = "Current for elevation step 3"
                 = COLUMN
END_OBJECT
OBJECT
                 = COLUMN
   = "CURREN"

LAIA_TYPE = INTEGER

START_BYTE = 135

BYTES

EC--
                   = "CURRENT ELEVATION 4"
                   = "I4"
   FORMAT
                   = "ADC_UNITS"
   UNIT
   DESCRIPTION
                   = "Current for elevation step 4"
                 = COLUMN
END_OBJECT
                 = COLUMN
OBJECT
                   = "CURRENT_ELEVATION_5"
   NAME
   DATA_TYPE
                  = INTEGER
   START_BYTE
                  = 140
   BYTES
                   = 4
                  = "I4"
   FORMAT
                  = "ADC_UNITS"
                   = "Current for elevation step 5"
   DESCRIPTION
                 = COLUMN
END_OBJECT
OBJECT
                 = COLUMN
   NAME
                    = "CURRENT_ELEVATION_6"
```



Document No. Issue/Rev. No. Date

RO-ROL-ROMAP-EAICD 001 / 003 17-March-09

```
START_BYTE = INTEGER = 14F
                   = 4
                   = "I4"
   FORMAT
                   = "ADC_UNITS"
   UNTT
   DESCRIPTION
                   = "Current for elevation step 6 "
END_OBJECT
                  = COLUMN
OBJECT
                  = COLUMN
                   = "CURRENT_ELEVATION_7"
                   = INTEGER
   DATA_TYPE
   START_BYTE
                   = 150
                   = 4
   BYTES
                   = "I4"
   FORMAT
   UNIT
                   = "ADC_UNITS"
                   = "Current for elevation step 7 "
   DESCRIPTION
END_OBJECT
                  = COLUMN
OBJECT
                  = COLUMN
                = "CURRENT_ELEVATION_8"
= INTEGER
   DATA_TYPE
   START_BYTE
                    = 155
                   = 4
   BYTES
   FORMAT
                   = "I4"
   UNIT
                   = "ADC_UNITS"
   DESCRIPTION
                   = "Current for elevation step 8 "
END_OBJECT
                 = COLUMN
OBJECT
                  = COLUMN
                   = "CURRENT_ELEVATION_9"
   NAME
   DATA_TYPE
                   = INTEGER
                   = 160
   START_BYTE
                   = 4
   BYTES
   FORMAT
                   = "I4"
                   = "ADC_UNITS"
   UNTT
                    = "Current for elevation step 9 "
   DESCRIPTION
                  = COLUMN
END OBJECT
OBJECT
                  = COLUMN
                   = "CURRENT_ELEVATION_10"
   NAME
   DATA_TYPE
                  = INTEGER
                   = 165
   START_BYTE
   BYTES
                   = 4
                   = "I4"
   FORMAT
                   = "ADC_UNITS"
   UNTT
   DESCRIPTION
                    = "Current for elevation step 10 "
                  = COLUMN
END_OBJECT
OBJECT
                  = COLUMN
   NAME
                   = "CURRENT_ELEVATION_11"
   DATA_TYPE
                   = INTEGER
   START_BYTE
                  = 170
   BYTES
                    = 4
                   = "I4"
   FORMAT
                  = "ADC_UNITS"
   UNIT
   DESCRIPTION
OBJECT
                    = "Current for elevation step 11 "
                  = COLUMN
END_OBJECT
OBJECT
                  = COLUMN
   NAME
                    = "CURRENT_ELEVATION_12"
   DATA TYPE
                   = INTEGER
   START_BYTE
                   = 175
   BYTES
                    = 4
                   = "I4"
   FORMAT
                   = "ADC_UNITS"
            ON = "Cur:
= COLUMN
                   = "Current for elevation step 12 "
   DESCRIPTION
END_OBJECT
```



^STRUCTURE COLUMNS

ROW BYTES

END_OBJECT

ROMAP EAICD

Document No. Issue/Rev. No.

RO-ROL-ROMAP-EAICD 001 / 003

Date 17-March-09 Page 47

```
OBJECT
                  = COLUMN
                    = "CURRENT_ELEVATION_13"
   NAME
   DATA_TYPE
                    = INTEGER
   START_BYTE
                    = 180
   BYTES
                    = 4
                    = "I4"
   FORMAT
   UNIT
                    = "ADC_UNITS"
                    = "Current for elevation step 13 "
   DESCRIPTION
                  = COLUMN
END_OBJECT
OBJECT
                   = COLUMN
   NAME
                    = "CURRENT ELEVATION 14"
                   = INTEGER
   DATA_TYPE
   START_BYTE
                    = 185
   BYTES
                    = 4
   FORMAT
                    = "I4"
                    = "ADC_UNITS"
   UNIT
                    = "Current for elevation step 14 "
   DESCRIPTION
END_OBJECT
                  = COLUMN
OBJECT
                   = COLUMN
                    = "CURRENT_ELEVATION_15"
   NAME
   DATA_TYPE
                    = INTEGER
   START_BYTE
                    = 190
   BYTES
                    = 4
                    = "I4"
   FORMAT
                    = "ADC_UNITS"
   UNIT
                    = "Current for elevation step 15 "
   DESCRIPTION
                  = COLUMN
END OBJECT
OBJECT
                   = COLUMN
                    = "CURRENT_ELEVATION_16"
   NAME
   DATA_TYPE
                    = INTEGER
                    = 195
   START_BYTE
   BYTES
                    = 4
   FORMAT
                    = "I4"
   UNIT
                    = "ADC_UNITS"
                    = "Current for elevation step 16 "
   DESCRIPTION
END_OBJECT
                  = COLUMN
4.3.2.4.3 Ion spectrum definition (counts-energy distribution), parameter mode (channels 1 or 2)
                            = ROMAP_SPM_PAR_ION_CNE_TABLE
 OBJECT
                            = ROMAP_SPM_PAR_ION_CNE
     NAME
      INTERCHANGE_FORMAT
                           = ASCII
     ROWS
                           = 192
```

The structure of the TABLE object is described in the file ROMAP_SPM_PAR_ION_CNE.FMT as follows:

= "ROMAP_SPM_PAR_ION_CNE.FMT"

= ROMAP_SPM_PAR_ION_CNE_TABLE

```
Contents of format file " ROMAP_SPM_PAR_ION_CNE.FMT"
/*
              Ion spectrum definition (Level 2)
                                                 * /
/*
    (I1CNTE or I2CNTE), parameter mode (channels 1 or 2)
/* Include the HEADER at the beginning of each measurement
OBJECT
              = COLUMN
  NAME
              = "UTC"
  DATA_TYPE
              = TIME
  START_BYTE
              = 1
```

= 14

= 148



DATA_TYPE

START_BYTE

BYTES

= CHARACTER

= 75

= 4

ROMAP EAICD

Document No. RO-ROL-ROMAP-EAICD

Issue/Rev. No. 001 / 003 Date 17-March-09

Page 48

BYTES = 23 = "This column represents the UTC DESCRIPTION Of the SPM spectrum in PDS standard format YYYY-MM-DDThh:mm:ss.ss" END_OBJECT = COLUMN OBJECT = COLUMN NAME = "OBT" = ASCII_REAL DATA_TYPE START_BYTE = 25 BYTES = 15 UNIT = SECOND FORMAT = "F15.5" DESCRIPTION = "ROMAP 4 bytes counter representing the measurement time synchronized with Lander On Board Time. The time resolution is 0.03125 s" END_OBJECT = COLUMN OBJECT = COLUMN = "MODE" = CHARACTER DATA_TYPE START_BYTE = 42 = 9 BYTES FORMAT = "N/A" UNIT = "N/A" DESCRIPTION = "SPM mode: raw or parameter" = COLUMN END OBJECT OBJECT = COLUMN NAME = "EXPOSITION_TIME" DATA_TYPE = CHARACTER = 54 START_BYTE BYTES = 5 = "N/A" FORMAT UNIT = "N/A" = "SPM exposition time setting: DESCRIPTION short or long" = COLUMN END OBJECT OBJECT = COLUMN = "CALIBRATION" NAME DATA_TYPE = CHARACTER START_BYTE = 62 BYTES = 8 FORMAT = "N/A" = "N/A" UNIT DESCRIPTION = "SPM calibration status: active or inactive" = COLUMN END_OBJECT OBJECT = COLUMN NAME = "CEM_SUPPLY" DATA TYPE = ASCII_INTEGER START_BYTE = 72 BYTES = 1 = "I1" FORMAT UNIT = "N/A" DESCRIPTION = "SPM CEM supply setting: step number from 1 to 5" = COLUMN END_OBJECT OBJECT = COLUMN = "RESOLUTION" NAME



Document No. Issue/Rev. No.

Date

RO-ROL-ROMAP-EAICD 001 / 003

17-March-09

```
FORMAT
                   = "N/A"
                   = "N/A"
   UNIT
   DESCRIPTION
                  = "SPM resolution setting:
                     low or high"
END_OBJECT
                   = COLUMN
OBJECT
                   = COLUMN
   NAME
                   = "ION_CHANNEL"
   DATA_TYPE
                  = CHARACTER
   START_BYTE
                  = 82
   BYTES
                   = 8
   FORMAT
                   = "N/A"
                   = "N/A"
   UNIT
   DESCRIPTION
                   = "Ion channel status:
                     Both_off
                     Ion1
                      Ion2
                     Both on"
END_OBJECT
                   = COLUMN
OBJECT
                   = COLUMN
                   = "EVEN_ODD"
   DATA_TYPE
                  = CHARACTER
   START_BYTE
                  = 93
   BYTES
                   = 8
                   = "N/A"
   FORMAT
                   = "N/A"
   DESCRIPTION
                   = "Indicates whether all energies
                    are transmitted (64 for full resolution and
                    32 for low resolution) or even/odd energies
                    alternatively. Takes the values:
                      even_odd or full"
END_OBJECT
                   = COLUMN
/* ***************** */
/* Add index and type columns
   Index column : measurement number
      Type column : measurement type (I1CNTE or I2CNTE)
OBJECT
                 = COLUMN
   NAME
                  = "INDEX"
   DATA_TYPE
                   = INTEGER
   START_BYTE
                  = 103
   BYTES
                  = 5
   FORMAT
                  = "I5"
                  = "N/A"
   UNIT
   DESCRIPTION
                  = "Measurement index"
END_OBJECT
                 = COLUMN
OBJECT
                 = COLUMN
   NAME
                  = "TYPE"
   DATA_TYPE
                   = CHARACTER
                  = 110
   START_BYTE
   BYTES
                  = 6
   FORMAT
                  = "N/A"
                  = "N/A"
   UNIT
   DESCRIPTION
                  = "Measurement type (I1CNTE or I2CNTE)"
END_OBJECT
                 = COLUMN
OBJECT
                   = COLUMN
                  = "ENERGY_BIN"
   NAME
   DATA_TYPE
                  = INTEGER
   START_BYTE
                  = 118
   BYTES
```



Document No. RO-ROL-ROMAP-EAICD

Issue/Rev. No. 001 / 003 Date 17-March-09

Page 50

```
= "I2"
    FORMAT
                     = "N/A"
   UNIT
   DESCRIPTION
                    = "Energy bin number"
                    = COLUMN
END_OBJECT
OBJECT
                    = COLUMN
   NAME
                    = "COUNTS"
   DATA_TYPE
                    = INTEGER
                    = 121
   START_BYTE
                    = 8
                    = "I8"
   FORMAT
                     = "ADC_UNITS"
   UNIT
                    = "Sum of counts for elevation steps 1 to 16"
   DESCRIPTION
END_OBJECT
                    = COLUMN
OBJECT
                    = COLUMN
   NAME
                    = "OVERFLOW FLAG"
   DATA_TYPE
                    = CHARACTER
                    = 131
   START_BYTE
                    = 16
   BYTES
                     = "N/A"
   FORMAT
   UNIT
                     = "N/A"
                     = "String of 16 characters ; each character corresponds
   DESCRIPTION
                        to an elevation step and may take one of the following
                        values :
                                  0 : No overflow
                                  1 : Overflow"
END_OBJECT
                     = COLUMN
```

4.3.2.4.4 Ion spectrum definition (current-energy distribution), parameter mode (channels 1 or 2)

```
OBJECT = ROMAP_SPM_PAR_ION_CRE_TABLE

NAME = ROMAP_SPM_PAR_ION_CRE
INTERCHANGE_FORMAT = ASCII

ROWS = 192

^STRUCTURE = "ROMAP_SPM_PAR_ION_CRE.FMT"

COLUMNS = 14

ROW_BYTES = 145

END_OBJECT = ROMAP_SPM_PAR_ION_CRE_TABLE
```

The structure of the TABLE object is described in the file ROMAP_SPM_PAR_ION_CRE.FMT as follows:

```
Contents of format file "ROMAP_SPM_PAR_ION_CRE.FMT"
/*
                 Ion spectrum definition
                                       (Level 2)
     (I1CRTE or I2CRTE), parameter mode (channels 1 or 2)
/* ****************** */
/* Include the HEADER at the beginning of each measurement
OBJECT
                 = COLUMN
   NAME
                  = "UTC"
   DATA_TYPE
                  = TIME
   START_BYTE
                 = 1
   BYTES
                  = 23
   DESCRIPTION
                  = "This column represents the UTC
                    Of the SPM spectrum in PDS standard format
                    YYYY-MM-DDThh:mm:ss.sss"
END_OBJECT
                = COLUMN
OBJECT
                 = COLUMN
   NAME
                 = "OBT"
   DATA_TYPE
                 = ASCII_REAL
   START_BYTE
                = 25
   BYTES
                 = 15
                 = SECOND
   UNIT
```



BYTES

FORMAT

= 8

= "N/A"

ROMAP EAICD

Document No. Issue/Rev. No.

Date

RO-ROL-ROMAP-EAICD 001 / 003

17-March-09

```
= "F15.5"
   FORMAT
   DESCRIPTION
                   = "ROMAP 4 bytes counter representing the measurement
                       time synchronized with Lander On Board Time.
                       The time resolution is 0.03125 s"
END_OBJECT
                  = COLUMN
OBJECT
                    = COLUMN
   NAME
                   = "MODE"
   DATA_TYPE
                   = CHARACTER
   START_BYTE
                   = 42
                   = 9
   BYTES
                   = "N/A"
   FORMAT
                    = "N/A"
   UNIT
   DESCRIPTION
                  = "SPM mode:
                       raw or parameter"
                   = COLUMN
END_OBJECT
OBJECT
                   = COLUMN
                   = "EXPOSITION_TIME"
   NAME
                = CHARACTER
= 54
   DATA_TYPE
                  = 54
   START_BYTE
   BYTES
                   = 5
                   = "N/A"
   FORMAT
                   = "N/A"
   UNIT
   DESCRIPTION = "SPM exposition time setting:
                      short or long"
END_OBJECT
                   = COLUMN
OBJECT
                   = COLUMN
                   = "CALIBRATION"
   NAME
                  = CHARACTER
   DATA_TYPE
                   = 62
   START_BYTE
                   = 8
   BYTES
   FORMAT
                   = "N/A"
                    = "N/A"
   UNTT
   DESCRIPTION
                   = "SPM calibration status:
                       active or inactive"
END_OBJECT
                   = COLUMN
OBJECT
                   = COLUMN
                  = "CEM_SUPPLY"
   DATA_TYPE
                   = ASCII_INTEGER
                   = 72
   START_BYTE
   BYTES
                   = 1
                   = "I1"
   FORMAT
   UNIT
                    = "N/A"
   DESCRIPTION
                   = "SPM CEM supply setting:
                      step number from 1 to 5"
                   = COLUMN
END_OBJECT
OBJECT
                   = COLUMN
   NAME
                   = "RESOLUTION"
   DATA_TYPE
                    = CHARACTER
                   = 75
   START_BYTE
                   = 4
   BYTES
                    = "N/A"
   FORMAT
                    = "N/A"
   UNIT
   DESCRIPTION
                   = "SPM resolution setting:
                      low or high"
END_OBJECT
                   = COLUMN
OBJECT
                   = COLUMN
   NAME
                   = "ION CHANNEL"
                = 6.
   DATA_TYPE
                   = CHARACTER
   START_BYTE
```



Document No. Issue/Rev. No.

Date

RO-ROL-ROMAP-EAICD 001 / 003

17-March-09

```
UNIT
                 = "N/A"
                 = "Ion channel status:
   DESCRIPTION
                   Both_off
                    Ton1
                    Ion2
                    Both on"
END_OBJECT
                 = COLUMN
OBJECT
                 = COLUMN
                 = "EVEN_ODD"
                 = CHARACTER
   DATA_TYPE
   START_BYTE
                 = 93
                 = 8
   BYTES
   FORMAT
                 = "N/A"
   UNIT
                 = "N/A"
                 = "Indicates whether all energies
   DESCRIPTION
                  are transmitted (64 for full resolution and
                  32 for low resolution) or even/odd energies
                  alternatively. Takes the values:
                    even_odd or full"
END_OBJECT
                 = COLUMN
/* Add index and type columns
   Index column : measurement number
/*
OBJECT
               = COLUMN
                 = "INDEX"
   NAME
   DATA_TYPE
                 = INTEGER
                 = 103
   START_BYTE
                 = 5
   BYTES
   FORMAT
                 = "I5"
                 = "N/A"
   UNTT
   DESCRIPTION
                 = "Measurement index"
               = COLUMN
END OBJECT
OBJECT
               = COLUMN
   NAME
                 = "TYPE"
   DATA_TYPE
                = CHARACTER
                 = 110
   START_BYTE
   BYTES
                 = 6
   FORMAT
                 = "N/A"
                 = "N/A"
   UNTT
   DESCRIPTION
                 = "Measurement type (I1CRTE or I2CRTE)"
END OBJECT
               = COLUMN
OBJECT
                 = COLUMN
   NAME
                 = "ENERGY_BIN"
   DATA_TYPE
                 = INTEGER
                 = 118
   START_BYTE
   BYTES
                 = 2
                 = "I2"
   FORMAT
                 = "N/A"
   UNIT
   DESCRIPTION
                 = "Energy bin number"
END_OBJECT
                 = COLUMN
                 = COLUMN
OBJECT
   NAME
                 = "CURRENT"
   DATA TYPE
                 = INTEGER
                 = 121
   START_BYTE
   FORMAT
                 = "I5"
   UNIT
                 = "ADC_UNITS"
```



FORMAT

UNIT

= "N/A" = "N/A"

ROMAP EAICD

Document No. RO-ROL-ROMAP-EAICD

Issue/Rev. No. 001 / 003 Date 17-March-09

```
DESCRIPTION
                    = "Sum of currents for elevation steps 1 to 16"
END OBJECT
                    = COLUMN
OBJECT
                    = COLUMN
   NAME
                    = "OVERFLOW FLAG"
                    = CHARACTER
   DATA TYPE
                    = 128
   START_BYTE
   BYTES
                    = 16
                    = "N/A"
   FORMAT
                    = "N/A"
   UNIT
   DESCRIPTION
                    = "String of 16 characters ; each character corresponds
                       to an elevation step and may take one of the following
                       values :
                                 0 : No overflow
                                 1 : Overflow"
END_OBJECT
                    = COLUMN
4.3.2.4.5 Ion spectrum definition (counts-angle distribution), parameter mode (channels 1 or 2)
 OBJECT
                           = ROMAP_SPM_PAR_ION_CNA_TABLE
                           = ROMAP_SPM_PAR_ION_CNA
     NAME
     INTERCHANGE_FORMAT
                           = ASCII
     ROWS
                           = 96
      ^STRUCTURE
                           = "ROMAP_SPM_PAR_ION_CNA.FMT"
                           = 14
     COLUMNS
     ROW_BYTES
                           = 196
 END OBJECT
                           = ROMAP_SPM_PAR_ION_CNA_TABLE
The structure of the TABLE object is described in the file ROMAP_SPM_PAR_ION_CNA.FMT as follows:
               Contents of format file " ROMAP SPM PAR ION CNA.FMT"
/*
                    Ion spectrum definition
                                             (Level 2)
                                                                        * /
                                                                        * /
      (I1CNTA or I2CNTA), parameter mode (channels 1 or 2)
/* Include the HEADER at the beginning of each measurement
OBJECT
                     = COLUMN
                     = "UTC"
   NAME
                     = TIME
   DATA_TYPE
   START_BYTE
                     = 1
   BYTES
                     = 23
                     = "This column represents the UTC
   DESCRIPTION
                        Of the SPM spectrum in PDS standard format
                        YYYY-MM-DDThh:mm:ss.sss"
END_OBJECT
                    = COLUMN
OBJECT
                    = COLUMN
   NAME
                    = "OBT"
   DATA TYPE
                    = ASCII_REAL
   START_BYTE
                    = 25
   BYTES
                    = 15
                    = SECOND
   UNIT
                    = "F15.5"
   DESCRIPTION
                    = "ROMAP 4 bytes counter representing the measurement
                       time synchronized with Lander On Board Time.
                       The time resolution is 0.03125 s"
END_OBJECT
                  = COLUMN
OBJECT
                    = COLUMN
   NAME
                    = "MODE"
   DATA_TYPE
                    = CHARACTER
   START_BYTE
                    = 42
   BYTES
                    = 9
```



BYTES

ROMAP EAICD

Document No. Issue/Rev. No.

RO-ROL-ROMAP-EAICD 001 / 003

Date 17-March-09 Page 54

```
= "SPM mode:
   DESCRIPTION
                       raw or parameter"
END_OBJECT
                   = COLUMN
OBJECT
                   = COLUMN
   NAME
                   = "EXPOSITION_TIME"
                 = CHARACTER
   DATA_TYPE
   START_BYTE
                   = 54
   BYTES
                   = 5
   FORMAT
                   = "N/A"
                    = "N/A"
   UNTT
   DESCRIPTION
                   = "SPM exposition time setting:
                      short or long"
END_OBJECT
                    = COLUMN
OBJECT
                   = COLUMN
   NAME
                   = "CALIBRATION"
                = CHARACTER
= 62
   DATA_TYPE
   START_BYTE
                   = 8
   BYTES
                    = "N/A"
   FORMAT
   UNIT
                    = "N/A"
   DESCRIPTION
                   = "SPM calibration status:
                      active or inactive"
END_OBJECT
                    = COLUMN
OBJECT
                   = COLUMN
                  = "CEM_SUPPLY"
   NAME
   DATA_TYPE
                   = ASCII_INTEGER
                   = 72
   START_BYTE
   BYTES
                   = 1
                   = "I1"
   FORMAT
                   = "N/A"
   UNIT
   DESCRIPTION = "SPM CEM supply setting:
                     step number from 1 to 5"
                   = COLUMN
END_OBJECT
OBJECT
                   = COLUMN
                   = "RESOLUTION"
   NAME
                 = CHARACTER
   DATA_TYPE
   START_BYTE
                  = 75
                   = 4
   BYTES
   FORMAT
                    = "N/A"
                    = "N/A"
   UNIT
   DESCRIPTION
                  = "SPM resolution setting:
                       low or high"
                   = COLUMN
END OBJECT
OBJECT
                    = COLUMN
   NAME
                   = "ION_CHANNEL"
   DATA_TYPE
                   = CHARACTER
   START_BYTE
                   = 82
   BYTES
   FORMAT
                   = "N/A"
                    = "N/A"
   UNIT
   DESCRIPTION
                    = "Ion channel status:
                       Both_off
                       Ion1
                       Ion2
                       Both_on"
                    = COLUMN
END_OBJECT
OBJECT
                    = COLUMN
                   = "EVEN_ODD"
   NAME
   DATA_TYPE
                  = CHARACTER
   START_BYTE
                   = 93
```

= 8



Document No. Issue/Rev. No.

Date

RO-ROL-ROMAP-EAICD 001 / 003

17-March-09

```
FORMAT
                  = "N/A"
                  = "N/A"
   UNIT
   DESCRIPTION
                  = "Indicates whether all energies
                   are transmitted (64 for full resolution and
                   32 for low resolution) or even/odd energies
                   alternatively. Takes the values:
                     even_odd or full"
END_OBJECT
                  = COLUMN
/* *******************
/* Add index and type columns
/*
      Index column : measurement number
      Type column: measurement type (I1CNTA or I2CNTA)
OBJECT
                = COLUMN
                 = "INDEX"
                 = INTEGER
= 103
   DATA_TYPE
   START_BYTE
                 = 5
   BYTES
                 = "I5"
   FORMAT
   UNIT
                  = "N/A"
                 = "Measurement index"
   DESCRIPTION
END_OBJECT
                = COLUMN
OBJECT
                = COLUMN
                 = "TYPE"
                = CHARACTER
   DATA_TYPE
   START_BYTE
                  = 110
                 = 6
   BYTES
   FORMAT
                 = "N/A"
                  = "N/A"
   UNIT
                 = "Measurement type (I1CNTA or I2CNTA)"
   DESCRIPTION
END_OBJECT
                = COLUMN
OBJECT
                 = COLUMN
                 = "ANGLE BIN"
   NAME
   DATA_TYPE
                 = INTEGER
   START_BYTE
                 = 118
   BYTES
                  = 2
                  = "I2"
   FORMAT
                  = "N/A"
   UNIT
                 = "Elevation step"
   DESCRIPTION
END_OBJECT
                  = COLUMN
OBJECT
                 = COLUMN
   NAME
                  = "COUNTS"
   DATA_TYPE
                  = INTEGER
   START_BYTE
                 = 121
   BYTES
                  = 8
   FORMAT
                  = "I8"
                  = "N/A"
   IINIT
   DESCRIPTION
                 = "Sum of counts for energy steps 0 to 31
                    Or 0 to 63"
                 = COLUMN
END_OBJECT
OBJECT
                 = COLUMN
   NAME
                  = "OVERFLOW FLAG"
                 = CHARACTER
   DATA TYPE
   START_BYTE
                  = 131
   BYTES
                  = 64
                  = "N/A"
   FORMAT
                  = "N/A"
                 = "String of 64 characters ; each character corresponds
   DESCRIPTION
                    to a step of energy and may take one of the following
```



Document No. RO-ROL-ROMAP-EAICD Issue/Rev. No. 001 / 003

Date

001 / 003 17-March-09

Page 56

```
values:

0: No overflow
1: Overflow
In low resolution the 32 last characters are unused and set to blank "

END_OBJECT = COLUMN

4.3.2.4.6 lon spectrum definition (current-angle), parameter mode (channels 1 or 2)

OBJECT = ROMAP_SPM_PAR_ION_CRA_TABLE
NAME = ROMAP_SPM_PAR_ION_CRA
INTERCHANGE_FORMAT = ASCII
```

ROWS = 96

^STRUCTURE = "ROMAP_SPM_PAR_ION_CRA.FMT"

COLUMNS = 14

 $ROW_BYTES = 194$

END_OBJECT = ROMAP_SPM_PAR_ION_CRA_TABLE

The structure of the TABLE object is described in the file ROMAP_SPM_PAR_ION_CRA.FMT as follows:

```
Contents of format file "ROMAP_SPM_PAR_ION_CRA.FMT"
                  Ion spectrum definition
                                         (Level 2)
/*
     (I1CRTA or I2CRTA), parameter mode (channels 1 or 2)
/* Include the HEADER at the beginning of each measurement
OBJECT
                   = COLUMN
                  = "UTC"
   NAME
   DATA_TYPE
                  = TIME
   START_BYTE
   BYTES
                   = 23
   DESCRIPTION
                   = "This column represents the UTC
                     Of the SPM spectrum in PDS standard format
                      YYYY-MM-DDThh:mm:ss.sss"
END_OBJECT
                  = COLUMN
OBJECT
                  = COLUMN
                  = "OBT"
   NAME
   DATA_TYPE
                  = ASCII_REAL
   START_BYTE
                  = 25
                  = 15
   BYTES
                  = SECOND
   UNIT
                  = "F15.5"
   FORMAT
   DESCRIPTION
                  = "ROMAP 4 bytes counter representing the measurement
                     time synchronized with Lander On Board Time.
                     The time resolution is 0.03125 s"
                = COLUMN
END_OBJECT
OBJECT
                  = COLUMN
                  = "MODE"
   NAME
   DATA_TYPE
                  = CHARACTER
   START BYTE
                  = 42
                  = 9
   BYTES
   FORMAT
                  = "N/A"
                  = "N/A"
   UNTT
   DESCRIPTION
                 = "SPM mode:
                    raw or parameter"
END_OBJECT
                  = COLUMN
                  = COLUMN
OBJECT
                  = "EXPOSITION_TIME"
   NAME
   DATA_TYPE
                 = CHARACTER
   START_BYTE
                 = 54
   BYTES
                  = 5
                  = "N/A"
   FORMAT
```



Document No. Issue/Rev. No.

Date

RO-ROL-ROMAP-EAICD 001 / 003

17-March-09 Page 57

```
UNIT
                   = "N/A"
   DESCRIPTION
                  = "SPM exposition time setting:
                     short or long"
END_OBJECT
                   = COLUMN
OBJECT
                  = COLUMN
                  = "CALIBRATION"
   NAME
   DATA_TYPE
                  = CHARACTER
                  = 62
   START_BYTE
   BYTES
                  = 8
                  = "N/A"
   FORMAT
                   = "N/A"
   UNIT
   DESCRIPTION
                  = "SPM calibration status:
                    active or inactive"
                   = COLUMN
END_OBJECT
OBJECT
                  = COLUMN
                  = "CEM_SUPPLY"
   NAME
   DATA_TYPE
                  = ASCII_INTEGER
   START_BYTE
                  = 72
   BYTES
                  = 1
   FORMAT
                   = "I1"
                   = "N/A"
   UNIT
   DESCRIPTION
                  = "SPM CEM supply setting:
                     step number from 1 to 5"
                   = COLUMN
END_OBJECT
OBJECT
                   = COLUMN
   NAME
                   = "RESOLUTION"
   DATA TYPE
                  = CHARACTER
   START_BYTE
                  = 75
                   = 4
   BYTES
                  = "N/A"
   FORMAT
                   = "N/A"
   DESCRIPTION
                  = "SPM resolution setting:
                      low or high"
                   = COLUMN
END OBJECT
OBJECT
                   = COLUMN
                  = "ION_CHANNEL"
   NAME
                = CHARACTER
   DATA_TYPE
   START_BYTE
                  = 82
   BYTES
                   = 8
   FORMAT
                   = "N/A"
                   = "N/A"
   UNTT
   DESCRIPTION
                   = "Ion channel status:
                      Both_off
                      Ion1
                      Ion2
                      Both_on"
END_OBJECT
                  = COLUMN
OBJECT
                   = COLUMN
                  = "EVEN_ODD"
   NAME
                  = CHARACTER
   DATA_TYPE
                   = 93
   START_BYTE
                   = 8
   BYTES
   FORMAT
                   = "N/A"
                   = "N/A"
   UNIT
   DESCRIPTION
                   = "Indicates whether all energies
                    are transmitted (64 for full resolution and
                    32 for low resolution) or even/odd energies
                    alternatively. Takes the values:
                      even_odd or full"
END_OBJECT
                   = COLUMN
```



Document No. Issue/Rev. No. Date

RO-ROL-ROMAP-EAICD 001 / 003 17-March-09

```
/* Add index and type columns
                                                            */
      Index column : measurement number
       Type column : measurement type (I1CRTA or I2CRTA)
OBJECT
                 = COLUMN
   NAME
                   = "INDEX"
   DATA_TYPE
                   = INTEGER
                  = 103
   START_BYTE
                  = 5
                  = "I5"
   FORMAT
                   = "N/A"
   UNIT
   DESCRIPTION
                  = "Measurement index"
                 = COLUMN
END_OBJECT
OBJECT
                 = COLUMN
   NAME
                  = "TYPE"
   DATA_TYPE
                  = CHARACTER
                  = 110
   START_BYTE
                  = 6
   BYTES
                   = "N/A"
   FORMAT
   UNIT
                   = "N/A"
                   = "Measurement type (I1CRTA or I2CRTA)"
   DESCRIPTION
END_OBJECT
                 = COLUMN
OBJECT
                  = COLUMN
   NAME
                   = "ANGLE_BIN"
                 = INTEGER
   DATA_TYPE
   START_BYTE
                  = 118
   BYTES
                   = "I2"
   FORMAT
                  = "N/A"
   DESCRIPTION
                  = "Elevation step number"
END_OBJECT
                   = COLUMN
OBJECT
                   = COLUMN
                   = "CURRENT"
   NAME
   DATA_TYPE
                  = INTEGER
   START_BYTE
                  = 121
   BYTES
                   = 6
   FORMAT
                   = "I6"
                   = "N/A"
   UNIT
   DESCRIPTION
                  = "Sum of currents for energy steps 0 to 31
                      Or 0 to 63"
END OBJECT
                   = COLUMN
OBJECT
                   = COLUMN
                   = "OVERFLOW FLAG"
   NAME
                  = CHARACTER
   DATA_TYPE
   START_BYTE
                   = 129
   BYTES
                   = 64
                   = "N/A"
   FORMAT
                   = "N/A"
   UNIT
   DESCRIPTION
                   = "String of 64 characters; each character corresponds
                      to a step of energy and may take one of the following
                      values :
                               0 : No overflow
                                1 : Overflow
                      In low resolution the 32 last characters are unused
                      and set to blank "
END OBJECT
                   = COLUMN
```



Document No. Issue/Rev. No.

RO-ROL-ROMAP-EAICD

Issue/Rev. No. 001 / 003 Date 17-March-09

Page 59

4.3.2.4.7 Faraday cup current-energy distribution

FC TABLE object for PAR mode

```
OBJECT
                          = ROMAP_SPM_PAR_FC_TABLE
                           = ROMAP_SPM_PAR_FC
    NAME
     INTERCHANGE_FORMAT
                           = ASCII
    ROWS
                          = 54
     COLUMNS
                           = 12
     ROW_BYTES
                           = 119
     ^STRUCTURE
                           = "ROMAP_SPM_FC.FMT"
END_OBJECT
                           = ROMAP_SPM_PAR_FC_TABLE
```

FC TABLE object for RAW mode

```
OBJECT
                          = ROMAP_SPM_RAW_FC_TABLE
   NAME
                          = ROMAP_SPM_RAW_FC
    INTERCHANGE_FORMAT
                          = ASCII
   ROWS
                          = 272
    COLUMNS
                          = 12
    ROW_BYTES
                          = 119
    ^STRUCTURE
                          = "ROMAP_SPM_FC.FMT"
END_OBJECT
                          = ROMAP_SPM_RAW_FC_TABLE
```

The structure of the TABLE object is described in the file ROMAP_SPM_FC.FMT as follows:

```
Contents of format file "ROMAP_SPM_FC.FMT"
/*
                                                                    * /
     Faraday cup current-energy distribution
                                           (Level 2)
/* Include the HEADER at the beginning of each measurement
OBJECT
                   = COLUMN
                  = "UTC"
   DATA_TYPE
                   = TIME
   START_BYTE
   BYTES
                    = 23
   DESCRIPTION
                    = "This column represents the UTC
                      Of the SPM spectrum in PDS standard format
                      YYYY-MM-DDThh:mm:ss.sss"
END_OBJECT
                    = COLUMN
OBJECT
                   = COLUMN
   NAME
                  = "OBT"
   DATA_TYPE
                  = ASCII_REAL
   START_BYTE
                   = 25
                  = 15
   BYTES
   UNIT
                  = SECOND
   FORMAT
                   = "F15.5"
   DESCRIPTION
                   = "ROMAP 4 bytes counter representing the measurement
                      time synchronized with Lander On Board Time.
                      The time resolution is 0.03125 s"
END_OBJECT
                 = COLUMN
OBJECT
                   = COLUMN
   NAME
                   = "MODE"
   DATA_TYPE
                  = CHARACTER
   START_BYTE
                  = 42
   BYTES
                   = 9
   FORMAT
                   = "N/A"
                   = "N/A"
   UNIT
                  = "SPM mode:
   DESCRIPTION
                     raw or parameter"
                  = COLUMN
END_OBJECT
```



BYTES

FORMAT

ROMAP EAICD

Document No. Issue/Rev. No.

RO-ROL-ROMAP-EAICD 001 / 003

```
OBJECT = COLUMN
NAME = "EXPOSITION_TIME"
DATA_TYPE = CHARACTER
START_BYTE = 54
```

UNIT = "N/A"

DESCRIPTION = "SPM exposition time setting:

short or long"

= 5

= "N/A"

END_OBJECT = COLUMN

OBJECT = COLUMN

NAME = "CALIBRATION"

DATA_TYPE = CHARACTER

START_BYTE = 62 BYTES = 8 FORMAT = "N/A" UNIT = "N/A"

DESCRIPTION = "SPM calibration status: active or inactive"

END_OBJECT = COLUMN

OBJECT = COLUMN
NAME = "CEM_SUPPLY"
DATA_TYPE = ASCII_INTEGER

START_BYTE = 72 BYTES = 1 FORMAT = "I1" UNIT = "N/A"

DESCRIPTION = "SPM CEM supply setting: step number from 1 to 5"

END_OBJECT = COLUMN

OBJECT = COLUMN
NAME = "RESOLUTION"
DATA_TYPE = CHARACTER
START BYTE = 75

DESCRIPTION = "SPM resolution setting:

low or high"

END_OBJECT = COLUMN

OBJECT = COLUMN

NAME = "ION_CHANNEL" DATA_TYPE = CHARACTER

START_BYTE = 82 BYTES = 8 FORMAT = "N/A" UNIT = "N/A"

DESCRIPTION = "Ion channel status:

Both_off Ion1 Ion2 Both_on"

END_OBJECT = COLUMN

OBJECT = COLUMN

NAME = "EVEN_ODD"

DATA_TYPE = CHARACTER

START_BYTE = 93
BYTES = 8
FORMAT = "N/A"
UNIT = "N/A"

DESCRIPTION = "Indicates whether all energies

are transmitted (64 for full resolution and



Document No. Issue/Rev. No.

RO-ROL-ROMAP-EAICD

Issue/Rev. No. 001 / 003 Date 17-March-09

Page 6

```
32 for low resolution) or even/odd energies
                  alternatively. Takes the values:
                    even_odd or full"
END_OBJECT
                 = COLUMN
/* ********************************
/* Add index column
                                                      * /
      Index column : measurement number
     ************
OBJECT
               = COLUMN
                 = "INDEX"
   DATA_TYPE
                = INTEGER
   START_BYTE
                = 103
   BYTES
                 = "I5"
   FORMAT
   UNIT
                 = "N/A"
                 = "Measurement index"
   DESCRIPTION
END_OBJECT
               = COLUMN
OBJECT
                 = COLUMN
   NAME
                = "ENERGY_BIN"
   DATA_TYPE
                 = INTEGER
   START_BYTE
                 = 109
                 = 2
   BYTES
                 = "I2"
   FORMAT
                 = "N/A"
   UNIT
                 = "Energy bin number"
   DESCRIPTION
END_OBJECT
                 = COLUMN
OBJECT
                 = COLUMN
                 = "CURRENT"
   DATA_TYPE
                 = INTEGER
   START_BYTE
                 = 112
   BYTES
                 = 6
   FORMAT
                 = "I6"
                 = "ADC UNITS"
   UNIT
                = "Faraday cup Current "
   DESCRIPTION
END_OBJECT
                 = COLUMN
```

4.3.2.4.8 Electron spectrum (count-energy distribution)

Electron spectrum TABLE object for PAR mode.

```
OBJECT
                         = ROMAP_SPM_PAR_ELEC_TABLE
                         = ROMAP_SPM_PAR_ELEC
   NAME
    INTERCHANGE_FORMAT
                         = ASCII
                         = 96
   ROWS
   COLUMNS
                         = 12
   ROW_BYTES
                         = 119
    ^STRUCTURE
                         = "ROMAP_SPM_ELEC.FMT"
                          = ROMAP_SPM_PAR_ELEC_TABLE
END OBJECT
```

Electron spectrum TABLE object for RAW mode.

```
OBJECT = ROMAP_SPM_RAW_ELEC_TABLE

NAME = ROMAP_SPM_RAW_ELEC
INTERCHANGE_FORMAT = ASCII

ROWS = 256
COLUMNS = 12
ROW_BYTES = 119
^STRUCTURE = "ROMAP_SPM_ELEC.FMT"
END_OBJECT = ROMAP_SPM_RAW_ELEC_TABLE
```

The structure of the TABLE object is described in the file ROMAP_SPM_ELEC.FMT as follows:



Document No. Issue/Rev. No.

Date

RO-ROL-ROMAP-EAICD 001 / 003 17-March-09

```
Contents of format file "ROMAP_SPM_ELEC.FMT"
/*
         Electron spectrum (count-energy distribution) (Level 2)
                                                                  * /
/* Include the HEADER at the beginning of each measurement
OBJECT
                   = COLUMN
                  = "UTC"
   DATA_TYPE
                   = TIME
   START_BYTE
                   = 1
   BYTES
                   = 23
   DESCRIPTION
                   = "This column represents the UTC
                      Of the SPM spectrum in PDS standard format
                      YYYY-MM-DDThh:mm:ss.sss"
END_OBJECT
                   = COLUMN
OBJECT
                  = COLUMN
                 = "OBT"
                 = ASCII_REAL
   DATA_TYPE
   START_BYTE
                  = 25
                  = 15
   BYTES
   UNIT
                  = SECOND
   FORMAT
                  = "F15.5"
                  = "ROMAP 4 bytes counter representing the measurement
   DESCRIPTION
                     time synchronized with Lander On Board Time.
                     The time resolution is 0.03125 \text{ s}"
END_OBJECT
               = COLUMN
OBJECT
                 = COLUMN
                  = "MODE"
   NAME
                 = CHARACTER
   DATA_TYPE
   START_BYTE
                 = 42
                  = 9
   BYTES
   FORMAT
                  = "N/A"
                  = "N/A"
   UNIT
   DESCRIPTION
                 = "SPM mode:
                     raw or parameter"
                  = COLUMN
END_OBJECT
OBJECT
                  = COLUMN
   NAME
                  = "EXPOSITION_TIME"
                 = CHARACTER
   DATA TYPE
   START_BYTE
                 = 54
   BYTES
                  = 5
                  = "N/A"
   FORMAT
                  = "N/A"
   DESCRIPTION
                 = "SPM exposition time setting:
                     short or long"
                  = COLUMN
END_OBJECT
OBJECT
                  = COLUMN
                  = "CALIBRATION"
   NAME
                 = CHARACTER
   DATA_TYPE
   START_BYTE
                  = 62
                  = 8
   BYTES
   FORMAT
                  = "N/A"
                  = "N/A"
   UNIT
               = "SPM calibration status:
   DESCRIPTION
                    active or inactive"
                  = COLUMN
END_OBJECT
OBJECT
                  = COLUMN
   NAME
                 = "CEM_SUPPLY"
   DATA_TYPE
                = ASCII_INTEGER
   START_BYTE
                  = 72
```



Document No. Issue/Rev. No.

Date

RO-ROL-ROMAP-EAICD 001 / 003 17-March-09

```
BYTES
                 = "I1"
   FORMAT
                 = "N/A"
   DESCRIPTION
                = "SPM CEM supply setting:
                   step number from 1 to 5"
                = COLUMN
END OBJECT
OBJECT
                 = COLUMN
                = "RESOLUTION"
   NAME
   DATA_TYPE
               = CHARACTER
                = 75
   START_BYTE
                 = 4
   BYTES
                = "N/A"
   FORMAT
                 = "N/A"
   UNIT
   DESCRIPTION
                = "SPM resolution setting:
                   low or high"
END_OBJECT
                = COLUMN
OBJECT
                = COLUMN
              = "ION_CHANNEL"
= CHARACTER
   DATA_TYPE
   START_BYTE
                 = 82
                = 8
   BYTES
   FORMAT
                = "N/A"
   UNIT
                 = "N/A"
                 = "Ion channel status:
   DESCRIPTION
                   Both_off
                    Ion1
                    Ion2
                   Both_on"
END_OBJECT
                 = COLUMN
OBJECT
                = COLUMN
                = "EVEN_ODD"
               = CHARACTER
   DATA_TYPE
   START_BYTE
                 = 93
   BYTES
                 = 8
   FORMAT
                 = "N/A"
                 = "N/A"
   UNIT
                 = "Indicates whether all energies
   DESCRIPTION
                  are transmitted (64 for full resolution and
                  32 for low resolution) or even/odd energies
                  alternatively. Takes the values:
                   even_odd or full"
END_OBJECT
                 = COLUMN
/* Add index column
                                                     * /
     Index column : measurement number
OBJECT
               = COLUMN
                = "INDEX"
   NAME
   DATA_TYPE
                = INTEGER
   START_BYTE
                = 103
   BYTES
                 = 5
                 = "I5"
   FORMAT
   UNIT
                = "N/A"
                = "Measurement index"
   DESCRIPTION
END_OBJECT
               = COLUMN
OBJECT
                = COLUMN
              = "ENERGY_BIN"
= INTEGER
   NAME
   DATA_TYPE
   START_BYTE
                 = 109
```



Document No. RO-ROL-ROMAP-EAICD

Issue/Rev. No. 001 / 003 Date 17-March-09

Page 64

```
BYTES
                     = "I2"
   FORMAT
                     = "N/A"
   UNIT
   DESCRIPTION
                     = "Energy bin number"
END_OBJECT
                     = COLUMN
OBJECT
                     = COLUMN
   NAME
                     = "COUNTS"
   DATA_TYPE
                     = INTEGER
   START_BYTE
                     = 112
   BYTES
                     = 6
   FORMAT
                     = "I6"
   UNIT
                     = "ADC UNITS"
   DESCRIPTION
                     = "Electron counts"
END_OBJECT
                     = COLUMN
```

4.3.2.5 Description of Instrument

The description of the instrument is done in above and as a brief overview in the INST.CAT catalog file.

4.3.3 Housekeeping Edited Data Product Design (Level 2)

4.3.3.1 File Characteristics Data Elements

The PDS file characteristic data elements for ROMAP HK edited data (level 2) are:

```
RECORD_TYPE = FIXED_LENGTH
RECORD_BYTES
FILE_RECORDS
LABEL_RECORDS
```

4.3.3.2 Data Object Pointers Identification Data Elements

The ROMAP HK edited data are organized as ASCII tables. The data object pointers (^TABLE) reference TAB files.

4.3.3.3 Instrument and Detector Descriptive Data Elements

4.3.3.4 Data Object Definition

Each TAB file contains a 16 columns table with the uncalibrated HK data (ADC units).

```
OBJECT = TABLE

NAME = "ROMAP_RAWHK_TABLE"

INTERCHANGE_FORMAT = ASCII

ROWS = COLUMNS = 8

ROW_BYTES = 153

^STRUCTURE = "ROMAP_RAWHK.FMT"

END_OBJECT = TABLE
```

The structure of the TABLE object is described in the file ROMAP_RAWHK.FMT as follows:

```
/* Contents of format file "ROMAP_RAWHK.FMT" (Uncalibrated HK data) */
```



Document No. Issue/Rev. No.

Date

RO-ROL-ROMAP-EAICD 001 / 003 17-March-09

```
OBJECT
                       = COLUMN
                       = "UTC"
    NAME
    DATA_TYPE
                      = TIME
    START_BYTE
                      = 1
    BYTES
                       = 23
    DESCRIPTION
                       = "This column represents the UTC
                          Of the HK parameters set in PDS standard format
                          YYYY-MM-DDThh:mm:ss.sss"
 END_OBJECT
                       = COLUMN
OBJECT
                      = COLUMN
                      = "OBT"
    NAME
                      = ASCII_REAL
    DATA_TYPE
    START_BYTE
                      = 25
                      = 15
    BYTES
    UNIT
                      = SECOND
    FORMAT
                     = "F15.5"
                      = "ROMAP 4 bytes counter representing the measurement
    DESCRIPTION
                         time synchronized with Lander On Board Time.
                         The time resolution is 0.03125 \text{ s"}
END_OBJECT
                      = COLUMN
OBJECT
                      = COLUMN
   NAME
                     = "CONTROLLER STATUS"
                     = CHARACTER
    DATA_TYPE
    START_BYTE
                      = 42
    BYTES
                      = 4
    FORMAT
                      = "N/A"
                      = "N/A"
    UNIT
    DESCRIPTION
                      = " Controller Status Bits in Hexadecimal Format :
                       Bit
                                                   Description
                               Status flag : Instrument Mode was loaded
                       0
                                              at power-up from TC-Buffer
                               Status flag : MAG setting was loaded from
                       1
                                              TC-Buffer
                               Error flag : read TC-Buffer error at power-up
                       3
                               Error flag : write BRAM error; cleared after
                       4
                                              successfully writing BRAM
                               Error flag : TC-Buffer content error
                       5
                                             (illegal checksum)
                               Error flag : SPM Ion 1 counter overflow occurred
                       6
                                             (cleared after displaying SPM
                                              overflow error flag in HK data)
                       7
                               Error flag : SPM Ion 2 counter overflow occurred
                                             (cleared after displaying SPM
                                              overflow errorflag in HK data)
                       8
                               Error flag : SPM Electron counter overflow
                                             occurred (cleared after displaying
                                             SPM overflow error flag in HK data)
                               Status flag : Penning pressure sensor on/off
Status flag : Pirani pressure sensor on/off
                       9
                      10
                               Status flag : DUMMY FPGA output on/off
                      11
                      12..13
                               Not used
                      14..15
                               Status flags: IO, II identify instrument mode
                         If one of the bits 0 \ldots 5 is set once, it stays active
                         until the instrument is switched off.'
END_OBJECT
                      = COLUMN
OBJECT
                      = COLUMN
                     = "LAST RECEIVED TC (WORD 1)"
    NAME
    DATA_TYPE
                     = CHARACTER
    START_BYTE
                     = 49
    BYTES
                      = 4
```



Document No. RO-ROL-ROMAP-EAICD Issue/Rev. No. 001 / 003

Issue/Rev. No. 001 / 003 Date 17-March-09

```
FORMAT
                    = "N/A"
                    = "N/A"
    UNIT
                  = "N/A"
= "Last received TC (word 1) in Hexadecimal Format"
   DESCRIPTION
                    = COLUMN
END_OBJECT
OBJECT
                   = COLUMN
                    = "LAST RECEIVED TC (WORD 2)"
   NAME
    DATA_TYPE
                    = CHARACTER
    START_BYTE
                    = 56
                    = 4
                    = "N/A"
    FORMAT
                    = "N/A"
    UNIT
   DESCRIPTION = "Last received TC (word 2 )in Hexadecimal Format"
END_OBJECT
                    = COLUMN
OBJECT
                    = COLUMN
   NAME
                    = "POWER CONSUMPTION"
                 = ASCII_INTEGER
    DATA_TYPE
                    = 62
    START_BYTE
                    = 6
   BYTES
                    = "I6"
   FORMAT
    UNIT
                    = "ADC_COUNTS"
    DESCRIPTION
                   = "Overall instrument power consumption
                      P = N * 76.3E-3 * 4 [mW]"
END_OBJECT
                    = COLUMN
OBJECT
                    = COLUMN
                    = "+5V CURRENT"
   NAME
   START_BYTE
                    = ASCII_INTEGER
                   = 69
    BYTES
                    = 6
                    = "I6"
    FORMAT
                    = "ADC_COUNTS"
    UNIT
   DESCRIPTION = "+5V current
                      I = N * 76.3E-3 * 0.5 [mA]"
END_OBJECT
                    = COLUMN
OBJECT
                    = COLUMN
                    = "-5V CURRENT"
   NAME
   DATA_TYPE = "-5V CURRENT"

= ASCII_INTEGER

START_BYTE = 76
    BYTES
                    = 6
    FORMAT
                    = "I6"
                    = "ADC_COUNTS"
    UNIT
                   = "-5V current
   DESCRIPTION
                       I = N * 76.3E-3 * 0.05 [mA]"
                    = COLUMN
END OBJECT
OBJECT
                    = COLUMN
   NAME
                    = "ELECTRONICS TEMPERATURE"
    DATA_TYPE
                    = ASCII_INTEGER
    START_BYTE
                    = 83
    BYTES
                    = 6
                    = "I6"
   FORMAT
                    = "ADC_COUNTS"
    UNIT
   DESCRIPTION
                   = "electronics temperature
                       T = (N * 76.3E-6 - 0.535) * 472.9 [°C]"
END_OBJECT
                    = COLUMN
OBJECT
                    = COLUMN
                    = "+28V CURRENT"
   NAME
    DATA_TYPE
                   = ASCII_INTEGER
                    = 90
    START_BYTE
   BYTES
                    = 6
   FORMAT
                    = "I6"
                    = "ADC_COUNTS"
   UNTT
                = "+28V current
    DESCRIPTION
```



Document No. Issue/Rev. No. Date

RO-ROL-ROMAP-EAICD 001 / 003

17-March-09

```
I = N * 76.3E-3 * 0.025 [mA]
                    = COLUMN
END_OBJECT
OBJECT
                    = COLUMN
                    = "SPM HV STATUS 1"
   NAME
                   = CHARACTER
   DATA TYPE
                    = 98
   START_BYTE
   BYTES
                    = 4
                    = "N/A"
   FORMAT
   UNIT
                    = "N/A"
   DESCRIPTION
                    = "SPM HV status 1 in Hexadecimal Format"
END_OBJECT
                    = COLUMN
OBJECT
                    = COLUMN
   NAME
                    = "SPM HV STATUS 2"
   DATA_TYPE
                    = CHARACTER
   START_BYTE
                    = 105
                    = 4
= "N/A"
   BYTES
   FORMAT
                    = "N/A"
                    = "SPM HV status 2 in Hexadecimal Format"
   DESCRIPTION
END_OBJECT
                    = COLUMN
OBJECT
                    = COLUMN
   NAME
                    = "SPM HV STATUS 3"
   DATA_TYPE
                    = CHARACTER
   START_BYTE
                    = 112
   BYTES
                    = 4
                    = "N/A"
   FORMAT
                    = "N/A"
   UNTT
   DESCRIPTION
                    = "SPM HV status 3 in Hexadecimal Format"
                    = COLUMN
END_OBJECT
OBJECT
                    = COLUMN
                    = "SPM HV STATUS 4"
   NAME
   DATA_TYPE
                    = CHARACTER
   START_BYTE
                    = 119
   BYTES
                    = 4
                    = "N/A"
   FORMAT
                    = "N/A"
   UNTT
                   = "SPM HV status 4 in Hexadecimal Format"
   DESCRIPTION
END_OBJECT
                    = COLUMN
OBJECT
                    = COLUMN
                    = "PENNING PRESSURE"
   NAME
   DATA_TYPE
                    = ASCII_INTEGER
                   = 125
   START_BYTE
   BYTES
                    = 6
   FORMAT
                    = "I6"
                    = "ADC_COUNTS"
   UNIT
                    = "Penning pressure"
   DESCRIPTION
                    = COLUMN
END_OBJECT
OBJECT
                    = COLUMN
   NAME
                    = "PIRANI PRESSURE"
   DATA_TYPE
                    = ASCII_INTEGER
   START_BYTE
                    = 132
   BYTES
                    = 6
   FORMAT
                    = "I6"
                    = "ADC_COUNTS"
   UNTT
                   = "Pirani pressure"
   DESCRIPTION
                    = COLUMN
END OBJECT
OBJECT
                    = COLUMN
                    = "PROM CHECKSUM"
   NAME
   DATA_TYPE
                    = CHARACTER
```



Document No. Issue/Rev. No.

Date

RO-ROL-ROMAP-EAICD 001 / 003

17-March-09

Page 68

```
START_BYTE
                     = 140
   BYTES
                     = 4
                     = "N/A"
   FORMAT
                     = "N/A"
   UNTT
   DESCRIPTION
                     = "PROM checksum (computed at power-up)
                        in Hexadecimal Format"
END OBJECT
                     = COLUMN
OBJECT
                     = COLUMN
                     = "INSTRUMENT ERROR FLAGS"
   NAME
                     = CHARACTER
   DATA_TYPE
   START_BYTE
                     = 147
   BYTES
                     = 4
                     = "N/A"
   FORMAT
   UNIT
                     = "N/A"
   DESCRIPTION
                     = " Instrument Error Flags in Hexadecimal Format :
                      Bit
                                        Description
                              Command overflow (a TC was received before the
                                                 former was processed)
                              CDMS illegal word count
                              CDMS message error
                      2
                      3
                              General CDMS receiving error
                      4
                              General CDMS transmission error
                      5
                              Wrong telecommand received
                      6
                              CDMS request overflow (a CDMS request occurs
                                            before the former was processed)
                      7
                              Frame buffer overflow
                              MAG vector sampling overflow
                      8
                      9
                              CDMS error code word received
                     10
                              CDMS checksum error
                     11
                              checksum error in received CDMS SST word
                     12
                              SPM counter overflow
                              ADC sampling overflow
                     13
                              SPM transmission overflow
                     14
                     15
                              SPM setup error"
```

4.3.3.5 Description of Instrument

END_OBJECT

The description of the instrument is done in above and as a brief overview in the INST.CAT catalog file.

4.3.4 Magnetometer Science calibrated Data Product Design (Level 3)

There are two kinds of calibrated science data for the ROMAP MAG instrument, draft calibrated and calibrated. The draft calibration refers to that data are in physical units (like nanoTesla), scaled, rotated into different coordinates and preliminary offsets subtracted. The different frames are Magnetometer, Lander, Orbiter and Ecliptic J2000. Level 3 contains draft calibrated MAG data.

4.3.4.1 File Characteristics Data Elements

= COLUMN

The PDS file characteristic data elements for ROMAP MAG science calibrated data are:

```
RECORD_TYPE = FIXED_LENGTH
RECORD_BYTES = 119
FILE_RECORDS
LABEL_RECORDS
```

4.3.4.2 Data Object Pointers Identification Data Elements

The ROMAP MAG SC calibrated data are organized as ASCII tables. The data object pointers (^TABLE) reference TAB files.



Document No. RO-ROL-ROMAP-EAICD

Issue/Rev. No. 001 / 003 Date 17-March-09

Page 69

4.3.4.3 Instrument and Detector Descriptive Data Elements

The following data identification elements provide additional information about the ROMAP-MAG data products.

```
= "ROSETTA-LANDER"
INSTRUMENT_HOST_NAME
INSTRUMENT_HOST_ID
                         = RL
INSTRUMENT ID
                         = ROMAP
INSTRUMENT_NAME
                         = "ROSETTA LANDER MAGNETOMETER AND PLASMA MONITOR"
INSTRUMENT_TYPE
                         = {"FLUXGATE MAGNETOMETER", "ELECTROSTATIC ANALYZER",
                              "FARADAY CUP" }
DETECTOR_ID
                         = MAG
INSTRUMENT_MODE_ID
                         = "N/A"
                         = "N/A"
INSTRUMENT_MODE_DESC
```

4.3.4.4 Data Object Definition

4.3.4.4.1 Level A data object definition (draft calibrated in instrument coordinates)

Each TAB file contains an eight columns table with the magnetic field and the spacecraft position.

```
OBJECT = TABLE

NAME = "ROMAP_MAG_CALSCA_TABLE"

INTERCHANGE_FORMAT = ASCII

ROWS = 
COLUMNS = 8

ROW_BYTES = 119

^STRUCTURE = "ROMAP_MAG_CALSCA.FMT"

END_OBJECT = TABLE
```

The structure of the TABLE object is described in the file ROMAP_MAG_CALSCA.FMT as follows:

```
Contents of format file
                                         "ROMAP_MAG_CALSCA.FMT"
     Level A data object definition :
                                                                            * /
     draft calibrated in instrument coordinates
OBJECT
                      = COLUMN
   NAME
                      = "UTC"
   DATA_TYPE
                      = TIME
   START_BYTE
                      = 1
   BYTES
                      = 23
   DESCRIPTION
                      = "This column represents the UTC
                         Of the magnetic field vector in PDS standard format
                         YYYY-MM-DDThh:mm:ss.sss"
END OBJECT
                      = COLUMN
OBJECT
                     = COLUMN
   NAME
                     = "OBT"
   DATA_TYPE
                     = ASCII_REAL
                     = 25
   START_BYTE
   BYTES
                     = 15
   UNIT
                     = SECOND
   FORMAT
                     = "F15.5"
   DESCRIPTION
                     = "ROMAP 4 bytes counter representing the measurement
                        time synchronized with Lander On Board Time.
                        The time resolution is 0.03125 s"
END_OBJECT
                     = COLUMN
OBJECT
                     = COLUMN
   NAME
                     = "POS_X"
   DATA_TYPE
                    = ASCII_REAL
   START_BYTE
                    = 41
   BYTES
                     = 16
```



Document No. RO-ROL-ROMAP-EAICD

Issue/Rev. No. 001 / 003 Date 17-March-09

Page 70

```
FORMAT
                     = "F16.3"
                     = KILOMETER
    UNIT
   DESCRIPTION
                     = "X component of the Spacecraft (Lander) position,
                        ECLIPJ2000 coordinates"
END_OBJECT
                     = COLUMN
OBJECT
                     = COLUMN
   NAME
                     = "POS_Y"
                    = ASCII_REAL
   DATA_TYPE
   START_BYTE
                    = 58
   BYTES
                    = 16
                    = "F16.3"
   FORMAT
   UNIT
                     = KILOMETER
   DESCRIPTION
                    = "Y component of the Spacecraft (Lander) position,
                        ECLIPJ2000 coordinates"
END_OBJECT
                    = COLUMN
OBJECT
                    = COLUMN
   NAME
                     = "POS Z'
                    = ASCII_REAL
   DATA_TYPE
   START_BYTE
                    = 75
   BYTES
                     = 16
                    = "F16.3"
   FORMAT
   UNIT
                    = KILOMETER
   DESCRIPTION
                   = "Z component of the Spacecraft (Lander) position,
                        ECLIPJ2000 coordinates"
END_OBJECT
                     = COLUMN
OBJECT
                     = COLUMN
                    = "BX"
   NAME
   DATA_TYPE
                    = ASCII_REAL
                    = 92
   START_BYTE
                    = 8
   BYTES
   FORMAT
                    = "F8.2"
   TINIT
                     = NANOTESLA
   DESCRIPTION
                     = "Magnetic field X component,
                        draft calibrated, instrument coordinates"
END_OBJECT
                     = COLUMN
OBJECT
                    = COLUMN
                    = "BY"
                    = ASCII_REAL
   DATA_TYPE
   START_BYTE
                     = 101
   BYTES
                     = 8
   FORMAT
                     = "F8.2"
   UNTT
                     = NANOTESLA
                    = "Magnetic field Y component,
   DESCRIPTION
                      draft calibrated, instrument coordinates"
END_OBJECT
                     = COLUMN
OBJECT
                    = COLUMN
   NAME
                     = "BZ"
                     = ASCII_REAL
   DATA_TYPE
                    = 110
   START_BYTE
   BYTES
                    = 8
   FORMAT
                     = "F8.2"
   UNIT
                     = NANOTESLA
   DESCRIPTION
                     = "Magnetic field Z component,
                       draft calibrated, instrument coordinates"
END_OBJECT
                     = COLUMN
```

4.3.4.4.2 Level B data object definition (draft calibrated in Lander coordinates)

Each TAB file contains an eight columns table with the magnetic field and the spacecraft position.

```
OBJECT = TABLE
```

NAME = "ROMAP_MAG_CALSCB_TABLE"



Document No. RO-ROL-ROMAP-EAICD

Issue/Rev. No. 001 / 003 Date 17-March-09

Page 71

INTERCHANGE_FORMAT = ASCII

ROWS =
COLUMNS = 8

ROW_BYTES = 119

^STRUCTURE = "ROMAP_MAG_CALSCB.FMT"

END OBJECT = TABLE

The structure of the TABLE object is described in the file ROMAP_MAG_CALSCB.FMT as follows:

```
Contents of format file "ROMAP_MAG_CALSCB.FMT"
/*
     Level B data object definition :
                                                                            * /
                                                                            * /
     draft calibrated in Lander coordinates
OBJECT
                      = COLUMN
   NAME
                      = "UTC"
   DATA_TYPE
                      = TIME
    START BYTE
                      = 1
                      = 23
   BYTES
   DESCRIPTION
                      = "This column represents the UTC
                         Of the magnetic field vector in PDS standard format
                         YYYY-MM-DDThh:mm:ss.sss"
END OBJECT
                      = COLUMN
OBJECT
                     = COLUMN
                     = "OBT"
   NAME
   DATA_TYPE
                    = ASCII_REAL
   START_BYTE
                     = 25
   BYTES
                     = 15
   UNIT
                     = SECOND
   FORMAT
                     = "F15.5"
   DESCRIPTION
                     = "ROMAP 4 bytes counter representing the measurement
                        time synchronized with Lander On Board Time.
                        The time resolution is 0.03125 s"
END OBJECT
                     = COLUMN
OBJECT
                     = COLUMN
                     = "POS_X"
   NAME
   DATA_TYPE
                     = ASCII_REAL
                     = 41
   START_BYTE
   BYTES
                     = 16
   FORMAT
                     = "F16.3"
   UNIT
                     = KILOMETER
   DESCRIPTION
                     = "X component of the Spacecraft (Lander) position,
                        ECLIPJ2000 coordinates"
END_OBJECT
                     = COLUMN
OBJECT
                     = COLUMN
                     = "POS Y"
   NAME
   DATA_TYPE
                     = ASCII_REAL
   START_BYTE
                     = 58
   BYTES
                     = 16
   FORMAT
                     = "F16.3"
                     = KILOMETER
   UNIT
   DESCRIPTION
                     = "Y component of the Spacecraft (Lander) position,
                        ECLIPJ2000 coordinates"
END_OBJECT
                     = COLUMN
OBJECT
                     = COLUMN
   NAME
                     = "POS Z"
   DATA_TYPE
                    = ASCII_REAL
   START_BYTE
                     = 75
   BYTES
                     = 16
                     = "F16.3"
   FORMAT
                     = KILOMETER
                     = "Z component of the Spacecraft (Lander) position,
   DESCRIPTION
                        ECLIPJ2000 coordinates"
```



Document No. RO-ROL-ROMAP-EAICD Issue/Rev. No. 001 / 003

Issue/Rev. No. 001 / 003 Date 17-March-09

Page 72

```
END_OBJECT
                     = COLUMN
OBJECT
                     = COLUMN
   NAME
                     = "BX"
   DATA_TYPE
                     = ASCII_REAL
   START_BYTE
                    = 92
   BYTES
                     = 8
   FORMAT
                     = "F8.2"
                     = NANOTESLA
   UNTT
   DESCRIPTION
                     = "Magnetic field X component,
                        draft calibrated, Lander coordinates"
END_OBJECT
                     = COLUMN
OBJECT
                     = COLUMN
   NAME
                     = "BY"
   DATA_TYPE
                     = ASCII_REAL
   START_BYTE
                     = 101
   BYTES
                     = 8
                     = "F8.2"
   FORMAT
   UNIT
                     = NANOTESLA
   DESCRIPTION
                    = "Magnetic field Y component,
                      draft calibrated, Lander coordinates"
END OBJECT
                     = COLUMN
OBJECT
                     = COLUMN
                     = "BZ"
   NAME
                     = ASCII_REAL
   DATA_TYPE
    START_BYTE
                     = 110
   BYTES
                     = 8
                    = "F8.2"
   FORMAT
   UNIT
                     = NANOTESLA
   DESCRIPTION
                     = "Magnetic field Z component,
                       draft calibrated, Lander coordinates"
END_OBJECT
                     = COLUMN
```

4.3.4.4.3 Level C data object definition (draft calibrated in Orbiter coordinates)

Each TAB file contains an eight columns table with the magnetic field and the spacecraft position.

```
OBJECT = TABLE

NAME = "ROMAP_MAG_CALSCC_TABLE"

INTERCHANGE_FORMAT = ASCII

ROWS = 
COLUMNS = 8

ROW_BYTES = 119

^STRUCTURE = "ROMAP_MAG_CALSCC.FMT"

END_OBJECT = TABLE
```

The structure of the TABLE object is described in the file ROMAP_MAG_CALSCC.FMT as follows:

```
Contents of format file "ROMAP_MAG_CALSCC.FMT"
                                                                           */
     Level C data object definition :
      draft calibrated in Orbiter coordinates
OBJECT
                      = COLUMN
                      = "UTC"
   NAME
    DATA_TYPE
                      = TIME
   START_BYTE
                     = 1
   BYTES
                      = 23
   DESCRIPTION
                      = "This column represents the UTC
                        Of the magnetic field vector in PDS standard format
                         YYYY-MM-DDThh:mm:ss.sss"
                      = COLUMN
END_OBJECT
OBJECT
                     = COLUMN
   NAME
                     = "OBT"
```



NAME

= "BZ"

ROMAP EAICD

Document No. RO-ROL-ROMAP-EAICD Issue/Rev. No. 001 / 003

No. 001 / 003 17-March-09

Page 73

Date

```
= ASCII_REAL
   DATA_TYPE
                    = 25
    START_BYTE
                    = 15
   BYTES
                    = SECOND
   UNTT
   FORMAT
                    = "F15.5"
                    = "ROMAP 4 bytes counter representing the measurement
   DESCRIPTION
                       time synchronized with Lander On Board Time.
                        The time resolution is 0.03125 s"
END_OBJECT
                    = COLUMN
OBJECT
                    = COLUMN
   NAME
                    = "POS_X"
                    = ASCII_REAL
   DATA TYPE
                    = 41
   START_BYTE
   BYTES
                    = 16
                    = "F16.3"
   FORMAT
   UNIT
                    = KILOMETER
                   = "X component of the Spacecraft (Lander) position,
   DESCRIPTION
                       ECLIPJ2000 coordinates"
END_OBJECT
                    = COLUMN
OBJECT
                     = COLUMN
                    = "POS Y"
   NAME
   DATA_TYPE
                    = ASCII_REAL
   START_BYTE
                    = 58
   BYTES
                    = 16
                    = "F16.3"
   FORMAT
   UNIT
                    = KILOMETER
   DESCRIPTION
                     = "Y component of the Spacecraft (Lander) position,
                       ECLIPJ2000 coordinates"
END_OBJECT
                    = COLUMN
OBJECT
                    = COLUMN
                    = "POS_Z"
   DATA_TYPE
                    = ASCII_REAL
   START_BYTE
                    = 75
   BYTES
                    = 16
   FORMAT
                    = "F16.3"
   UNIT
                    = KILOMETER
                    = "Z component of the Spacecraft (Lander) position,
   DESCRIPTION
                       ECLIPJ2000 coordinates"
END_OBJECT
                    = COLUMN
OBJECT
                    = COLUMN
   NAME
                    = "BX"
   DATA_TYPE
                    = ASCII_REAL
                    = 92
   START_BYTE
   BYTES
                    = 8
   FORMAT
                    = "F8.2"
   UNIT
                     = NANOTESLA
   DESCRIPTION
                    = "Magnetic field X component,
                       draft calibrated, Orbiter coordinates"
END_OBJECT
                    = COLUMN
OBJECT
                    = COLUMN
   NAME
                    = "BY"
   DATA_TYPE
                    = ASCII_REAL
   START_BYTE
                    = 101
   BYTES
                    = 8
   FORMAT
                    = "F8.2"
                    = NANOTESLA
   UNTT
   DESCRIPTION
                   = "Magnetic field Y component,
                      draft calibrated, Orbiter coordinates"
                    = COLUMN
END_OBJECT
OBJECT
                    = COLUMN
```



Document No. RO-ROL-ROMAP-EAICD

Issue/Rev. No. 001 / 003 Date 17-March-09

Page 74

DATA_TYPE = ASCII_REAL
START_BYTE = 110
BYTES = 8
FORMAT = "F8.2"
UNIT = NANOTESLA

DESCRIPTION = "Magnetic field Z component,

END_OBJECT = COLUMN

4.3.4.4.4 Level D data object definition (draft calibrated in ECLIP J2000 coordinates)

Each TAB file contains an eight columns table with the magnetic field and the spacecraft position.

draft calibrated, Orbiter coordinates"

OBJECT = TABLE

NAME = "ROMAP_MAG_CALSCD_TABLE"

INTERCHANGE_FORMAT = ASCII

ROWS =
COLUMNS = 8

ROW_BYTES = 119

^STRUCTURE = "ROMAP_MAG_CALSCD.FMT"

= 16

BYTES

END_OBJECT = TABLE

The structure of the TABLE object is described in the file ROMAP_MAG_CALSCD.FMT as follows:

```
Contents of format file "ROMAP_MAG_CALSCD.FMT"
      Level D data object definition :
      draft calibrated in ECLIP J2000 coordinates
OBJECT
                     = COLUMN
                     = "UTC"
   NAME
   DATA_TYPE
                     = TIME
   START_BYTE
                     = 1
   BYTES
                     = 23
   DESCRIPTION
                      = "This column represents the UTC
                         Of the magnetic field vector in PDS standard format
                         YYYY-MM-DDThh:mm:ss.sss"
END_OBJECT
                      = COLUMN
OBJECT
                     = COLUMN
   NAME
                     = "OBT"
   DATA TYPE
                     = ASCII REAL
                    = 25
   START_BYTE
                     = 15
   BYTES
   UNTT
                     = SECOND
    FORMAT
                     = "F15.5"
                     = "ROMAP 4 bytes counter representing the measurement
   DESCRIPTION
                        time synchronized with Lander On Board Time.
                        The time resolution is 0.03125 s"
END_OBJECT
                     = COLUMN
OBJECT
                     = COLUMN
   NAME
                     = "POS_X"
   DATA_TYPE
                    = ASCII_REAL
   START_BYTE
                     = 41
   BYTES
                     = 16
                     = "F16.3"
   FORMAT
                     = KILOMETER
   DESCRIPTION
                     = "X component of the Spacecraft (Lander) position,
                        ECLIPJ2000 coordinates"
END_OBJECT
                     = COLUMN
OBJECT
                     = COLUMN
                     = "POS_Y"
   NAME
    DATA_TYPE
                     = ASCII_REAL
   START_BYTE
                     = 58
```



Document No. RO-ROL-ROMAP-EAICD

Issue/Rev. No. 001 / 003 Date 17-March-09

Page 75

```
FORMAT
                     = "F16.3"
   UNIT
                     = KILOMETER
   DESCRIPTION
                     = "Y component of the Spacecraft (Lander) position,
                        ECLIPJ2000 coordinates'
END_OBJECT
                     = COLUMN
OBJECT
                     = COLUMN
   NAME
                     = "POS_Z"
   DATA_TYPE
                     = ASCII_REAL
   START_BYTE
                     = 75
   BYTES
                     = 16
                     = "F16.3"
   FORMAT
   UNIT
                     = KILOMETER
   DESCRIPTION
                     = "Z component of the Spacecraft (Lander) position,
                        ECLIPJ2000 coordinates"
END_OBJECT
                     = COLUMN
OBJECT
                     = COLUMN
                     = "BX"
   NAME
                     = ASCII_REAL
   DATA_TYPE
   START_BYTE
                     = 92
   BYTES
                     = 8
                     = "F8.2"
   FORMAT
   UNIT
                     = NANOTESLA
   DESCRIPTION
                    = "Magnetic field X component,
                        draft calibrated, ECLIPJ2000 coordinates"
END_OBJECT
                     = COLUMN
OBJECT
                     = COLUMN
                    = "BY"
   NAME
   DATA_TYPE
                    = ASCII_REAL
   START_BYTE
                     = 101
                     = 8
   BYTES
   FORMAT
                     = "F8.2"
                     = NANOTESLA
   TINIT
   DESCRIPTION
                     = "Magnetic field Y component,
                       draft calibrated, ECLIPJ2000 coordinates"
END_OBJECT
                     = COLUMN
OBJECT
                     = COLUMN
                     = "BZ"
   NAME
                     = ASCII_REAL
   DATA_TYPE
   START_BYTE
                     = 110
   BYTES
                     = 8
   FORMAT
                     = "F8.2"
   UNTT
                     = NANOTESLA
                    = "Magnetic field Z component,
   DESCRIPTION
                       draft calibrated, ECLIPJ2000 coordinates"
END OBJECT
```

4.3.4.5 Description of Instrument

The description of the instrument is done in above and as a brief overview in the INST.CAT catalog file.

4.3.5 Simple Plasma Monitor Science Draft Calibrated Data Product Design (Level 3)

We understand by draft calibrated data energy and angle distributions in cm⁻²s⁻¹, ion currents in ADC units (signed 16 integers, no physical values since the CEM amplifications are not clear), Faraday cup currents in cm⁻², energy in eV and angle (elevation) in degrees. The energy tables and the correspondences between step numbers and energy and between step numbers and angle (elevation) is given in the following tables (Table 4-1, Table 4-2).



Document No.

RO-ROL-ROMAP-EAICD

Issue/Rev. No. 001 / 003 Date 17-March-09

Page 76

Step No	0	1	2	3	4	5	6	7	8	9	10	11	12	13	14	15
Ion1/2 (deg)	-52	-47	-41	-34	-27	-21	-16	-11	-6	0	5	10	15	20	25	31

Table 4-1 Correspondence between step number and elevation

Step No "64"	0	1	2	3	4	5	6	7	8	9	10	11
Step No "32"		0		1		2		3		4		5
Ion1/2 (eV)	38.6	42.6	46.6	50.6	54.6	59.9	65.3	70.6	77.3	83.9	90.6	98.6
Electron (eV)	0.35	0.42	0.49	0.56	0.63	0.7	0.84	0.98	1.12	1.3	1.47	1.75

Step No "64"	12	13	14	15	16	17	18	19	20	21	22	23
Step No "32"		6		7		8		9		10		11
Ion1/2 (eV)	107	117	127	138	150	163	178	194	211	230	250	271
Electron (eV)	2.03	2.38	2.74	3.16	3.72	4.28	4.98	5.82	6.73	7.79	9.05	10.5

Step No "64"	24	25	26	27	28	29	30	31	32	33	34	35
Step No "32"		12		13		14		15		16		17
Ion1/2 (eV)	295	321	350	381	414	450	490	533	580	640	700	760
Electron (eV)	12.3	14.2	16.5	19.2	22.3	25.9	30.1	34.9	41.0	47.4	54.7	63.1

Step No "64"	36	37	38	39	40	41	42	43	44	45	46	47
Step No "32"		18		19		20		21		22		23
Ion1/2 (eV)	820	900	980	1060	1160	1260	1360	1480	1620	1760	1920	2080
Electron (eV)	73.7	86.3	100	116	135	156	181	211	245	284	330	383

Step No "64"	48	49	50	51	52	53	54	55	56	57	58	59
Step No "32"		24		25		26		27		28		29
Ion1/2 (eV)	2260	2460	2680	2920	3180	3460	3760	4080	4440	4820	5260	5720
Electron (eV)	445	517	600	695	810	937	1095	1274	1474	1716	1989	2316

Step No "64"	60	61	62	63
Step No "32"		30		31
Ion1/2 (eV)	6220	6760	7360	8000
Electron (eV)	2684	3115	3621	4210

Step No "64"	0	1	2	3	4	5	6	7	8	9
Step No "32"		0		1		2		3		4
Far.Cup -"lons" (eV)	10.7	12.7	15	17.6	20.8	24.6	29.2	34.6	40.8	48.6
Far.Cup -"Electrons" (eV)	1	2								

Step No "64"	10	11	12	13	14	15	16	17	18	19
Step No "32"		5		6		7		8		9
Far.Cup -"lons" (eV)	57.6	67.8	80.2	95.2	113	133	160	190	224	264

Step No "64"	20	21	22	23	24	25	26	27	28	29
Step No "32"		10		11		12		13		14
Far.Cup -"lons" (eV)	314	370	440	520	614	730	864	1020	1204	1430

Step No "64"	30	31
Step No "32"		15
Far.Cup -"lons" (eV)	1690	2000

Table 4-2 Correspondence between step number and energy

The ROMAP SPM draft calibrated science files have a format similar to the edited (level 2) data, i.e; each file contains data from several measurement cycles. The level 3 files contain in addition detectors orientation in ECLIP J2000 frame.



Document No.

RO-ROL-ROMAP-EAICD

Issue/Rev. No. 001 / 003 Date 17-March-09

Page

One cycle contains the following data (in raw or parameter modes):

Raw mode

SPM header:

- UTC.
- OBT.
- Status of SPM (from HK parameters in SC data frame)
- Orientation of detectors in ECLIPJ2000 (see §2.2.1 for the orientation of sensors relative to S/C)

16 (for different angles) energy distributions (cm⁻²s⁻¹ and current in nA) for lon1 and lon2 sensors,

- 1 energy distribution (current in nA) for Faraday Cup sensors,
- 1 energy distribution (cm⁻²s¹) for Electron sensors

Parameter mode

SPM header (same as for raw mode)

- 1 energy distribution (cm⁻²s¹ and currents in nA) for lon1 and lon2 sensors, 1 angle distributions (cm⁻²s¹ and currents in nA) for lon1 and lon2 sensors,
- 1 energy distribution (current in nA) for Faraday Cup sensors (same format as raw mode),
- 1 energy distribution (cm⁻²s¹) for Electron sensors (same format as raw mode)

The table objects corresponding to the distributions are detailed in the following paragraphs.

4.3.5.1 File Characteristics Data Elements

The PDS file characteristic data elements for ROMAP SPM draft calibrated science data (level 3) are:

```
RECORD TYPE
              = FIXED LENGTH
RECORD_BYTES
FILE_RECORDS
LABEL RECORDS
```

4.3.5.2 Data Object Pointers Identification Data Elements

The ROMAP SPM SC draft calibrated data are organized as ASCII tables. The data object pointers (^TABLE) reference TAB files.

4.3.5.3 Instrument and Detector Descriptive Data Elements

The following data identification elements provide additional information about the ROMAP-SPM data products.

```
INSTRUMENT_HOST_NAME
                          = "ROSETTA-LANDER"
INSTRUMENT HOST ID
                         = RL
INSTRUMENT_ID
                         = ROMAP
INSTRUMENT_NAME
                         = "ROSETTA LANDER MAGNETOMETER AND PLASMA MONITOR"
                          = {"FLUXGATE MAGNETOMETER", "ELECTROSTATIC ANALYZER",
INSTRUMENT_TYPE
                              "FARADAY CUP" }
                          = SPM
DETECTOR ID
INSTRUMENT_MODE_ID
                          = "N/A"
INSTRUMENT_MODE_DESC
                          = "N/A"
```

4.3.5.4 Data Object Definition

Each TAB file contains a header describing the Instrument status and detectors orientation followed by the energy and angle distributions.

Ion spectrum definition (counts-energy-angle distribution), raw mode (channels 1 or 2) 4.3.5.4.1

```
OBJECT
                          = ROMAP_SPM_RAW_ION_CN_TABLE
    NAME
                          = ROMAP_SPM_RAW_ION_CN
```



ROW_BYTES

ROMAP EAICD

Document No. Issue/Rev. No.

RO-ROL-ROMAP-EAICD

Issue/Rev. No. 001 / 003 Date 17-March-09 Page 78

INTERCHANGE_FORMAT = ASCII
ROWS = 32
^STRUCTURE = "ROMAP_SPM_RAWC_ION_CN.FMT"
COLUMNS = 40

END_OBJECT = ROMAP_SPM_RAW_ION_CN_TABLE

= 353

The structure of the TABLE object is described in the file ROMAP SPM RAWC ION CN.FMT as follows:

```
Contents of format file "ROMAP_SPM_RAWC_ION_CN.FMT"
/*
               Ion spectrum definition (Level 3)
                                                                 */
        (I1CNT or I2CNT), raw mode (channels 1 or 2)
/* Include the HEADER at the beginning of each measurement
OBJECT
                  = COLUMN
                   = "UTC"
   NAME
   DATA_TYPE
                   = TIME
   START_BYTE
                   = 1
   BYTES
                   = 23
   DESCRIPTION
                   = "This column represents the UTC
                     Of the SPM spectrum in PDS standard format
                     YYYY-MM-DDThh:mm:ss.sss"
END_OBJECT
                   = COLUMN
OBJECT
                = COLUMN
                  = "OBT"
   NAME
   DATA_TYPE
                  = ASCII_REAL
                 = 25
   START_BYTE
   BYTES
                  = 15
   UNIT
                  = SECOND
                  = "F15.5"
   FORMAT
                  = "ROMAP 4 bytes counter representing the measurement
   DESCRIPTION
                     time synchronized with Lander On Board Time.
                     The time resolution is 0.03125 s"
END_OBJECT
                = COLUMN
OBJECT
                = COLUMN
   NAME
                 = "MODE"
   DATA_TYPE
                 = CHARACTER
   START_BYTE
                  = 42
   BYTES
                  = 9
   FORMAT
                  = "N/A"
                  = "N/A"
   UNIT
   DESCRIPTION
                  = "SPM mode:
                     raw or parameter"
END_OBJECT
                = COLUMN
OBJECT
                = COLUMN
   NAME
                 = "EXPOSITION_TIME"
                  = CHARACTER
   DATA_TYPE
                  = 54
   START_BYTE
                  = 5
   BYTES
   FORMAT
                  = "N/A"
   UNIT
                  = "N/A"
   DESCRIPTION
                  = "SPM exposition time setting:
                    short or long"
END_OBJECT
                = COLUMN
OBJECT
                = COLUMN
   NAME
                  = "CALIBRATION"
   DATA_TYPE
                  = CHARACTER
                  = 62
   START_BYTE
   BYTES
                  = 8
                  = "N/A"
   FORMAT
```



OBJECT

= COLUMN

ROMAP EAICD

Document No. Issue/Rev. No.

Date

RO-ROL-ROMAP-EAICD 001 / 003

17-March-09

```
UNIT
                     = "N/A"
                   = "SPM calibration status:
    DESCRIPTION
                       active or inactive"
                   = COLUMN
END_OBJECT
OBJECT
                   = COLUMN
   NAME
                    = "CEM_SUPPLY"
    DATA_TYPE
                    = ASCII_INTEGER
                    = 72
    START_BYTE
                    = 1
                     = "I1"
    FORMAT
                     = "N/A"
    UNIT
                   = "SPM CEM supply setting:
    DESCRIPTION
                      step number from 1 to 5"
END_OBJECT
                   = COLUMN
OBJECT
                   = COLUMN
                   = "RESOLUTION"
   NAME
   DATA_TYPE
                    = CHARACTER
    START_BYTE
                   = 75
    BYTES
                    = 4
    FORMAT
                     = "N/A"
                     = "N/A"
    UNIT
    DESCRIPTION
                    = "SPM resolution setting:
                        low or high"
END_OBJECT
                   = COLUMN
OBJECT
                   = COLUMN
    NAME
                     = "ION_CHANNEL"
   DATA TYPE
                    = CHARACTER
    START_BYTE
                    = 82
   BYTES
                     = 8
                     = "N/A"
   FORMAT
    UNIT
                     = "N/A"
   DESCRIPTION
                     = "Ion channel status:
                        Both_off
                        Ion1
                        Ion2
                        Both on"
                   = COLUMN
END_OBJECT
OBJECT
                   = COLUMN
    NAME
                    = "EVEN_ODD"
                    = CHARACTER
    DATA TYPE
    START_BYTE
                    = 93
    BYTES
                     = 8
                     = "N/A"
   FORMAT
    UNIT
                     = "N/A"
                     = "Indicates whether all energies are transmitted (64 for full resolution and
    DESCRIPTION
                      32 for low resolution) or even/odd energies
                      alternatively. Takes the values:
                        even_odd or full"
                   = COLUMN
END_OBJECT
OBJECT
                   = COLUMN
                    = "I1_X_ECLIPJ2000"
   NAME
    DATA_TYPE
                    = ASCII_REAL
    START_BYTE
                    = 103
    BYTES
                     = 6
                    = "F6.3"
   FORMAT
    UNIT
                     = "N/A"
    DESCRIPTION
                    = "X component of unit vector aligned with Ion 1 detector
                        in ECLIPJ2000 coordinates"
END_OBJECT
                   = COLUMN
```



Document No. RO-ROL-ROMAP-EAICD Issue/Rev. No. 001 / 003

Date

001 / 003 17-March-09

```
NAME
                    = "I1_Y_ECLIPJ2000"
   DATA_TYPE
                    = ASCII_REAL
                    = 110
    START_BYTE
   BYTES
                    = 6
   FORMAT
                    = "F6.3"
                    = "N/A"
   UNTT
   DESCRIPTION
                   = "Y component of unit vector aligned with Ion 1 detector
                        in ECLIPJ2000 coordinates"
END_OBJECT
                  = COLUMN
OBJECT
                  = COLUMN
   NAME
                    = "I1_Z_ECLIPJ2000"
                    = ASCII_REAL
   DATA TYPE
   START_BYTE
                    = 117
   BYTES
                    = 6
                    = "F6.3"
   FORMAT
   UNIT
                     = "N/A"
   DESCRIPTION
                   = "Z component of unit vector aligned with Ion 1 detector
                        in ECLIPJ2000 coordinates"
                  = COLUMN
END_OBJECT
                  = COLUMN
OBJECT
   NAME
                    = "I2_X_ECLIPJ2000"
   DATA_TYPE
                    = ASCII_REAL
   START_BYTE
                    = 124
   BYTES
                    = 6
   FORMAT
                    = "F6.3"
                    = "N/A"
   DESCRIPTION
                   = "X component of unit vector aligned with Ion 2 detector
                        in ECLIPJ2000 coordinates"
END_OBJECT
                  = COLUMN
OBJECT
                  = COLUMN
                    = "I2_Y_ECLIPJ2000"
   NAME
    DATA_TYPE
                    = ASCII_REAL
                    = 131
    START_BYTE
   BYTES
                    = 6
   FORMAT
                    = "F6.3"
                     = "N/A"
   UNIT
   DESCRIPTION
                     = "Y component of unit vector aligned with Ion 2 detector
                        in ECLIPJ2000 coordinates"
END_OBJECT
                   = COLUMN
OBJECT
                   = COLUMN
                    = "I2_Z_ECLIPJ2000"
   NAME
   DATA_TYPE
                    = ASCII_REAL
                    = 138
   START_BYTE
                    = 6
   BYTES
   FORMAT
                    = "F6.3"
   UNIT
                     = "N/A"
   DESCRIPTION
                     = "Z component of unit vector aligned with Ion 2 detector
                        in ECLIPJ2000 coordinates"
END_OBJECT
                   = COLUMN
OBJECT
                   = COLUMN
   NAME
                    = "EL_X_ECLIPJ2000"
   DATA_TYPE
                    = ASCII_REAL
   START_BYTE
                    = 145
   BYTES
                    = 6
   FORMAT
                    = "F6.3"
   UNIT
                     = "N/A"
                    = "X component of unit vector aligned with electron
   DESCRIPTION
                         detector in ECLIPJ2000 coordinates"
END OBJECT
                  = COLUMN
OBJECT
                  = COLUMN
                    = "EL_Y_ECLIPJ2000"
   NAME
   DATA_TYPE
                     = ASCII_REAL
```



Document No. RO-ROL-ROMAP-EAICD Issue/Rev. No. 001 / 003

Date

001 / 003 17-March-09

```
= 152
   START_BYTE
   BYTES
                  = 6
                 = "F6.3"
   FORMAT
                  = "N/A"
   UNTT
   DESCRIPTION
                 = "Y component of unit vector aligned with electron
                     detector in ECLIPJ2000 coordinates"
                = COLUMN
END OBJECT
OBJECT
                = COLUMN
                 = "EL_Z_ECLIPJ2000"
                 = ASCII_REAL
   DATA_TYPE
   START_BYTE
                  = 159
                 = 6
   BYTES
   FORMAT
                 = "F6.3"
   UNIT
                  = "N/A"
   DESCRIPTION
                  = "Z component of unit vector aligned with electron
                     detector in ECLIPJ2000 coordinates"
                = COLUMN
END OBJECT
OBJECT
                = COLUMN
                  = "FC_X_ECLIPJ2000"
   NAME
   DATA_TYPE
                  = ASCII_REAL
                 = 166
   START_BYTE
   BYTES
                 = 6
   FORMAT
                  = "F6.3"
                  = "N/A"
   UNIT
   DESCRIPTION = "X component of unit vector aligned with Faraday cup
                    in ECLIPJ2000 coordinates"
END_OBJECT
                = COLUMN
OBJECT
                = COLUMN
   NAME
                 = "FC_Y_ECLIPJ2000"
   DATA_TYPE
                  = ASCII_REAL
   START_BYTE
                 = 173
   BYTES
                 = 6
   FORMAT
                  = "F6.3"
                  = "N/A"
   UNIT
                  = "Y component of unit vector aligned with Faraday cup
   DESCRIPTION
                     in ECLIPJ2000 coordinates"
END_OBJECT
                = COLUMN
OBJECT
                = COLUMN
   NAME
                  = "FC_Z_ECLIPJ2000"
   DATA TYPE
                 = ASCII_REAL
   START_BYTE
                 = 180
   BYTES
                  = 6
                 = "F6.3"
   FORMAT
                  = "N/A"
   DESCRIPTION
                 = "Z component of unit vector aligned with Faraday cup
                     in ECLIPJ2000 coordinates"
END_OBJECT
                = COLUMN
/* Add index and type columns
                                                         */
/* Index column : measurement number
= COLUMN
OBJECT
                  = "INDEX"
   NAME
   DATA TYPE
                 = INTEGER
   START_BYTE
                 = 187
                 = 5
  BYTES
                 = "I5"
   FORMAT
   UNIT
                 = "N/A"
                 = "Measurement index"
   DESCRIPTION
END_OBJECT
                = COLUMN
```



Document No. Issue/Rev. No.

RO-ROL-ROMAP-EAICD 001 / 003

Date 17-March-09 Page 82

```
OBJECT
                = COLUMN
                  = "TYPE"
   DATA_TYPE
                  = CHARACTER
                  = 194
   START_BYTE
                  = 5
   BYTES
                  = "N/A"
   FORMAT
   UNIT
                  = "N/A"
                  = "Measurement type (I1CNT or I2CNT)"
   DESCRIPTION
END_OBJECT
                = COLUMN
OBJECT
                 = COLUMN
   NAME
                  = "ENERGY"
   DATA TYPE
                  = ASCII_REAL
   START_BYTE
                 = 201
                  = 7
   BYTES
                  = "F7.2"
   FORMAT
                 = "ELECTRONVOLT"
   DESCRIPTION
OBJECT
                 = "Energy step"
END_OBJECT
                = COLUMN
   DATA_TYPE = ASCII_REAL = 200
BYTES
OBJECT
   BYTES
                  = 8
                  = "F8.2"
   FORMAT
                  = "CM**-2*S**-1"
   UNTT
   DESCRIPTION
                  = "counts for elevation step 1"
                 = COLUMN
END_OBJECT
OBJECT
                = COLUMN
   NAME
                  = "COUNTS_ELEVATION_2"
   DATA_TYPE
                  = ASCII_REAL
   START_BYTE
                  = 218
   BYTES
                  = 8
                  = "F8.2"
   FORMAT
                  = "CM**-2*S**-1"
   UNTT
   DESCRIPTION
                 = "counts for elevation step 2"
END_OBJECT
                = COLUMN
OBJECT
                 = COLUMN
                  = "COUNTS_ELEVATION_3"
   NAME
   DATA_TYPE
START_BYTE
                  = ASCII_REAL
                 = 227
   BYTES
                 = 8
                  = "F8.2"
   FORMAT
                  = "CM**-2*S**-1"
   UNIT
   DESCRIPTION
                  = "counts for elevation step 3"
                 = COLUMN
END_OBJECT
                 = COLUMN
OBJECT
   NAME
                  = "COUNTS_ELEVATION_4"
   DATA_TYPE
                  = ASCII_REAL
   START_BYTE
                  = 236
   BYTES
                  = 8
                  = "F8.2"
   FORMAT
                  = "CM**-2*S**-1"
   UNIT
   DESCRIPTION
                  = "counts for elevation step 4"
END_OBJECT
                = COLUMN
OBJECT
                = COLUMN
                  = "COUNTS_ELEVATION_5"
                 = ASCII_REAL
   DATA_TYPE
   START_BYTE
                  = 245
```



Document No. Issue/Rev. No. Date

RO-ROL-ROMAP-EAICD 001 / 003 17-March-09

```
BYTES
                      = 8
    FORMAT = "F8.2"
                     = "CM**-2*S**-1"
                     = "counts for elevation step 5"
    DESCRIPTION
END_OBJECT
                    = COLUMN
OBJECT
                    = COLUMN
    NAME = "COONIC_
DATA_TYPE = ASCII_REAL
= 254
                      = "COUNTS_ELEVATION_6"
                      = 8
    BYTES
                      = "F8.2"
    FORMAT
    UNIT = COUNTY = COLUMN
                     = "CM**-2*S**-1"
                    = "counts for elevation step 6 "
END_OBJECT
   DATA_TYPE = "COUNTS_ELEVATION_7"

START_BYTE = 263

BYTES
OBJECT
    BYTES
                     = 8
    FORMAT
                      = "F8.2"
                     = "CM**-2*S**-1"
    UNIT
DESCRIPTION END_OBJECT =
                     = "counts for elevation step 7 "
                    = COLUMN
OBJECT
                    = COLUMN
   NAME = "COU
DATA_TYPE = ASCI
START_BYTE = 272
BYTES = 8
- "F8
                      = "COUNTS_ELEVATION_8"
                     = ASCII_REAL
                      = "F8.2"
    FORMAT
                     = "CM**-2*S**-1"
    UNIT
    DESCRIPTION = "COURD OBJECT = COLUMN
                    = "counts for elevation step 8 "
END_OBJECT
OBJECT
                    = COLUMN
    NAME
                      = "COUNTS_ELEVATION_9"
    DATA_TYPE
START_BYTE
                      = ASCII_REAL
                   = 281
= 8
    BYTES
                     = "F8.2"
    FORMAT
                     = "CM**-2*S**-1"
= "counts for elevation step 9 "
    UNIT
    DESCRIPTION
OBJECT
END_OBJECT
                    = COLUMN
OBJECT
                    = COLUMN
    NAME = "COUNTS_ELEVATION_10"

DATA_TYPE = ASCII_REAL

START_BYTE = 290
    BYTES
                     = 8
                     = "F8.2"
    FORMAT
                      = "CM**-2*S**-1"
    DESCRIPTION
                      = "counts for elevation step 10 "
                    = COLUMN
END_OBJECT
OBJECT
                    = COLUMN
    NAME
                      = "COUNTS_ELEVATION_11"
    DATA_TYPE
                     = ASCII_REAL
    START_BYTE
                      = 299
                     = 8
    BYTES
    FORMAT
                     = "F8.2"
                      = "CM**-2*S**-1"
    UNIT
    DESCRIPTION = "cour
OBJECT = COLUMN
                      = "counts for elevation step 11 "
END_OBJECT
OBJECT
                    = COLUMN
```



^STRUCTURE COLUMNS

ROW BYTES

END_OBJECT

ROMAP EAICD

Document No. Issue/Rev. No.

RO-ROL-ROMAP-EAICD

Issue/Rev. No. 001 / 003 Date 17-March-09 Page 84

```
NAME
                    = "COUNTS_ELEVATION_12"
   DATA_TYPE
                    = ASCII_REAL
                    = 308
    START_BYTE
   BYTES
                    = 8
   FORMAT
                    = "F8.2"
                    = "CM**-2*S**-1"
   UNTT
   DESCRIPTION
                   = "counts for elevation step 12 "
END_OBJECT
                  = COLUMN
OBJECT
                  = COLUMN
                    = "COUNTS_ELEVATION_13"
   NAME
   DATA_TYPE
                    = ASCII_REAL
   START_BYTE
                    = 317
   BYTES
                    = 8
   FORMAT
                    = "F8.2"
                    = "CM**-2*S**-1"
   UNTT
   DESCRIPTION
                    = "counts for elevation step 13 "
                  = COLUMN
END_OBJECT
OBJECT
                  = COLUMN
                    = "COUNTS_ELEVATION_14"
   NAME
   DATA_TYPE
                    = ASCII_REAL
   START_BYTE
                   = 326
   BYTES
                   = 8
   FORMAT
                    = "F8.2"
                    = "CM**-2*S**-1"
   UNTT
   DESCRIPTION
                   = "counts for elevation step 14 "
END_OBJECT
                  = COLUMN
OBJECT
                  = COLUMN
   NAME
                    = "COUNTS_ELEVATION_15"
   DATA_TYPE
                    = ASCII_REAL
                   = 335
   START_BYTE
   BYTES
                   = 8
                    = "F8.2"
   FORMAT
                    = "CM**-2*S**-1"
   UNIT
                    = "counts for elevation step 15 "
   DESCRIPTION
END_OBJECT
                  = COLUMN
OBJECT
                  = COLUMN
                   = "COUNTS_ELEVATION_16"
   DATA_TYPE
                    = ASCII_REAL
   START_BYTE
                    = 344
   BYTES
                    = 8
   FORMAT
                    = "F8.2"
                    = "CM**-2*S**-1"
   UNTT
                    = "counts for elevation step 16"
   DESCRIPTION
END_OBJECT
                  = COLUMN
4.3.5.4.2 Ion spectrum definition (current-energy-angle), raw mode (channels 1 or 2)
 OBJECT
                           = ROMAP_SPM_RAW_ION_CR_TABLE
     NAME
                           = ROMAP_SPM_RAW_ION_CR
     INTERCHANGE_FORMAT
                           = ASCII
                           = 32
     ROWS
```

The structure of the TABLE object is described in the file ROMAP_SPM_RAWC_ION_CR.FMT as follows:

= "ROMAP_SPM_RAWC_ION_CR.FMT"

= ROMAP_SPM_RAW_ION_CR_TABLE

= 40

= 321



Document No. Issue/Rev. No.

Date

RO-ROL-ROMAP-EAICD 001 / 003

17-March-09

```
/* Include the HEADER at the beginning of each measurement
OBJECT
                  = COLUMN
   NAME
                  = "UTC"
                  = TIME
   DATA_TYPE
   START_BYTE
                   = 23
   BYTES
   DESCRIPTION
                  = "This column represents the UTC
                      Of the SPM spectrum in PDS standard format
                      YYYY-MM-DDThh:mm:ss.sss"
END OBJECT
                   = COLUMN
OBJECT
                 = COLUMN
                  = "OBT"
   NAME
   DATA_TYPE
                 = ASCII_REAL
                  = 25
= 15
   START_BYTE
   BYTES
                  = SECOND
   UNIT
   FORMAT
                  = "F15.5"
   DESCRIPTION
                  = "ROMAP 4 bytes counter representing the measurement
                     time synchronized with Lander On Board Time.
                     The time resolution is 0.03125 s"
END_OBJECT
               = COLUMN
OBJECT
                = COLUMN
                  = "MODE"
   NAME
   DATA_TYPE
                  = CHARACTER
                 = 42
   START_BYTE
   BYTES
                  = 9
                  = "N/A"
   FORMAT
                  = "N/A"
   UNIT
   DESCRIPTION = "SPM mode:
                     raw or parameter"
END_OBJECT
                 = COLUMN
OBJECT
                = COLUMN
                = "EXPOSITION_TIME"
= CHARACTER
   NAME
   DATA_TYPE
   START_BYTE
                 = 54
                  = 5
   BYTES
   FORMAT
                  = "N/A"
                  = "N/A"
   UNIT
   DESCRIPTION
                 = "SPM exposition time setting:
                     short or long"
                = COLUMN
END OBJECT
OBJECT
                 = COLUMN
   NAME
                  = "CALIBRATION"
   DATA_TYPE
                 = CHARACTER
   START_BYTE
                 = 62
   BYTES
                  = 8
                  = "N/A"
   FORMAT
                  = "N/A"
   UNIT
   DESCRIPTION
                 = "SPM calibration status:
                     active or inactive"
END_OBJECT
               = COLUMN
OBJECT
                 = COLUMN
                  = "CEM_SUPPLY"
   NAME
   DATA_TYPE
                 = ASCII_INTEGER
   START_BYTE
                  = 72
                  = 1
   BYTES
   FORMAT
                  = "I1"
                  = "N/A"
   UNIT
               = "SPM CEM supply setting:
   DESCRIPTION
```



Document No. Issue/Rev. No.

Date

RO-ROL-ROMAP-EAICD 001 / 003

17-March-09

```
step number from 1 to 5"
END_OBJECT
                  = COLUMN
OBJECT
                  = COLUMN
   NAME
                    = "RESOLUTION"
                   = CHARACTER
   DATA TYPE
                   = 75
   START_BYTE
   BYTES
                    = 4
                    = "N/A"
   FORMAT
   UNIT
                    = "N/A"
   DESCRIPTION
                   = "SPM resolution setting:
                        low or high"
END OBJECT
                   = COLUMN
OBJECT
                  = COLUMN
                    = "ION_CHANNEL"
   NAME
   DATA_TYPE
                    = CHARACTER
   START_BYTE
                    = 82
                    = 8
   BYTES
                    = "N/A"
   FORMAT
                    = "N/A"
   UNTT
   DESCRIPTION
                     = "Ion channel status:
                       Both_off
                        Ion1
                        Ion2
                        Both_on"
END_OBJECT
                  = COLUMN
OBJECT
                  = COLUMN
                    = "EVEN ODD"
   NAME
   DATA_TYPE
                   = CHARACTER
                    = 93
   START_BYTE
                    = 8
   BYTES
   FORMAT
                    = "N/A"
                    = "N/A"
   UNTT
   DESCRIPTION
                     = "Indicates whether all energies
                     are transmitted (64 for full resolution and
                      32 for low resolution) or even/odd energies
                      alternatively. Takes the values:
even_odd or full"
END_OBJECT
                   = COLUMN
OBJECT
                   = COLUMN
                    = "I1_X_ECLIPJ2000"
   NAME
   DATA_TYPE
                    = ASCII_REAL
   START_BYTE
                    = 103
                    = 6
   BYTES
   FORMAT
                    = "F6.3"
   UNIT
                    = "N/A"
   DESCRIPTION
                     = "X component of unit vector aligned with Ion 1 detector
                        in ECLIPJ2000 coordinates"
                   = COLUMN
END_OBJECT
OBJECT
                   = COLUMN
   NAME
                    = "I1_Y_ECLIPJ2000"
   DATA_TYPE
                    = ASCII_REAL
   START_BYTE
                    = 110
   BYTES
                    = 6
                    = "F6.3"
   FORMAT
   UNIT
                    = "N/A"
   DESCRIPTION
                   = "Y component of unit vector aligned with Ion 1 detector
                       in ECLIPJ2000 coordinates"
                  = COLUMN
END OBJECT
OBJECT
                  = COLUMN
   NAME
                   = "I1_Z_ECLIPJ2000"
   DATA_TYPE
                     = ASCII_REAL
```



Document No. RO-ROL-ROMAP-EAICD

Issue/Rev. No. 001 / 003 Date 17-March-09

```
= 117
    START_BYTE
   BYTES
                     = 6
                     = "F6.3"
   FORMAT
   UNIT
                     = "N/A"
   DESCRIPTION
                    = "Z component of unit vector aligned with Ion 1 detector
                       in ECLIPJ2000 coordinates"
                  = COLUMN
END OBJECT
OBJECT
                  = COLUMN
                    = "I2_X_ECLIPJ2000"
   NAME
   DATA_TYPE
                    = ASCII_REAL
   START_BYTE
                    = 124
   BYTES
                     = 6
                    = "F6.3"
   FORMAT
                     = "N/A"
   UNTT
   DESCRIPTION
                     = "X component of unit vector aligned with Ion 2 detector
                        in ECLIPJ2000 coordinates"
END_OBJECT
                   = COLUMN
OBJECT
                   = COLUMN
                    = "I2_Y_ECLIPJ2000"
   DATA_TYPE
                    = ASCII_REAL
   START_BYTE
                     = 131
   BYTES
                    = 6
                    = "F6.3"
   FORMAT
   UNIT
                    = "N/A"
                    = "Y component of unit vector aligned with Ion 2 detector
   DESCRIPTION
                       in ECLIPJ2000 coordinates"
                   = COLUMN
END OBJECT
OBJECT
                  = COLUMN
   NAME
                    = "I2_Z_ECLIPJ2000"
                     = ASCII_REAL
   DATA_TYPE
                    = 138
   START_BYTE
   BYTES
                    = 6
                     = "F6.3"
   FORMAT
   UNIT
                     = "N/A"
   DESCRIPTION
                     = "Z component of unit vector aligned with Ion 2 detector
                        in ECLIPJ2000 coordinates"
END OBJECT
                   = COLUMN
OBJECT
                   = COLUMN
                    = "EL_X_ECLIPJ2000"
   NAME
   DATA_TYPE
                     = ASCII_REAL
   START_BYTE
                    = 145
   BYTES
                    = 6
   FORMAT
                    = "F6.3"
                     = "N/A"
   UNIT
   DESCRIPTION
                     = "X component of unit vector aligned with electron
                        detector in ECLIPJ2000 coordinates"
                   = COLUMN
END_OBJECT
OBJECT
                   = COLUMN
                     = "EL_Y_ECLIPJ2000"
   NAME
                     = ASCII_REAL
   DATA TYPE
    START_BYTE
                    = 152
   BYTES
                    = 6
                    = "F6.3"
   FORMAT
   UNIT
                     = "N/A"
   DESCRIPTION
                     = "Y component of unit vector aligned with electron
                         detector in ECLIPJ2000 coordinates"
END_OBJECT
                   = COLUMN
OBJECT
                   = COLUMN
                    = "EL_Z_ECLIPJ2000"
   NAME
   DATA_TYPE
                    = ASCII_REAL
   START_BYTE
                    = 159
   BYTES
                     = 6
```

Document No. RO-ROL-ROMAP-EAICD Issue/Rev. No. 001 / 003

Date 17-March-09

```
= "F6.3"
   FORMAT
                   = "N/A"
   UNIT
   DESCRIPTION
                   = "Z component of unit vector aligned with electron
                       detector in ECLIPJ2000 coordinates"
END_OBJECT
                 = COLUMN
OBJECT
                 = COLUMN
   NAME
                   = "FC_X_ECLIPJ2000"
   DATA_TYPE
                  = ASCII_REAL
   START_BYTE
                  = 166
   BYTES
                   = 6
                   = "F6.3"
   FORMAT
                   = "N/A"
   UNIT
   DESCRIPTION
                  = "X component of unit vector aligned with Faraday cup
                      in ECLIPJ2000 coordinates"
                 = COLUMN
END_OBJECT
OBJECT
                 = COLUMN
                   = "FC_Y_ECLIPJ2000"
   NAME
   DATA_TYPE
                  = ASCII_REAL
   START_BYTE
                  = 173
   BYTES
                   = 6
                  = "F6.3"
   FORMAT
   UNIT
                   = "N/A"
   DESCRIPTION
                  = "Y component of unit vector aligned with Faraday cup
                     in ECLIPJ2000 coordinates"
                 = COLUMN
END_OBJECT
OBJECT
                 = COLUMN
                  = "FC_Z_ECLIPJ2000"
   NAME
   DATA_TYPE
                  = ASCII_REAL
                   = 180
   START_BYTE
                   = 6
   BYTES
   FORMAT
                  = "F6.3"
                   = "N/A"
   UNTT
   DESCRIPTION
                   = "Z component of unit vector aligned with Faraday cup
                     in ECLIPJ2000 coordinates"
END_OBJECT
                 = COLUMN
/* ***********************************
/* Add index and type columns
                                                           */
/*
    Index column : measurement number
/*
       Type column: measurement type (I1CRT or I2CRT)
/* *****
OBJECT
                 = COLUMN
                  = "INDEX"
   NAME
   DATA_TYPE
                  = INTEGER
   START_BYTE
                  = 187
   BYTES
                   = 5
   FORMAT
                   = "I5"
                  = "N/A"
   UNIT
                   = "Measurement index"
   DESCRIPTION
                 = COLUMN
END_OBJECT
OBJECT
                 = COLUMN
   NAME
                   = "TYPE"
   DATA_TYPE
                   = CHARACTER
   START_BYTE
                  = 194
   BYTES
                   = 5
   FORMAT
                   = "N/A"
                   = "N/A"
   UNTT
                  = "Measurement type (I1CRT or I2CRT)"
   DESCRIPTION
END OBJECT
                 = COLUMN
OBJECT
                   = COLUMN
```



UNIT

ROMAP EAICD

Document No. Issue/Rev. No.

Date

RO-ROL-ROMAP-EAICD 001 / 003

17-March-09

Page 89

```
= "ENERGY"
   NAME
   DATA_TYPE
                   = ASCII_REAL
                   = 201
   START_BYTE
                    = 7
   BYTES
                   = "F7.2"
   FORMAT
                   = "ELECTRONVOLT"
   UNTT
   DESCRIPTION = "Energy step"
END_OBJECT
                    = COLUMN
OBJECT
                   = COLUMN
                   = "CURRENT_ELEVATION_1"
   NAME
               = Asc
= 209
   DATA_TYPE
                   = ASCII_REAL
   START_BYTE
   BYTES
                   = 6
   FORMAT
                    = "F6.3"
                   = "MICROAMPERE"
   UNTT
   DESCRIPTION
                   = "Current for elevation step 1 (-31 deg)"
                    = COLUMN
END_OBJECT
OBJECT
                   = COLUMN
                    = "CURRENT_ELEVATION_2"
   NAME
   DATA_TYPE
                    = ASCII_REAL
   DATA_TYPE = ASC.
START_BYTE = 216
   BYTES
                   = 6
   FORMAT
                    = "F6.3"
                    = "MICROAMPERE"
   UNIT
   DESCRIPTION = "Current for elevation step 2"
END_OBJECT
                   = COLUMN
OBJECT
                   = COLUMN
   NAME
                   = "CURRENT_ELEVATION_3"
                = ASC.
= 223
   DATA_TYPE
                   = ASCII_REAL
   START_BYTE
   BYTES
                   = 6
                    = "F6.3"
   FORMAT
   UNIT
                    = "MICROAMPERE"
                   = "Current for elevation step 3"
   DESCRIPTION
END_OBJECT
                    = COLUMN
OBJECT
                   = COLUMN
                  = "CURRENT_ELEVATION_4"
   TATYPE
START_BYTE
BYTES
                   = ASCII_REAL
                    = 230
                    = 6
                   = "F6.3"
   FORMAT
                    = "MICROAMPERE"
   UNTT
   DESCRIPTION = "Current for elevation step 4"
END_OBJECT
                    = COLUMN
OBJECT
                   = COLUMN
                    = "CURRENT_ELEVATION_5"
   NAME
                = 237
   DATA_TYPE
                    = ASCII_REAL
   START_BYTE
   BYTES
                   = 6
   FORMAT
                    = "F6.3"
                    = "MICROAMPERE"
   UNIT
   DESCRIPTION
                   = "Current for elevation step 5"
END_OBJECT
                   = COLUMN
                   = COLUMN
OBJECT
   NAME
                   = "CURRENT_ELEVATION_6"
   DATA_TYPE
                    = ASCII_REAL
                   = 244
   START_BYTE
                   = 6
   FORMAT
                   = "F6.3"
```

= "MICROAMPERE"



Document No. Issue/Rev. No. Date

RO-ROL-ROMAP-EAICD 001 / 003 17-March-09

```
DESCRIPTION
                   = "Current for elevation step 6 "
                    = COLUMN
END_OBJECT
OBJECT
                    = COLUMN
                   = "CURRENT_ELEVATION_7"
   NAME
                  = ASCII_REAL
   DATA TYPE
                  = 251
   START_BYTE
   BYTES
                   = 6
                   = "F6.3"
   FORMAT
   UNIT
                   = "MICROAMPERE"
   DESCRIPTION
                  = "Current for elevation step 7 "
END_OBJECT
                    = COLUMN
                    = COLUMN
OBJECT
   NAME
                    = "CURRENT_ELEVATION_8"
   DATA TYPE
                   = ASCII_REAL
   START_BYTE
                   = 258
   BYTES
                   = 6
                   = "F6.3"
   FORMAT
                   = "MICROAMPERE"
   DESCRIPTION = "Current for elevation step 8 "
END_OBJECT
                    = COLUMN
OBJECT
                   = COLUMN
   NAME
                   = "CURRENT_ELEVATION_9"
   START_BYTE
BYTES
                   = ASCII_REAL
                  = 265
                   = 6
   FORMAT
                    = "F6.3"
                   = "MICROAMPERE"
   UNTT
   DESCRIPTION
                  = "Current for elevation step 9 "
                    = COLUMN
END_OBJECT
OBJECT
                   = COLUMN
                   = "CURRENT_ELEVATION_10"
   NAME
   DATA_TYPE
                   = ASCII_REAL
   START_BYTE
                   = 272
   BYTES
                   = 6
                   = "F6.3"
   FORMAT
                   = "MICROAMPERE"
   UNTT
   DESCRIPTION = "Current for elevation step 10 "
END_OBJECT
                   = COLUMN
OBJECT
                   = COLUMN
                   = "CURRENT_ELEVATION_11"
   NAME
   DATA_TYPE
                   = ASCII_REAL
                  = 279
   START_BYTE
   BYTES
                   = 6
   FORMAT
                   = "F6.3"
                    = "MICROAMPERE"
   UNIT
                   = "Current for elevation step 11 "
   DESCRIPTION
                   = COLUMN
END_OBJECT
OBJECT
                   = COLUMN
   NAME
                   = "CURRENT_ELEVATION_12"
                   = ASCII_REAL
   DATA_TYPE
   START_BYTE
                   = 286
   BYTES
                   = 6
                   = "F6.3"
   FORMAT
   UNIT
                    = "MICROAMPERE"
                   = "Current for elevation step 12 "
   DESCRIPTION
                   = COLUMN
END_OBJECT
OBJECT
                   = COLUMN
                   = "CURRENT_ELEVATION_13"
                  = ASCII_REAL
   DATA_TYPE
   START_BYTE
                   = 293
```



COLUMNS

END_OBJECT

ROW_BYTES

ROMAP EAICD

Document No. Issue/Rev. No.

RO-ROL-ROMAP-EAICD 001 / 003

Date 17-March-09

Page 91

```
BYTES
                    = 6
                    = "F6.3"
   FORMAT
                    = "MICROAMPERE"
   DESCRIPTION
                    = "Current for elevation step 13 "
END_OBJECT
                    = COLUMN
OBJECT
                    = COLUMN
   NAME
                    = "CURRENT_ELEVATION_14"
   DATA_TYPE
                    = ASCII_REAL
   START_BYTE
                   = 300
   BYTES
                    = 6
   FORMAT
                    = "F6.3"
                    = "MICROAMPERE"
   UNIT
   DESCRIPTION = "Current for elevation step 14"
END_OBJECT
                    = COLUMN
OBJECT
                    = COLUMN
                    = "CURRENT_ELEVATION_15"
   NAME
   DATA_TYPE
                    = ASCII_REAL
                   = 307
   START_BYTE
   BYTES
                    = 6
   FORMAT
                    = "F6.3"
                    = "MICROAMPERE"
   UNIT
   DESCRIPTION
                   = "Current for elevation step 15 "
END_OBJECT
                    = COLUMN
OBJECT
                    = COLUMN
                    = "CURRENT_ELEVATION_16"
   NAME
   DATA_TYPE
                    = ASCII_REAL
   START_BYTE
                    = 314
   BYTES
                    = 6
                    = "F6.3"
   FORMAT
                    = "MICROAMPERE"
   UNIT
                  = "Current for elevation step 16"
   DESCRIPTION
END_OBJECT
                    = COLUMN
4.3.5.4.3 Ion spectrum definition (counts-energy distribution), parameter mode (channels 1 or 2)
 OBJECT
                           = ROMAP_SPM_PAR_ION_CNE_TABLE
     NAME
                           = ROMAP_SPM_PAR_ION_CNE
                           = ASCII
     INTERCHANGE_FORMAT
                           = 640
      ^STRUCTURE
                           = "ROMAP_SPM_PARC_ION_CNE.FMT"
```

The structure of the TABLE object is described in the file ROMAP_SPM_PARC_ION_CNE.FMT as follows:

= ROMAP_SPM_PAR_ION_CNE_TABLE

```
/*
           Contents of format file "ROMAP_SPM_PARC_ION_CNE.FMT"
               Ion spectrum definition (Level 3)
    (I1CNTE, I2CNTE), parameter mode (channels 1 or 2)
/* Include the HEADER at the beginning of each measurement
OBJECT
               = COLUMN
                = "UTC"
  NAME
  DATA_TYPE
                = TIME
  START_BYTE
               = 1
  BYTES
                = 23
  DESCRIPTION
                = "This column represents the UTC
                  Of the SPM spectrum in PDS standard format
                  YYYY-MM-DDThh:mm:ss.sss"
END_OBJECT
                = COLUMN
```

= 26

= 239



Document No. Issue/Rev. No.

Date

RO-ROL-ROMAP-EAICD 001 / 003

17-March-09

Page 92

```
= COLUMN
OBJECT
                   = "OBT"
   DATA_TYPE
                   = ASCII_REAL
                   = 25
   START_BYTE
                   = 15
   BYTES
   UNIT
                   = SECOND
   FORMAT
                   = "F15.5"
                  = "ROMAP 4 bytes counter representing the measurement
   DESCRIPTION
                      time synchronized with Lander On Board Time.
                       The time resolution is 0.03125 s"
END_OBJECT
                  = COLUMN
OBJECT
                  = COLUMN
   NAME
                    = "MODE"
   DATA_TYPE
                   = CHARACTER
   START_BYTE
                   = 42
   BYTES
                   = 9
                   = "N/A"
   FORMAT
                   = "N/A"
   UNIT
   DESCRIPTION
                  = "SPM mode:
                       raw or parameter"
                 = COLUMN
END OBJECT
OBJECT
                  = COLUMN
   NAME
                   = "EXPOSITION_TIME"
                = LALUZ_
= CHARACTER
   DATA_TYPE
                  = 54
   START_BYTE
   BYTES
                   = 5
                   = "N/A"
   FORMAT
                   = "N/A"
   UNIT
   DESCRIPTION
                  = "SPM exposition time setting:
                       short or long"
END_OBJECT
                 = COLUMN
OBJECT
                 = COLUMN
                   = "CALIBRATION"
   NAME
                  = CHARACTER
   DATA_TYPE
                   = 62
   START_BYTE
                   = 8
   BYTES
   FORMAT
                   = "N/A"
                    = "N/A"
   UNIT
   DESCRIPTION
                   = "SPM calibration status:
                       active or inactive"
END_OBJECT
                  = COLUMN
OBJECT
                  = COLUMN
                 = "CEM_SUPPLY"
= ASCII_INTEGER
= 72
   DATA_TYPE
   START_BYTE
   BYTES
                   = 1
                   = "I1"
   FORMAT
   UNIT
                    = "N/A"
   DESCRIPTION
                   = "SPM CEM supply setting:
                     step number from 1 to 5"
                 = COLUMN
END_OBJECT
OBJECT
                  = COLUMN
   NAME
                   = "RESOLUTION"
   DATA_TYPE
                    = CHARACTER
   START_BYTE
                  = 75
   BYTES
                   = 4
                    = "N/A"
   FORMAT
                    = "N/A"
   UNIT
   DESCRIPTION
                  = "SPM resolution setting:
                      low or high"
```

= COLUMN

END_OBJECT



Document No. RO-ROL-ROMAP-EAICD

Issue/Rev. No. 001 / 003 Date 17-March-09

```
OBJECT
                  = COLUMN
                    = "ION_CHANNEL"
   DATA_TYPE
                    = CHARACTER
   START_BYTE
                    = 82
   BYTES
                    = 8
   FORMAT
                    = "N/A"
   UNIT
                    = "N/A"
                    = "Ion channel status:
   DESCRIPTION
                       Both_off
                        Ton1
                        Ion2
                        Both on"
                   = COLUMN
END_OBJECT
OBJECT
                  = COLUMN
   NAME
                    = "EVEN_ODD"
   DATA_TYPE
                    = CHARACTER
                    = 93
   START_BYTE
                    = 8
   BYTES
   FORMAT
                     = "N/A"
   UNIT
                     = "N/A"
                     = "Indicates whether all energies
   DESCRIPTION
                     are transmitted (64 for full resolution and
                      32 for low resolution) or even/odd energies
                      alternatively. Takes the values:
                        even_odd or full"
                   = COLUMN
END_OBJECT
OBJECT
                  = COLUMN
   NAME
                    = "I1_X_ECLIPJ2000"
                    = ASCII_REAL
   DATA_TYPE
                    = 103
   START_BYTE
   BYTES
                    = 6
                    = "F6.3"
   FORMAT
   UNIT
                     = "N/A"
   DESCRIPTION
                    = "X component of unit vector aligned with Ion 1 detector
                        in ECLIPJ2000 coordinates"
                   = COLUMN
END OBJECT
OBJECT
                   = COLUMN
   NAME
                    = "I1_Y_ECLIPJ2000"
   DATA_TYPE
                    = ASCII_REAL
   START_BYTE
                    = 110
   BYTES
                    = 6
   FORMAT
                    = "F6.3"
                    = "N/A"
   UNIT
   DESCRIPTION
                     = "Y component of unit vector aligned with Ion 1 detector
                        in ECLIPJ2000 coordinates"
END_OBJECT
                   = COLUMN
OBJECT
                   = COLUMN
                    = "I1_Z_ECLIPJ2000"
   NAME
                    = ASCII_REAL
   DATA TYPE
    START_BYTE
                    = 117
   BYTES
                    = 6
                    = "F6.3"
   FORMAT
   UNIT
                    = "N/A"
   DESCRIPTION
                    = "Z component of unit vector aligned with Ion 1 detector
                        in ECLIPJ2000 coordinates"
END_OBJECT
                   = COLUMN
OBJECT
                   = COLUMN
                    = "I2_X_ECLIPJ2000"
   NAME
   DATA_TYPE
                    = ASCII_REAL
   START_BYTE
                    = 124
   BYTES
                     = 6
```



FORMAT

= "F6.3"

ROMAP EAICD

Document No. RO-ROL-ROMAP-EAICD Issue/Rev. No. 001 / 003

Date

001 / 003 17-March-09

```
= "F6.3"
    FORMAT
                    = "N/A"
    UNIT
   DESCRIPTION
                    = "X component of unit vector aligned with Ion 2 detector
                        in ECLIPJ2000 coordinates"
END_OBJECT
                   = COLUMN
OBJECT
                   = COLUMN
   NAME
                    = "I2_Y_ECLIPJ2000"
   DATA_TYPE
                    = ASCII_REAL
   START_BYTE
                    = 131
   BYTES
                    = 6
                    = "F6.3"
   FORMAT
                     = "N/A"
   UNIT
                   = "Y component of unit vector aligned with Ion 2 detector
   DESCRIPTION
                       in ECLIPJ2000 coordinates"
                  = COLUMN
END_OBJECT
OBJECT
                  = COLUMN
                    = "I2_Z_ECLIPJ2000"
   NAME
   DATA_TYPE
                    = ASCII_REAL
    START_BYTE
                    = 138
   BYTES
                    = 6
                    = "F6.3"
   FORMAT
   UNTT
                    = "N/A"
   DESCRIPTION
                    = "Z component of unit vector aligned with Ion 2 detector
                        in ECLIPJ2000 coordinates"
END_OBJECT
                  = COLUMN
OBJECT
                  = COLUMN
                    = "EL_X_ECLIPJ2000"
   NAME
   DATA_TYPE
                    = ASCII_REAL
                    = 145
   START_BYTE
                    = 6
   BYTES
   FORMAT
                    = "F6.3"
                    = "N/A"
   UNTT
   DESCRIPTION
                     = "X component of unit vector aligned with electron
                        detector in ECLIPJ2000 coordinates"
                  = COLUMN
END_OBJECT
OBJECT
                  = COLUMN
                    = "EL_Y_ECLIPJ2000"
   DATA_TYPE
                    = ASCII_REAL
   START_BYTE
                    = 152
   BYTES
                    = 6
   FORMAT
                    = "F6.3"
                    = "N/A"
   UNTT
                    = "Y component of unit vector aligned with electron
   DESCRIPTION
                        detector in ECLIPJ2000 coordinates"
END OBJECT
                  = COLUMN
OBJECT
                  = COLUMN
   NAME
                    = "EL_Z_ECLIPJ2000"
   DATA_TYPE
                     = ASCII_REAL
                    = 159
   START_BYTE
   BYTES
                    = 6
   FORMAT
                    = "F6.3"
                     = "N/A"
   UNIT
   DESCRIPTION
                    = "Z component of unit vector aligned with electron
                         detector in ECLIPJ2000 coordinates"
END_OBJECT
                  = COLUMN
OBJECT
                  = COLUMN
   NAME
                    = "FC X ECLIPJ2000"
   DATA_TYPE
                    = ASCII_REAL
   START_BYTE
                   = 166
   BYTES
                    = 6
```



Document No. RO-ROL-ROMAP-EAICD Issue/Rev. No. 001 / 003

Date 17-March-09

```
UNIT
                  = "N/A"
   DESCRIPTION
                  = "X component of unit vector aligned with Faraday cup
                    in ECLIPJ2000 coordinates"
                = COLUMN
END OBJECT
OBJECT
                = COLUMN
                 = "FC_Y_ECLIPJ2000"
   NAME
   DATA_TYPE
                 = ASCII_REAL
                 = 173
   START_BYTE
                 = 6
                 = "F6.3"
   FORMAT
                  = "N/A"
   UNIT
                 = "Y component of unit vector aligned with Faraday cup
   DESCRIPTION
                   in ECLIPJ2000 coordinates"
END_OBJECT
                = COLUMN
OBJECT
                = COLUMN
                 = "FC_Z_ECLIPJ2000"
   NAME
   DATA_TYPE
                  = ASCII_REAL
                 = 180
   START_BYTE
   BYTES
                 = 6
   FORMAT
                  = "F6.3"
                  = "N/A"
   UNIT
   DESCRIPTION
                 = "Z component of unit vector aligned with Faraday cup
                    in ECLIPJ2000 coordinates"
END_OBJECT
                = COLUMN
/* **********************************
                                                        */
/* Add index and type columns
  Index column : measurement number
                                                        * /
OBJECT
                = COLUMN
                 = "INDEX"
   NAME
   DATA_TYPE
                  = INTEGER
   START_BYTE
                 = 187
   BYTES
                 = 5
                  = "I5"
   FORMAT
                 = "N/A"
   UNTT
   DESCRIPTION
                 = "Measurement index"
END_OBJECT
                = COLUMN
OBJECT
                = COLUMN
   NAME
                 = "TYPE"
   DATA_TYPE
                  = CHARACTER
                 = 194
   START_BYTE
   BYTES
                 = 6
                 = "N/A"
= "N/A"
   FORMAT
   UNIT
                 = "Measurement type (I1CNTE, I2CNTE)"
   DESCRIPTION
                = COLUMN
END OBJECT
= COLUMN
OBJECT
                 = "ENERGY"
   NAME
   DATA_TYPE
                 = ASCII_REAL
   START_BYTE
                 = 202
                  = 7
   BYTES
                 = "F7.2"
   FORMAT
                 = "ELECTRONVOLT"
                  = "Energy step"
   DESCRIPTION
                = COLUMN
END_OBJECT
OBJECT
                = COLUMN
   NAME
                  = "COUNTS"
```



END_OBJECT

ROMAP EAICD

Document No. RO-ROL-ROMAP-EAICD

Issue/Rev. No. 001 / 003 Date 17-March-09

Page 90

```
= ASCII_REAL
    DATA_TYPE
                     = 210
    START_BYTE
    BYTES
                     = 10
                     = "F10.2"
    FORMAT
                     = "CM**-2*S**-1"
    UNTT
                    = "Sum of counts for elevation steps 1 to 16"
   DESCRIPTION
END_OBJECT
                   = COLUMN
OBJECT
                     = COLUMN
                     = "OVERFLOW FLAG"
                     = CHARACTER
    DATA_TYPE
    START_BYTE
                     = 222
    BYTES
                     = 16
                     = "N/A"
   FORMAT
    UNIT
                     = "N/A"
                     = "String of 16 characters ; each character corresponds
   DESCRIPTION
                        to an elevation step and may take one of the following
                        values :
                                   0 : No overflow
                                   1 : Overflow"
END_OBJECT
                     = COLUMN
4.3.5.4.4 Ion spectrum definition (current-energy distribution), parameter mode (channels 1 or 2)
  OBJECT
                            = ROMAP_SPM_PAR_ION_CRE_TABLE
      NAME
                             = ROMAP_SPM_PAR_ION_CRE
      INTERCHANGE_FORMAT
                            = ASCII
      ROWS
                            = 640
      ^STRUCTURE
                            = "ROMAP_SPM_PARC_ION_CRE.FMT"
      COLUMNS
                            = 26
      ROW_BYTES
                            = 235
```

The structure of the TABLE object is described in the file ROMAP_ROMAP_SPM_PARC_ION_CRE.FMT as follows:

= ROMAP_SPM_PAR_ION_CRE_TABLE

```
Contents of format file "ROMAP_SPM_PARC_ION_CRE.FMT"
                   Ion spectrum definition (Level 3)
     (I1CRTE, I2CRTE), parameter mode (channels 1 or 2)
/* Include the HEADER at the beginning of each measurement
                  = COLUMN
                   = "UTC"
   NAME
   DATA_TYPE
                   = TIME
   START_BYTE
                   = 1
   BYTES
                   = 23
   DESCRIPTION
                   = "This column represents the UTC
                      Of the SPM spectrum in PDS standard format
                      YYYY-MM-DDThh:mm:ss.sss"
END_OBJECT
                    = COLUMN
OBJECT
                 = COLUMN
   NAME
                  = "OBT"
   DATA_TYPE
                   = ASCII_REAL
   START_BYTE
                  = 25
   BYTES
                   = 15
   UNIT
                   = SECOND
   FORMAT
   DESCRIPTION
                   = "ROMAP 4 bytes counter representing the measurement
                     time synchronized with Lander On Board Time.
                      The time resolution is 0.03125 s"
END_OBJECT
                 = COLUMN
OBJECT
                 = COLUMN
```



Document No. Issue/Rev. No.

Date

RO-ROL-ROMAP-EAICD 001 / 003

17-March-09

```
= "MODE"
   NAME
   DATA_TYPE
                   = CHARACTER
   START_BYTE
                   = 42
                   = 9
   BYTES
                   = "N/A"
   FORMAT
                   = "N/A"
   UNIT
   DESCRIPTION = "SPM mode:
                       raw or parameter"
               = COLUMN
END_OBJECT
OBJECT
                  = COLUMN
   DATA_TYPE = CHARACTER
START_BYTE = 54
BYTES
                   = "EXPOSITION_TIME"
   BYTES
                   = 5
                   = "N/A"
   FORMAT
   UNIT
                   = "N/A"
                  = "SPM exposition time setting:
   DESCRIPTION
                       short or long"
               = COLUMN
END_OBJECT
OBJECT
                  = COLUMN
   NAME = "CALIBRAT
DATA_TYPE = CHARACTER
                   = "CALIBRATION"
                   = 62
   START_BYTE
   BYTES
                   = 8
   FORMAT
                   = "N/A"
                   = "N/A"
   UNIT
   DESCRIPTION
                  = "SPM calibration status:
                       active or inactive"
END_OBJECT
                 = COLUMN
OBJECT
                  = COLUMN
                = "CEM_SUPPLY"
= ASCII_INTEGER
   DATA_TYPE
   START_BYTE
                   = 72
   BYTES
                   = 1
   FORMAT
                   = "I1"
                    = "N/A"
   UNIT
   DESCRIPTION = "SPM CEM supply setting:
                      step number from 1 to 5"
END_OBJECT
                 = COLUMN
OBJECT
                  = COLUMN
                  = "RESOLUTION"
   NAME
   DATA_TYPE
                    = CHARACTER
                  = 75
   START_BYTE
   BYTES
                   = 4
   FORMAT
                   = "N/A"
                    = "N/A"
   UNIT
   DESCRIPTION
                   = "SPM resolution setting:
                       low or high"
END_OBJECT
                 = COLUMN
OBJECT
                  = COLUMN
   NAME
                   = "ION_CHANNEL"
   DATA_TYPE
                   = CHARACTER
   START_BYTE
                  = 82
   BYTES
                   = 8
   FORMAT
                    = "N/A"
                    = "N/A"
   UNTT
                   = "Ion channel status:
   DESCRIPTION
                       Both_off
                       Ion1
                       Ion2
                       Both_on"
END_OBJECT
                  = COLUMN
```



Document No. RO-ROL-ROMAP-EAICD

Issue/Rev. No. 001 / 003 Date 17-March-09

```
OBJECT
                   = COLUMN
                    = "EVEN_ODD"
   NAME
   DATA_TYPE
                    = CHARACTER
   START_BYTE
                    = 93
   BYTES
                    = 8
   FORMAT
                     = "N/A"
   UNIT
                     = "N/A"
                     = "Indicates whether all energies
   DESCRIPTION
                     are transmitted (64 for full resolution and
                      32 for low resolution) or even/odd energies
                      alternatively. Takes the values:
                        even_odd or full"
                   = COLUMN
END_OBJECT
OBJECT
                   = COLUMN
   NAME
                    = "I1_X_ECLIPJ2000"
   DATA_TYPE
                    = ASCII_REAL
                    = 103
   START_BYTE
                    = 6
   BYTES
   FORMAT
                     = "F6.3"
    UNIT
                     = "N/A"
                     = "X component of unit vector aligned with Ion 1 detector
   DESCRIPTION
                        in ECLIPJ2000 coordinates"
END_OBJECT
                  = COLUMN
OBJECT
                   = COLUMN
                    = "I1_Y_ECLIPJ2000"
   NAME
   DATA_TYPE
                     = ASCII_REAL
   START_BYTE
                    = 110
   BYTES
                    = 6
                    = "F6.3"
   FORMAT
                     = "N/A"
   UNIT
                    = "Y component of unit vector aligned with Ion 1 detector
   DESCRIPTION
                        in ECLIPJ2000 coordinates"
END_OBJECT
                   = COLUMN
OBJECT
                   = COLUMN
   NAME
                    = "I1 Z ECLIPJ2000"
   DATA_TYPE
                    = ASCII_REAL
   START_BYTE
                    = 117
   BYTES
                    = 6
   FORMAT
                     = "F6.3"
                     = "N/A"
   UNIT
   DESCRIPTION
                     = "Z component of unit vector aligned with Ion 1 detector
                        in ECLIPJ2000 coordinates"
                  = COLUMN
END OBJECT
OBJECT
                   = COLUMN
                    = "I2_X_ECLIPJ2000"
   NAME
   DATA_TYPE
                     = ASCII_REAL
   START_BYTE
                    = 124
   BYTES
                     = 6
   FORMAT
                     = "F6.3"
                     = "N/A"
   UNIT
   DESCRIPTION
                     = "X component of unit vector aligned with Ion 2 detector
                        in ECLIPJ2000 coordinates"
                   = COLUMN
END_OBJECT
OBJECT
                   = COLUMN
   NAME
                     = "I2_Y_ECLIPJ2000"
                    = ASCII_REAL
   DATA TYPE
    START_BYTE
                     = 131
   BYTES
                     = 6
                    = "F6.3"
   FORMAT
   UNIT
                     = "N/A"
   DESCRIPTION
                    = "Y component of unit vector aligned with Ion 2 detector
                        in ECLIPJ2000 coordinates"
```



Document No. RO-ROL-ROMAP-EAICD Issue/Rev. No. 001 / 003

Date

001 / 003 17-March-09

```
END_OBJECT
                  = COLUMN
                  = COLUMN
                   = "I2_Z_ECLIPJ2000"
   NAME
   DATA_TYPE
                    = ASCII_REAL
   START_BYTE
                    = 138
   BYTES
                    = 6
   FORMAT
                    = "F6.3"
                    = "N/A"
   UNTT
   DESCRIPTION
                    = "Z component of unit vector aligned with Ion 2 detector
                        in ECLIPJ2000 coordinates"
END_OBJECT
                  = COLUMN
OBJECT
                  = COLUMN
   NAME
                    = "EL_X_ECLIPJ2000"
                    = ASCII_REAL
   DATA_TYPE
   START_BYTE
                    = 145
   BYTES
                    = 6
                    = "F6.3"
   FORMAT
                    = "N/A"
   UNTT
   DESCRIPTION
                   = "X component of unit vector aligned with electron
                        detector in ECLIPJ2000 coordinates"
                  = COLUMN
END OBJECT
OBJECT
                  = COLUMN
   NAME
                    = "EL_Y_ECLIPJ2000"
   DATA_TYPE
                    = ASCII_REAL
    START_BYTE
                    = 152
   BYTES
                    = 6
   FORMAT
                    = "F6.3"
   UNIT
                    = "N/A"
   DESCRIPTION
                    = "Y component of unit vector aligned with electron
                        detector in ECLIPJ2000 coordinates"
END_OBJECT
                  = COLUMN
OBJECT
                  = COLUMN
                    = "EL Z ECLIPJ2000"
   NAME
   DATA_TYPE
                    = ASCII_REAL
                    = 159
   START BYTE
                    = 6
   BYTES
   FORMAT
                    = "F6.3"
                    = "N/A"
   UNIT
   DESCRIPTION
                    = "Z component of unit vector aligned with electron
                        detector in ECLIPJ2000 coordinates"
END_OBJECT
                  = COLUMN
OBJECT
                  = COLUMN
                    = "FC_X_ECLIPJ2000"
   DATA_TYPE
                    = ASCII_REAL
   START_BYTE
                    = 166
   BYTES
                    = 6
                    = "F6.3"
   FORMAT
                    = "N/A"
    UNIT
                    = "X component of unit vector aligned with Faraday cup
   DESCRIPTION
                       in ECLIPJ2000 coordinates"
END_OBJECT
                  = COLUMN
OBJECT
                  = COLUMN
   NAME
                    = "FC_Y_ECLIPJ2000"
   DATA_TYPE
                    = ASCII_REAL
                    = 173
   START_BYTE
   BYTES
                    = 6
   FORMAT
                    = "F6.3"
                    = "N/A"
   UNIT
   DESCRIPTION
                   = "Y component of unit vector aligned with Faraday cup
                       in ECLIPJ2000 coordinates"
END_OBJECT
                  = COLUMN
```



Document No. Issue/Rev. No.

Date

RO-ROL-ROMAP-EAICD 001 / 003

17-March-09

```
OBJECT
               = COLUMN
                 = "FC_Z_ECLIPJ2000"
   DATA_TYPE
                 = ASCII_REAL
   START_BYTE
                 = 180
   BYTES
                 = 6
                 = "F6.3"
   FORMAT
   UNIT
                 = "N/A"
                 = "Z component of unit vector aligned with Faraday cup
   DESCRIPTION
                   in ECLIPJ2000 coordinates"
END_OBJECT
                = COLUMN
/* Add index and type columns
                                                       * /
   Index column : measurement number
                                                       */
      Type column : measurement type (I1CRTE, I2CRTE)
OBJECT
                = COLUMN
              = "INDEX"
= INTEGER
   DATA_TYPE
   START_BYTE
                 = 187
                 = 5
   BYTES
   FORMAT
                 = "I5"
   UNIT
                 = "N/A"
   DESCRIPTION
                 = "Measurement index"
END_OBJECT
               = COLUMN
OBJECT
               = COLUMN
                 = "TYPE"
  NAME
   DATA_TYPE
                = CHARACTER
                 = 194
   START_BYTE
                 = 6
   BYTES
   FORMAT
                 = "N/A"
                 = "N/A"
   UNTT
   DESCRIPTION
                 = "Measurement type (I1CRTE, I2CRTE)"
END OBJECT
                = COLUMN
OBJECT
               = COLUMN
                 = "ENERGY"
   NAME
   DATA_TYPE
                 = ASCII_REAL
   START_BYTE
                 = 202
   BYTES
                 = 7
   FORMAT
                 = "F7.2"
                 = "ELECTRONVOLT"
   UNIT
   DESCRIPTION
                = "Energy bin number"
END_OBJECT
               = COLUMN
OBJECT
                = COLUMN
                 = "CURRENT"
   NAME
   DATA_TYPE
                 = ASCII_REAL
                = 210
   START_BYTE
   BYTES
                 = 6
                 = "F6.3"
   FORMAT
                 = "MICROAMPERE"
   UNIT
   DESCRIPTION
                 = "Sum of currents for elevation steps 1 to 16"
              = COLUMN
END_OBJECT
                 = COLUMN
OBJECT
   NAME
                 = "OVERFLOW FLAG"
   DATA_TYPE
                 = CHARACTER
                 = 218
   START_BYTE
                 = 16
   FORMAT
                 = "N/A"
   UNIT
                  = "N/A"
```



Document No. RO-ROL-ROMAP-EAICD Issue/Rev. No. 001 / 003

Issue/Rev. No. 001 / 003 Date 17-March-09

Page 101

```
DESCRIPTION = "String of 16 characters; each character corresponds
```

to an elevation step and may take one of the following

values :

0 : No overflow
1 : Overflow"

END_OBJECT = COLUMN

4.3.5.4.5 Ion spectrum definition (counts-angle distribution), parameter mode (channels 1 or 2)

```
OBJECT
                          = ROMAP SPM PAR ION CNA TABLE
    NAME
                          = ROMAP_SPM_PAR_ION_CNA
    INTERCHANGE_FORMAT
                          = ASCII
    ROWS
                          = 320
    ^STRUCTURE
                          = "ROMAP_SPM_PARC_ION_CNA.FMT"
    COLUMNS
                          = 26
    ROW_BYTES
                          = 287
END_OBJECT
                          = ROMAP_SPM_PAR_ION_CNA_TABLE
```

The structure of the TABLE object is described in the file ROMAP_SPM_PARC_ION_CNA.FMT as follows:

```
Contents of format file "ROMAP_SPM_PARC_ION_CNA.FMT"
/*
                  Ion spectrum definition (Level 3)
                                                                      * /
/*
      (I1CNTA, I2CNTA), parameter mode (channels 1 or 2)
/* Include the HEADER at the beginning of each measurement
  ****************
OBJECT
                   = COLUMN
                    = "UTC"
   NAME
   DATA_TYPE
                    = TIME
   START_BYTE
                    = 1
                    = 23
   DESCRIPTION
                    = "This column represents the UTC
                       Of the SPM spectrum in PDS standard format
                        YYYY-MM-DDThh:mm:ss.sss"
END OBJECT
                     = COLUMN
                  = COLUMN
OBJECT
   NAME
                   = "OBT"
   DATA_TYPE
                   = ASCII_REAL
                   = 25
   START_BYTE
                   = 15
   BYTES
                   = SECOND
   UNIT
   FORMAT
                   = "F15.5"
   DESCRIPTION
                   = "ROMAP 4 bytes counter representing the measurement
                       time synchronized with Lander On Board Time.
                       The time resolution is 0.03125 s"
                  = COLUMN
END_OBJECT
OBJECT
                  = COLUMN
   NAME
                   = "MODE"
                   = CHARACTER
   DATA TYPE
   START_BYTE
                   = 42
   BYTES
                   = 9
                   = "N/A"
   FORMAT
   UNIT
                   = "N/A"
   DESCRIPTION
                   = "SPM mode:
                       raw or parameter"
END_OBJECT
                  = COLUMN
OBJECT
                  = COLUMN
                   = "EXPOSITION_TIME"
   NAME
   DATA_TYPE
                   = CHARACTER
   START_BYTE
                   = 54
   BYTES
                    = 5
```



Document No. Issue/Rev. No.

Date

RO-ROL-ROMAP-EAICD 001 / 003

17-March-09

```
FORMAT
                    = "N/A"
                    = "N/A"
   UNIT
   DESCRIPTION
                    = "SPM exposition time setting:
                       short or long"
END_OBJECT
                  = COLUMN
OBJECT
                  = COLUMN
   NAME
                    = "CALIBRATION"
   DATA_TYPE
                    = CHARACTER
   START_BYTE
                   = 62
                    = 8
   BYTES
                    = "N/A"
   FORMAT
                    = "N/A"
   UNIT
   DESCRIPTION
                   = "SPM calibration status:
                       active or inactive"
                  = COLUMN
END_OBJECT
OBJECT
                  = COLUMN
                    = "CEM_SUPPLY"
   NAME
   DATA_TYPE
                   = ASCII_INTEGER
                   = 72
   START_BYTE
   BYTES
                    = 1
                    = "I1"
   FORMAT
   UNIT
                   = "N/A"
                   = "SPM CEM supply setting:
   DESCRIPTION
                       step number from 1 to 5"
END_OBJECT
                  = COLUMN
OBJECT
                  = COLUMN
                   = "RESOLUTION"
   NAME
   DATA_TYPE
                   = CHARACTER
                    = 75
   START_BYTE
                    = 4
   BYTES
   FORMAT
                   = "N/A"
                    = "N/A"
   UNTT
   DESCRIPTION
                    = "SPM resolution setting:
                       low or high"
END_OBJECT
                  = COLUMN
OBJECT
                  = COLUMN
                   = "ION_CHANNEL"
   DATA_TYPE
                    = CHARACTER
   START_BYTE
                    = 82
   BYTES
                    = 8
   FORMAT
                    = "N/A"
   UNIT
                    = "N/A"
                    = "Ion channel status:
   DESCRIPTION
                       Both_off
                       Ion1
                       Ion2
                       Both_on"
                  = COLUMN
END_OBJECT
                  = COLUMN
OBJECT
   NAME
                   = "EVEN_ODD"
                    = CHARACTER
   DATA_TYPE
   START_BYTE
                    = 93
   BYTES
                    = 8
   FORMAT
                    = "N/A"
   UNIT
                    = "N/A"
                    = "Indicates whether all energies
   DESCRIPTION
                     are transmitted (64 for full resolution and
                     32 for low resolution) or even/odd energies
                     alternatively. Takes the values:
                       even_odd or full"
END_OBJECT
                  = COLUMN
```



Document No. RO-ROL-ROMAP-EAICD

Issue/Rev. No. 001 / 003 Date 17-March-09

```
OBJECT
                  = COLUMN
                    = "I1_X_ECLIPJ2000"
   NAME
   DATA_TYPE
                    = ASCII_REAL
                    = 103
   START_BYTE
   BYTES
                    = 6
   FORMAT
                    = "F6.3"
                    = "N/A"
   UNIT
   DESCRIPTION
                    = "X component of unit vector aligned with Ion 1 detector
                       in ECLIPJ2000 coordinates"
END_OBJECT
                   = COLUMN
OBJECT
                   = COLUMN
   NAME
                    = "I1_Y_ECLIPJ2000"
   DATA_TYPE
                    = ASCII_REAL
   START_BYTE
                    = 110
   BYTES
                    = 6
   FORMAT
                    = "F6.3"
   UNIT
                    = "N/A"
   DESCRIPTION
                    = "Y component of unit vector aligned with Ion 1 detector
                       in ECLIPJ2000 coordinates"
END_OBJECT
                  = COLUMN
OBJECT
                  = COLUMN
   NAME
                    = "I1_Z_ECLIPJ2000"
   DATA_TYPE
                    = ASCII_REAL
   START_BYTE
                    = 117
                    = 6
   BYTES
                    = "F6.3"
   FORMAT
   UNIT
                    = "N/A"
   DESCRIPTION
                    = "Z component of unit vector aligned with Ion 1 detector
                       in ECLIPJ2000 coordinates"
                  = COLUMN
END_OBJECT
OBJECT
                  = COLUMN
                    = "I2_X_ECLIPJ2000"
   NAME
   DATA_TYPE
                    = ASCII_REAL
   START_BYTE
                    = 124
   BYTES
                    = 6
                    = "F6.3"
   FORMAT
                    = "N/A"
   UNTT
   DESCRIPTION
                   = "X component of unit vector aligned with Ion 2 detector
                       in ECLIPJ2000 coordinates"
END_OBJECT
                  = COLUMN
OBJECT
                  = COLUMN
                    = "I2_Y_ECLIPJ2000"
   NAME
   DATA_TYPE
                    = ASCII REAL
   START_BYTE
                    = 131
   BYTES
                    = 6
   FORMAT
                    = "F6.3"
                    = "N/A"
   UNIT
   DESCRIPTION
                    = "Y component of unit vector aligned with Ion 2 detector
                        in ECLIPJ2000 coordinates"
                  = COLUMN
END_OBJECT
OBJECT
                  = COLUMN
   NAME
                    = "I2_Z_ECLIPJ2000"
   DATA_TYPE
                    = ASCII_REAL
   START_BYTE
                    = 138
   BYTES
                    = 6
                    = "F6.3"
   FORMAT
    UNTT
                    = "N/A"
   DESCRIPTION
                    = "Z component of unit vector aligned with Ion 2 detector
                       in ECLIPJ2000 coordinates"
END_OBJECT
                  = COLUMN
OBJECT
                   = COLUMN
```

Document No. RO-ROL-ROMAP-EAICD Issue/Rev. No. 001 / 003

Date 17-March-09

```
NAME
                    = "EL_X_ECLIPJ2000"
   DATA_TYPE
                    = ASCII_REAL
                    = 145
    START_BYTE
   BYTES
                    = 6
   FORMAT
                    = "F6.3"
                    = "N/A"
   UNTT
   DESCRIPTION
                    = "X component of unit vector aligned with electron
                        detector in ECLIPJ2000 coordinates"
END OBJECT
                  = COLUMN
                  = COLUMN
OBJECT
   NAME
                    = "EL_Y_ECLIPJ2000"
                    = ASCII_REAL
   DATA TYPE
   START_BYTE
                    = 152
   BYTES
                    = 6
                    = "F6.3"
   FORMAT
   UNIT
                    = "N/A"
   DESCRIPTION
                    = "Y component of unit vector aligned with electron
                        detector in ECLIPJ2000 coordinates"
                  = COLUMN
END_OBJECT
OBJECT
                  = COLUMN
                    = "EL_Z_ECLIPJ2000"
   NAME
   DATA_TYPE
                    = ASCII_REAL
   START_BYTE
                    = 159
   BYTES
                    = 6
                    = "F6.3"
   FORMAT
                    = "N/A"
   UNIT
   DESCRIPTION
                    = "Z component of unit vector aligned with electron
                        detector in ECLIPJ2000 coordinates"
END_OBJECT
                  = COLUMN
OBJECT
                  = COLUMN
                    = "FC_X_ECLIPJ2000"
   DATA_TYPE
                    = ASCII_REAL
    START_BYTE
                    = 166
   BYTES
                    = 6
   FORMAT
                    = "F6.3"
                    = "N/A"
   UNIT
                    = "X component of unit vector aligned with Faraday cup
   DESCRIPTION
                       in ECLIPJ2000 coordinates"
                  = COLUMN
END OBJECT
OBJECT
                  = COLUMN
   NAME
                    = "FC_Y_ECLIPJ2000"
   DATA_TYPE
                    = ASCII_REAL
                    = 173
   START_BYTE
   BYTES
                    = 6
   FORMAT
                    = "F6.3"
   UNIT
                    = "N/A"
   DESCRIPTION
                    = "Y component of unit vector aligned with Faraday cup
                       in ECLIPJ2000 coordinates"
END_OBJECT
                  = COLUMN
OBJECT
                  = COLUMN
   NAME
                    = "FC_Z_ECLIPJ2000"
   DATA_TYPE
                    = ASCII_REAL
   START_BYTE
                    = 180
   BYTES
                    = 6
   FORMAT
                    = "F6.3"
                    = "N/A"
   UNTT
   DESCRIPTION
                    = "Z component of unit vector aligned with Faraday cup
                       in ECLIPJ2000 coordinates"
END_OBJECT
                  = COLUMN
/* ***********************************
/* Add index and type columns
```



Document No. Issue/Rev. No.

Date

RO-ROL-ROMAP-EAICD 001 / 003

17-March-09

Page 105

```
Index column : measurement number
       Type column : measurement type (I1CNTA or I2CNTA)
OBJECT
                 = COLUMN
                 = "INDEX"
   NAME
   DATA_TYPE
                  = INTEGER
   START_BYTE
                   = 187
                   = 5
   BYTES
   FORMAT
                   = "I5"
                   = "N/A"
   UNTT
                   = "Measurement index"
   DESCRIPTION
END OBJECT
                 = COLUMN
OBJECT
                 = COLUMN
                   = "TYPE"
   NAME
   DATA_TYPE
                   = CHARACTER
   START_BYTE
                   = 194
                   = 6
   BYTES
                   = "N/A"
   FORMAT
                   = "N/A"
   UNTT
   DESCRIPTION
                   = "Measurement type (I1CNTA or I2CNTA)"
                 = COLUMN
END OBJECT
OBJECT
                 = COLUMN
                   = "ANGLE "
   NAME
   DATA_TYPE
                   = ASCII_REAL
                   = 202
   START_BYTE
   BYTES
                   = 7
                   = "F7.2"
   FORMAT
                   = "DEGREE"
   UNIT
   DESCRIPTION
                  = "Elevation step"
END_OBJECT
                 = COLUMN
OBJECT
                 = COLUMN
   NAME
                   = "COUNTS"
   DATA_TYPE
                   = ASCII REAL
                  = 210
   START_BYTE
   BYTES
                   = 10
                   = "F10.2"
   FORMAT
                   = "CM**-2*S**-1"
   UNIT
   DESCRIPTION
                   = "Sum of counts for energy steps 0 to 31
                      Or 0 to 63"
END_OBJECT
                 = COLUMN
OBJECT
                  = COLUMN
   NAME
                   = "OVERFLOW FLAG"
   DATA_TYPE
                   = CHARACTER
                   = 222
   START_BYTE
   BYTES
                   = 64
   FORMAT
                   = "N/A"
                   = "N/A"
   TINIT
                   = "String of 64 characters ; each character corresponds
   DESCRIPTION
                      to a step of energy and may take one of the following
                      values :
                                0 : No overflow
                                1 : Overflow
                       In low resolution the 32 last characters are unused
                      and set to blank "
END_OBJECT
                    = COLUMN
4.3.5.4.6 Ion spectrum definition (current-angle), parameter mode (channels 1 or 2)
                          = ROMAP_SPM_PAR_ION_CRA_TABLE
 OBJECT
                          = ROMAP_SPM_PAR_ION_CRA
     NAME
     INTERCHANGE_FORMAT
```

= ASCII



Document No. Issue/Rev. No.

RO-ROL-ROMAP-EAICD

Issue/Rev. No. 001 / 003 Date 17-March-09

Page 106

```
ROWS = 320

^STRUCTURE = "ROMAP_SPM_PARC_ION_CRA.FMT"

COLUMNS = 26

ROW_BYTES = 283

END_OBJECT = ROMAP_SPM_PAR_ION_CRA_TABLE
```

The structure of the TABLE object is described in the file ROMAP_SPM_PARC_ION_CRA.FMT as follows:

```
Contents of format file "ROMAP_SPM_PARC_ION_CRA.FMT"
                   Ion spectrum definition
                                           (Level 3)
/*
     (I1CRTA, I2CRTA), parameter mode (channels 1 or 2)
/* Include the HEADER at the beginning of each measurement
OBJECT
                   = COLUMN
                    = "UTC"
   DATA_TYPE
                    = TIME
   START_BYTE
                    = 1
                    = 23
   DESCRIPTION
                    = "This column represents the UTC
                       Of the SPM spectrum in PDS standard format
                       YYYY-MM-DDThh:mm:ss.sss"
END_OBJECT
                    = COLUMN
OBJECT
                 = COLUMN
                   = "OBT"
   DATA_TYPE
                   = ASCII_REAL
   START_BYTE
                   = 25
                   = 15
   BYTES
   UNIT
                   = SECOND
   FORMAT
                   = "F15.5"
   DESCRIPTION
                   = "ROMAP 4 bytes counter representing the measurement
                      time synchronized with Lander On Board Time.
                      The time resolution is 0.03125 \ \text{s"}
END_OBJECT
                 = COLUMN
OBJECT
                 = COLUMN
   NAME
                   = "MODE"
   DATA_TYPE
                   = CHARACTER
   START_BYTE
                  = 42
                   = 9
   BYTES
   FORMAT
                   = "N/A"
                   = "N/A"
   UNIT
   DESCRIPTION
                   = "SPM mode:
                      raw or parameter"
END_OBJECT
                 = COLUMN
OBJECT
                 = COLUMN
   NAME
                   = "EXPOSITION_TIME"
   DATA_TYPE
                   = CHARACTER
   START_BYTE
                   = 54
   BYTES
                   = "N/A"
   FORMAT
                   = "N/A"
   DESCRIPTION
                  = "SPM exposition time setting:
                      short or long"
END_OBJECT
                 = COLUMN
OBJECT
                 = COLUMN
                   = "CALIBRATION"
   NAME
   DATA_TYPE
                  = CHARACTER
   START_BYTE
                   = 62
   BYTES
                   = 8
   FORMAT
                   = "N/A"
                   = "N/A"
   UNIT
```



NAME

ROMAP EAICD

Document No. Issue/Rev. No.

RO-ROL-ROMAP-EAICD 001 / 003

Date 17-March-09 Page 107

```
DESCRIPTION
                   = "SPM calibration status:
                       active or inactive"
END_OBJECT
                  = COLUMN
OBJECT
                  = COLUMN
   NAME
                   = "CEM SUPPLY"
   DATA_TYPE
                   = ASCII_INTEGER
   START_BYTE
                    = 72
                    = 1
   BYTES
   FORMAT
                    = "I1"
                    = "N/A"
   UNTT
   DESCRIPTION
                    = "SPM CEM supply setting:
                       step number from 1 to 5"
                  = COLUMN
END_OBJECT
OBJECT
                  = COLUMN
   NAME
                    = "RESOLUTION"
   DATA_TYPE
                    = CHARACTER
                    = 75
   START_BYTE
                    = 4
   BYTES
                    = "N/A"
   FORMAT
    UNIT
                    = "N/A"
   DESCRIPTION
                   = "SPM resolution setting:
                      low or high"
END_OBJECT
                  = COLUMN
OBJECT
                  = COLUMN
   NAME
                    = "ION_CHANNEL"
   DATA_TYPE
                    = CHARACTER
   START_BYTE
                    = 82
   BYTES
                    = 8
                    = "N/A"
   FORMAT
                    = "N/A"
   UNIT
   DESCRIPTION
                    = "Ion channel status:
                       Both_off
                        Ion1
                       Ion2
                       Both_on"
                  = COLUMN
END OBJECT
OBJECT
                  = COLUMN
                    = "EVEN ODD"
   NAME
   DATA_TYPE
                    = CHARACTER
   START_BYTE
                    = 93
   BYTES
                    = 8
   FORMAT
                    = "N/A"
                    = "N/A"
   UNIT
   DESCRIPTION
                    = "Indicates whether all energies
                     are transmitted (64 for full resolution and
                      32 for low resolution) or even/odd energies
                     alternatively. Takes the values:
                       even_odd or full"
END_OBJECT
                  = COLUMN
OBJECT
                  = COLUMN
   NAME
                    = "I1_X_ECLIPJ2000"
   DATA_TYPE
                    = ASCII_REAL
   START_BYTE
                    = 103
   BYTES
                    = 6
   FORMAT
                    = "F6.3"
                    = "N/A"
   UNTT
   DESCRIPTION
                   = "X component of unit vector aligned with Ion 1 detector
                       in ECLIPJ2000 coordinates"
END_OBJECT
                  = COLUMN
OBJECT
                  = COLUMN
```

= "I1_Y_ECLIPJ2000"



Document No. RO-ROL-ROMAP-EAICD Issue/Rev. No. 001 / 003

Issue/Rev. No. 001 / 003 Date 17-March-09

```
DATA_TYPE
                    = ASCII_REAL
                    = 110
    START_BYTE
   BYTES
                    = 6
                    = "F6.3"
   FORMAT
                    = "N/A"
   UNTT
   DESCRIPTION
                   = "Y component of unit vector aligned with Ion 1 detector
                       in ECLIPJ2000 coordinates"
END_OBJECT
                  = COLUMN
OBJECT
                  = COLUMN
   NAME
                    = "I1_Z_ECLIPJ2000"
   DATA_TYPE
                    = ASCII_REAL
   START_BYTE
                    = 117
   BYTES
                    = 6
   FORMAT
                    = "F6.3"
                    = "N/A"
   UNTT
   DESCRIPTION
                    = "Z component of unit vector aligned with Ion 1 detector
                       in ECLIPJ2000 coordinates"
END_OBJECT
                  = COLUMN
OBJECT
                  = COLUMN
                    = "I2_X_ECLIPJ2000"
   NAME
   DATA_TYPE
                    = ASCII_REAL
                    = 124
   START_BYTE
   BYTES
                    = 6
   FORMAT
                    = "F6.3"
                    = "N/A"
   UNIT
   DESCRIPTION
                   = "X component of unit vector aligned with Ion 2 detector
                       in ECLIPJ2000 coordinates"
END_OBJECT
                  = COLUMN
OBJECT
                  = COLUMN
   NAME
                    = "I2_Y_ECLIPJ2000"
   DATA_TYPE
                    = ASCII_REAL
   START_BYTE
                    = 131
   BYTES
                    = 6
   FORMAT
                    = "F6.3"
                    = "N/A"
   UNIT
                    = "Y component of unit vector aligned with Ion 2 detector
   DESCRIPTION
                        in ECLIPJ2000 coordinates"
END_OBJECT
                  = COLUMN
OBJECT
                  = COLUMN
   NAME
                    = "I2_Z_ECLIPJ2000"
   DATA TYPE
                    = ASCII_REAL
   START_BYTE
                    = 138
   BYTES
                    = 6
                    = "F6.3"
   FORMAT
                    = "N/A"
   DESCRIPTION
                    = "Z component of unit vector aligned with Ion 2 detector
                       in ECLIPJ2000 coordinates"
END_OBJECT
                  = COLUMN
OBJECT
                  = COLUMN
   NAME:
                    = "EL_X_ECLIPJ2000"
   DATA_TYPE
                    = ASCII_REAL
   START_BYTE
                    = 145
   BYTES
                    = 6
   FORMAT
                    = "F6.3"
                    = "N/A"
   UNIT
   DESCRIPTION
                    = "X component of unit vector aligned with electron
                        detector in ECLIPJ2000 coordinates"
END_OBJECT
                  = COLUMN
OBJECT
                  = COLUMN
   NAME
                    = "EL_Y_ECLIPJ2000"
   DATA_TYPE
                    = ASCII_REAL
   START_BYTE
                    = 152
```



Document No. RO-ROL-ROMAP-EAICD

Issue/Rev. No. 001 / 003 Date 17-March-09

```
BYTES
                   = 6
                   = "F6.3"
   FORMAT
                   = "N/A"
   DESCRIPTION
                   = "Y component of unit vector aligned with electron
                       detector in ECLIPJ2000 coordinates"
END OBJECT
                 = COLUMN
OBJECT
                 = COLUMN
                   = "EL_Z_ECLIPJ2000"
   NAME
   DATA_TYPE
                   = ASCII_REAL
                   = 159
   START_BYTE
   BYTES
                   = 6
                   = "F6.3"
   FORMAT
                   = "N/A"
   UNTT
   DESCRIPTION
                   = "Z component of unit vector aligned with electron
                      detector in ECLIPJ2000 coordinates"
END_OBJECT
                 = COLUMN
OBJECT
                 = COLUMN
                  = "FC_X_ECLIPJ2000"
   DATA_TYPE
                   = ASCII_REAL
   START_BYTE
                   = 166
                   = 6
   BYTES
                   = "F6.3"
   FORMAT
   UNIT
                   = "N/A"
   DESCRIPTION
                   = "X component of unit vector aligned with Faraday cup
                      in ECLIPJ2000 coordinates"
END OBJECT
                 = COLUMN
OBJECT
                 = COLUMN
   NAME
                   = "FC_Y_ECLIPJ2000"
                   = ASCII_REAL
   DATA_TYPE
                   = 173
   START_BYTE
   BYTES
                   = 6
                   = "F6.3"
   FORMAT
   UNIT
                   = "N/A"
   DESCRIPTION
                   = "Y component of unit vector aligned with Faraday cup
                     in ECLIPJ2000 coordinates"
                 = COLUMN
END OBJECT
OBJECT
                 = COLUMN
                   = "FC_Z_ECLIPJ2000"
   NAME
   DATA_TYPE
                   = ASCII_REAL
   START_BYTE
                   = 180
   BYTES
                   = 6
   FORMAT
                   = "F6.3"
                   = "N/A"
   UNIT
   DESCRIPTION
                   = "Z component of unit vector aligned with Faraday cup
                      in ECLIPJ2000 coordinates"
END_OBJECT
                 = COLUMN
/* *********************************
/* Add index and type columns
                                                            * /
/*
       Index column : measurement number
      Type column: measurement type (I1CRTA, I2CRTA)
OBJECT
                 = COLUMN
                   = "INDEX"
   NAME
   DATA_TYPE
                   = INTEGER
                   = 187
   START_BYTE
   BYTES
                   = 5
                   = "I5"
   FORMAT
                   = "N/A"
   UNIT
   DESCRIPTION
                   = "Measurement index"
END_OBJECT
                 = COLUMN
```



Document No. RO-ROL-ROMAP-EAICD

Issue/Rev. No. 001 / 003 Date 17-March-09

Page 110

```
OBJECT
                 = COLUMN
                   = "TYPE"
   NAME
   DATA_TYPE
                  = CHARACTER
                   = 194
   START_BYTE
   BYTES
                   = 6
   FORMAT
                   = "N/A"
                   = "N/A"
   UNIT
   DESCRIPTION
                   = "Measurement type (I1CRTA, I2CRTA)"
END_OBJECT
                 = COLUMN
/* ***************** */
OBJECT
                 = COLUMN
                  = "ANGLE"
   NAME
   DATA_TYPE
                   = ASCII_REAL
   START_BYTE
                  = 202
   BYTES
                  = 7
                  = "F7.2"
   FORMAT
                   = "DEGREE"
   UNTT
   DESCRIPTION
                  = "Elevation step"
END_OBJECT
                = COLUMN
OBJECT
                 = COLUMN
   NAME
                  = "CURRENT"
   DATA_TYPE
                   = ASCII_REAL
   START_BYTE
                   = 210
                  = 6
   BYTES
                  = "F6.3"
   FORMAT
   UNIT
                   = "MICROAMPERE"
   DESCRIPTION
                  = "Sum of currents for energy steps 0 to 31
                     Or 0 to 63"
                 = COLUMN
END_OBJECT
OBJECT
                  = COLUMN
                   = "OVERFLOW_FLAG"
   NAME
   DATA_TYPE
                   = CHARACTER
   START_BYTE
                   = 218
   BYTES
                   = 64
                   = "N/A"
   FORMAT
                   = "N/A"
   UNTT
   DESCRIPTION
                   = "String of 64 characters ; each character corresponds
                      to a step of energy and may take one of the following
                      values :
                                0 : No overflow
                                1 : Overflow
                      In low resolution the 32 last characters are unused
                      and set to blank "
END_OBJECT
                   = COLUMN
```

4.3.5.4.7 Faraday cup current-energy distribution

FC TABLE object for PAR mode OBJECT = ROMAP SPM PAR FC TABLE NAME = ROMAP_SPM_PAR_FC INTERCHANGE_FORMAT = ASCII = 180 ROWS COLUMNS = 24 ROW_BYTES = 212 ^STRUCTURE = "ROMAP_SPM_FCC.FMT" END_OBJECT = ROMAP_SPM_PAR_FC_TABLE

FC TABLE object for RAW mode

OBJECT = ROMAP_SPM_RAW_FC_TABLE NAME = ROMAP_SPM_RAW_FC

INTERCHANGE_FORMAT = ASCII



Document No. ROIssue/Rev. No. 00

RO-ROL-ROMAP-EAICD 001 / 003

Date 17-March-09 Page 111

ROWS = 34 COLUMNS = 24 ROW_BYTES = 212

^STRUCTURE = "ROMAP_SPM_FCC.FMT" END_OBJECT = ROMAP_SPM_RAW_FC_TABLE

The structure of the TABLE object is described in the file ROMAP_SPM_FCC.FMT as follows:

```
Contents of format file "ROMAP_SPM_FCC.FMT"
     Faraday cup current-energy distribution
                                         (Level 3)
/* Include the HEADER at the beginning of each measurement
OBJECT
                  = COLUMN
                  = "UTC"
   NAME
                 = TIME
   DATA_TYPE
   START_BYTE
                  = 1
   BYTES
                  = 23
                  = "This column represents the UTC
   DESCRIPTION
                     Of the SPM spectrum in PDS standard format
                     YYYY-MM-DDThh:mm:ss.sss"
                  = COLUMN
END OBJECT
OBJECT
                = COLUMN
   NAME
               = "UD1
= ASCII_REAL
                 = "OBT"
   DATA_TYPE
   START_BYTE
                 = 25
   BYTES
                  = 15
                 = SECOND
   UNTT
   FORMAT
                 = "F15.5"
   DESCRIPTION
                 = "ROMAP 4 bytes counter representing the measurement
                     time synchronized with Lander On Board Time.
                    The time resolution is 0.03125 s"
                = COLUMN
END_OBJECT
                = COLUMN
OBJECT
   NAME
                 = "MODE"
                  = CHARACTER
   DATA TYPE
                 = 42
   START_BYTE
                 = 9
   BYTES
                 = "N/A"
   FORMAT
   UNIT
                  = "N/A"
   DESCRIPTION
                 = "SPM mode:
                    raw or parameter"
END_OBJECT
                = COLUMN
OBJECT
                = COLUMN
   NAME
                = "EXPOSITION_TIME"
   DATA_TYPE
                 = CHARACTER
                 = 54
   START_BYTE
   BYTES
                 = 5
                  = "N/A"
   FORMAT
                  = "N/A"
   UNIT
   DESCRIPTION
                = "SPM exposition time setting:
                    short or long"
END_OBJECT
                = COLUMN
OBJECT
                = COLUMN
                 = "CALIBRATION"
                 = CHARACTER
   DATA_TYPE
   START_BYTE
                 = 62
   BYTES
                  = 8
                  = "N/A"
   FORMAT
   UNIT
                 = "N/A"
                = "SPM calibration status:
   DESCRIPTION
```



Document No. Issue/Rev. No.

Date

RO-ROL-ROMAP-EAICD 001 / 003

17-March-09 Page 112

```
active or inactive"
END_OBJECT
                  = COLUMN
OBJECT
                  = COLUMN
   NAME
                    = "CEM_SUPPLY"
                    = ASCII_INTEGER
   DATA TYPE
                    = 72
   START_BYTE
   BYTES
                    = 1
                    = "I1"
   FORMAT
   UNIT
                    = "N/A"
   DESCRIPTION
                   = "SPM CEM supply setting:
                        step number from 1 to 5"
END OBJECT
                  = COLUMN
OBJECT
                  = COLUMN
                    = "RESOLUTION"
   NAME
   DATA_TYPE
                    = CHARACTER
   START_BYTE
                    = 75
                    = 4
   BYTES
                    = "N/A"
   FORMAT
                    = "N/A"
   UNTT
   DESCRIPTION
                    = "SPM resolution setting:
                       low or high"
END_OBJECT
                  = COLUMN
OBJECT
                  = COLUMN
                  = "ION_CHANNEL"
= CHARACTER
   DATA_TYPE
   START_BYTE
                    = 82
   BYTES
                    = 8
   FORMAT
                    = "N/A"
                    = "N/A"
   UNIT
                    = "Ion channel status:
   DESCRIPTION
                       Both_off
                        Ion1
                        Ion2
                        Both on"
END_OBJECT
                  = COLUMN
                  = COLUMN
OBJECT
                   = "EVEN_ODD"
   DATA_TYPE
                    = CHARACTER
   START_BYTE
                    = 93
   BYTES
                    = 8
   FORMAT
                    = "N/A"
   UNIT
                     = "N/A"
                     = "Indicates whether all energies
   DESCRIPTION
                     are transmitted (64 for full resolution and
                      32 for low resolution) or even/odd energies
                      alternatively. Takes the values:
                        even_odd or full"
END_OBJECT
                   = COLUMN
                  = COLUMN
OBJECT
   NAME
                    = "I1_X_ECLIPJ2000"
   DATA_TYPE
                    = ASCII_REAL
   START_BYTE
                    = 103
   BYTES
                    = 6
                    = "F6.3"
   FORMAT
   UNIT
                    = "N/A"
   DESCRIPTION
                   = "X component of unit vector aligned with Ion 1 detector
                       in ECLIPJ2000 coordinates"
                  = COLUMN
END OBJECT
OBJECT
                  = COLUMN
   NAME
                   = "I1_Y_ECLIPJ2000"
   DATA_TYPE
                     = ASCII_REAL
```



BYTES

= 6

ROMAP EAICD

Document No. RO-ROL-ROMAP-EAICD

Issue/Rev. No. 001 / 003 Date 17-March-09

```
START_BYTE
                    = 110
   BYTES
                    = 6
                    = "F6.3"
   FORMAT
                    = "N/A"
   UNTT
   DESCRIPTION
                    = "Y component of unit vector aligned with Ion 1 detector
                        in ECLIPJ2000 coordinates"
                   = COLUMN
END OBJECT
OBJECT
                   = COLUMN
                    = "I1_Z_ECLIPJ2000"
                    = ASCII_REAL
   DATA_TYPE
   START_BYTE
                    = 117
                    = 6
   BYTES
   FORMAT
                    = "F6.3"
   UNIT
                     = "N/A"
                    = "Z component of unit vector aligned with Ion 1 detector
   DESCRIPTION
                       in ECLIPJ2000 coordinates"
                  = COLUMN
END OBJECT
OBJECT
                   = COLUMN
   NAME
                    = "I2_X_ECLIPJ2000"
   DATA_TYPE
                    = ASCII_REAL
   START_BYTE
                     = 124
                    = 6
   BYTES
                    = "F6.3"
   FORMAT
   UNIT
                    = "N/A"
   DESCRIPTION
                    = "X component of unit vector aligned with Ion 2 detector
                        in ECLIPJ2000 coordinates"
                   = COLUMN
END OBJECT
OBJECT
                  = COLUMN
   NAME
                    = "I2_Y_ECLIPJ2000"
                    = ASCII_REAL
   DATA_TYPE
                    = 131
   START_BYTE
   BYTES
                    = 6
                    = "F6.3"
   FORMAT
   UNIT
                     = "N/A"
   DESCRIPTION
                     = "Y component of unit vector aligned with Ion 2 detector
                        in ECLIPJ2000 coordinates"
END OBJECT
                   = COLUMN
OBJECT
                   = COLUMN
   NAME
                    = "I2_Z_ECLIPJ2000"
   DATA_TYPE
                    = ASCII_REAL
   START_BYTE
                    = 138
   BYTES
                    = 6
   FORMAT
                    = "F6.3"
                    = "N/A"
   UNIT
   DESCRIPTION
                     = "Z component of unit vector aligned with Ion 2 detector
                        in ECLIPJ2000 coordinates"
                   = COLUMN
END_OBJECT
OBJECT
                   = COLUMN
                    = "EL_X_ECLIPJ2000"
   NAME
                    = ASCII_REAL
   DATA TYPE
    START_BYTE
                    = 145
   BYTES
                    = 6
                    = "F6.3"
   FORMAT
   UNIT
                    = "N/A"
   DESCRIPTION
                    = "X component of unit vector aligned with electron
                         detector in ECLIPJ2000 coordinates"
END_OBJECT
                   = COLUMN
OBJECT
                   = COLUMN
                    = "EL_Y_ECLIPJ2000"
   NAME
   DATA_TYPE
                    = ASCII_REAL
   START_BYTE
                    = 152
```



Document No. RO-ROL-ROMAP-EAICD

Issue/Rev. No. 001 / 003 Date 17-March-09

```
= "F6.3"
   FORMAT
                  = "N/A"
   UNIT
   DESCRIPTION
                  = "Y component of unit vector aligned with electron
                      detector in ECLIPJ2000 coordinates"
END_OBJECT
                 = COLUMN
OBJECT
                = COLUMN
   NAME
                  = "EL_Z_ECLIPJ2000"
   DATA_TYPE
                  = ASCII_REAL
   START_BYTE
                 = 159
   BYTES
                  = 6
   FORMAT
                  = "F6.3"
                  = "N/A"
   UNIT
   DESCRIPTION
                 = "Z component of unit vector aligned with electron
                     detector in ECLIPJ2000 coordinates"
                = COLUMN
END_OBJECT
OBJECT
                = COLUMN
                  = "FC_X_ECLIPJ2000"
   NAME
   DATA_TYPE
                 = ASCII_REAL
   START_BYTE
                  = 166
   BYTES
                  = 6
                  = "F6.3"
   FORMAT
   UNTT
                  = "N/A"
   DESCRIPTION
                 = "X component of unit vector aligned with Faraday cup
                     in ECLIPJ2000 coordinates"
                = COLUMN
END_OBJECT
OBJECT
                = COLUMN
                  = "FC_Y_ECLIPJ2000"
   NAME
   DATA_TYPE
                 = ASCII_REAL
                  = 173
   START_BYTE
                  = 6
   BYTES
   FORMAT
                  = "F6.3"
                  = "N/A"
   UNTT
   DESCRIPTION
                  = "Y component of unit vector aligned with Faraday cup
                    in ECLIPJ2000 coordinates"
                = COLUMN
END_OBJECT
OBJECT
                = COLUMN
                 = "FC_Z_ECLIPJ2000"
   DATA_TYPE
                  = ASCII_REAL
   START_BYTE
                  = 180
   BYTES
                  = 6
   FORMAT
                  = "F6.3"
                  = "N/A"
   UNTT
                  = "Z component of unit vector aligned with Faraday cup
   DESCRIPTION
                     in ECLIPJ2000 coordinates"
END OBJECT
                = COLUMN
/* Add index column
                                                         * /
      Index column : measurement number
OBJECT
                = COLUMN
                  = "INDEX"
   NAME
   DATA_TYPE
                  = INTEGER
   START_BYTE
                  = 187
   BYTES
                  = "I5"
   FORMAT
                  = "N/A"
   UNTT
                  = "Measurement index"
   DESCRIPTION
END_OBJECT
                = COLUMN
```



RO-ROL-ROMAP-EAICD Document No.

Issue/Rev. No. 001 / 003 17-March-09

Page 115

Date

```
OBJECT
                    = COLUMN
                    = "ENERGY"
   NAME
   DATA_TYPE
                   = ASCII_REAL
                   = 193
   START_BYTE
                    = 7
   BYTES
   FORMAT
                   = "F7.2"
                   = "ELECTRONVOLT"
   UNIT
   DESCRIPTION
                    = "Energy step"
                   = COLUMN
END_OBJECT
OBJECT
                    = COLUMN
   NAME
                    = "CURRENT"
                = ASCII_REAL
= 201
   DATA_TYPE
   START_BYTE
   BYTES
                    = 10
                   = "F10.2"
   FORMAT
   UNIT
                   = "NANOAMPERE"
   DESCRIPTION
                 = "Faraday cup Current "
                    = COLUMN
END_OBJECT
```

4.3.5.4.8 Electron spectrum (count-energy distribution)

Electron spectrum TABLE object for PAR mode

```
OBJECT
                         = ROMAP_SPM_PAR_ELEC_TABLE
   NAME
                         = ROMAP_SPM_PAR_ELEC
   INTERCHANGE_FORMAT
                       = ASCII
   ROWS
                         = 320
   COLUMNS
                         = 24
   ROW BYTES
                         = 210
    ^STRUCTURE
                         = "ROMAP_SPM_ELECC.FMT"
                         = ROMAP_SPM_PAR_ELEC_TABLE
END_OBJECT
```

Electron spectrum TABLE object for RAW mode

```
OBJECT
                         = ROMAP_SPM_RAW_ELEC_TABLE
                         = ROMAP_SPM_RAW_ELEC
   NAME
    INTERCHANGE_FORMAT = ASCII
    ROWS
                         = 32
   COLUMNS
                         = 24
    ROW_BYTES
                         = 210
    ^STRUCTURE
                         = "ROMAP SPM ELECC.FMT"
END_OBJECT
                         = ROMAP_SPM_RAW_ELEC_TABLE
```

The structure of the TABLE object is described in the file ROMAP_SPM_ELECC.FMT as follows:

```
Contents of format file "ROMAP_SPM_ELECC.FMT"
        Electron spectrum (count-energy distribution) (Level 3)
/* Include the HEADER at the beginning of each measurement
OBJECT
                = COLUMN
   NAME
                 = "UTC"
   DATA_TYPE
                 = TIME
   START_BYTE
                 = 1
   DESCRIPTION
                 = "This column represents the UTC
                    Of the SPM spectrum in PDS standard format
                    YYYY-MM-DDThh:mm:ss.sss"
END_OBJECT
                  = COLUMN
```



Document No. RO-ROL-ROMAP-EAICD Issue/Rev. No. 001 / 003

Date 17-March-09

Page 116

```
= COLUMN
OBJECT
                   = "OBT"
   DATA_TYPE
                   = ASCII_REAL
                   = 25
   START_BYTE
                   = 15
   BYTES
   UNIT
                   = SECOND
   FORMAT
                   = "F15.5"
                  = "ROMAP 4 bytes counter representing the measurement
   DESCRIPTION
                      time synchronized with Lander On Board Time.
                       The time resolution is 0.03125 s"
END_OBJECT
                  = COLUMN
OBJECT
                  = COLUMN
   NAME
                    = "MODE"
   DATA_TYPE
                   = CHARACTER
   START_BYTE
                   = 42
   BYTES
                   = 9
                   = "N/A"
   FORMAT
                   = "N/A"
   UNIT
   DESCRIPTION
                  = "SPM mode:
                       raw or parameter"
END_OBJECT
                 = COLUMN
OBJECT
                  = COLUMN
   NAME
                   = "EXPOSITION_TIME"
                = LALUZ_
= CHARACTER
   DATA_TYPE
                  = 54
   START_BYTE
   BYTES
                   = 5
                   = "N/A"
   FORMAT
                   = "N/A"
   UNIT
   DESCRIPTION
                  = "SPM exposition time setting:
                       short or long"
END_OBJECT
                 = COLUMN
OBJECT
                 = COLUMN
                   = "CALIBRATION"
   NAME
                  = CHARACTER
   DATA_TYPE
                   = 62
   START_BYTE
                   = 8
   BYTES
   FORMAT
                   = "N/A"
                    = "N/A"
   UNIT
   DESCRIPTION
                   = "SPM calibration status:
                       active or inactive"
END_OBJECT
                  = COLUMN
OBJECT
                  = COLUMN
                 = "CEM_SUPPLY"
= ASCII_INTEGER
= 72
   DATA_TYPE
   START_BYTE
   BYTES
                   = 1
                   = "I1"
   FORMAT
   UNIT
                    = "N/A"
   DESCRIPTION
                   = "SPM CEM supply setting:
                     step number from 1 to 5"
                 = COLUMN
END_OBJECT
OBJECT
                  = COLUMN
   NAME
                   = "RESOLUTION"
   DATA_TYPE
                    = CHARACTER
   START_BYTE
                  = 75
   BYTES
                   = 4
                    = "N/A"
   FORMAT
                    = "N/A"
   UNIT
   DESCRIPTION
                  = "SPM resolution setting:
                      low or high"
```

= COLUMN

END_OBJECT



Document No. RO-ROL-ROMAP-EAICD

Issue/Rev. No. 001 / 003 Date 17-March-09

```
OBJECT
                  = COLUMN
                    = "ION_CHANNEL"
   DATA_TYPE
                    = CHARACTER
   START_BYTE
                    = 82
   BYTES
                    = 8
   FORMAT
                    = "N/A"
   UNIT
                    = "N/A"
                    = "Ion channel status:
   DESCRIPTION
                       Both_off
                        Ton1
                        Ion2
                        Both on"
                   = COLUMN
END_OBJECT
OBJECT
                  = COLUMN
   NAME
                    = "EVEN_ODD"
   DATA_TYPE
                    = CHARACTER
                    = 93
   START_BYTE
                    = 8
   BYTES
   FORMAT
                     = "N/A"
   UNIT
                     = "N/A"
                     = "Indicates whether all energies
   DESCRIPTION
                     are transmitted (64 for full resolution and
                      32 for low resolution) or even/odd energies
                      alternatively. Takes the values:
                        even_odd or full"
                   = COLUMN
END_OBJECT
OBJECT
                  = COLUMN
   NAME
                    = "I1_X_ECLIPJ2000"
                    = ASCII_REAL
   DATA_TYPE
                    = 103
   START_BYTE
   BYTES
                    = 6
                    = "F6.3"
   FORMAT
   UNIT
                     = "N/A"
   DESCRIPTION
                     = "X component of unit vector aligned with Ion 1 detector
                        in ECLIPJ2000 coordinates"
                   = COLUMN
END OBJECT
OBJECT
                   = COLUMN
   NAME
                    = "I1_Y_ECLIPJ2000"
   DATA_TYPE
                    = ASCII_REAL
   START_BYTE
                    = 110
   BYTES
                    = 6
   FORMAT
                    = "F6.3"
                    = "N/A"
   UNIT
   DESCRIPTION
                     = "Y component of unit vector aligned with Ion 1 detector
                        in ECLIPJ2000 coordinates"
END_OBJECT
                   = COLUMN
OBJECT
                   = COLUMN
                    = "I1_Z_ECLIPJ2000"
   NAME
                    = ASCII_REAL
   DATA TYPE
    START_BYTE
                    = 117
   BYTES
                    = 6
                    = "F6.3"
   FORMAT
   UNIT
                    = "N/A"
   DESCRIPTION
                    = "Z component of unit vector aligned with Ion 1 detector
                        in ECLIPJ2000 coordinates"
END_OBJECT
                   = COLUMN
OBJECT
                   = COLUMN
                    = "I2_X_ECLIPJ2000"
   NAME
   DATA_TYPE
                    = ASCII_REAL
   START_BYTE
                    = 124
   BYTES
                     = 6
```



START_BYTE

BYTES

= 166

= 6

ROMAP EAICD

Document No. RO-ROL-ROMAP-EAICD

Issue/Rev. No. 001 / 003 Date 17-March-09

```
= "F6.3"
    FORMAT
                     = "N/A"
    UNIT
   DESCRIPTION
                     = "X component of unit vector aligned with Ion 2 detector
                        in ECLIPJ2000 coordinates"
END_OBJECT
                   = COLUMN
OBJECT
                   = COLUMN
   NAME
                    = "I2_Y_ECLIPJ2000"
   DATA_TYPE
                    = ASCII_REAL
   START_BYTE
                    = 131
   BYTES
                     = 6
                     = "F6.3"
   FORMAT
                     = "N/A"
   UNIT
                    = "Y component of unit vector aligned with Ion 2 detector
   DESCRIPTION
                        in ECLIPJ2000 coordinates"
END_OBJECT
                   = COLUMN
OBJECT
                   = COLUMN
                     = "I2_Z_ECLIPJ2000"
   NAME
                    = ASCII_REAL
   DATA_TYPE
    START_BYTE
                    = 138
   BYTES
                     = 6
                    = "F6.3"
   FORMAT
   UNIT
                     = "N/A"
   DESCRIPTION
                    = "Z component of unit vector aligned with Ion 2 detector
                        in ECLIPJ2000 coordinates"
                   = COLUMN
END_OBJECT
OBJECT
                   = COLUMN
                    = "EL_X_ECLIPJ2000"
   NAME
   DATA_TYPE
                    = ASCII_REAL
                    = 145
   START_BYTE
                    = 6
   BYTES
   FORMAT
                    = "F6.3"
                     = "N/A"
   UNTT
   DESCRIPTION
                     = "X component of unit vector aligned with electron
                        detector in ECLIPJ2000 coordinates"
                   = COLUMN
END_OBJECT
OBJECT
                   = COLUMN
                    = "EL_Y_ECLIPJ2000"
   DATA_TYPE
                     = ASCII_REAL
    START_BYTE
                     = 152
   BYTES
                     = 6
   FORMAT
                     = "F6.3"
   UNIT
                     = "N/A"
   DESCRIPTION
                   = "Y component of unit vector aligned with electron
                         detector in ECLIPJ2000 coordinates"
                   = COLUMN
END_OBJECT
OBJECT
                   = COLUMN
                     = "EL_Z_ECLIPJ2000"
   NAME
                     = ASCII_REAL
   DATA TYPE
    START_BYTE
                     = 159
   BYTES
                    = 6
                    = "F6.3"
   FORMAT
   UNIT
                     = "N/A"
   DESCRIPTION
                     = "Z component of unit vector aligned with electron
                         detector in ECLIPJ2000 coordinates"
END_OBJECT
                   = COLUMN
OBJECT
                   = COLUMN
                    = "FC_X_ECLIPJ2000"
   NAME
   DATA_TYPE
                    = ASCII_REAL
```



Document No. RO-ROL-ROMAP-EAICD Issue/Rev. No. 001 / 003

Date 17-March-09

```
= "F6.3"
   FORMAT
                 = "N/A"
   UNIT
   DESCRIPTION
                = "X component of unit vector aligned with Faraday cup
                    in ECLIPJ2000 coordinates"
END_OBJECT
                = COLUMN
OBJECT
               = COLUMN
   NAME
                 = "FC_Y_ECLIPJ2000"
   DATA_TYPE
                 = ASCII_REAL
   START_BYTE
                = 173
   BYTES
                 = 6
                 = "F6.3"
   FORMAT
                 = "N/A"
   UNIT
                = "Y component of unit vector aligned with Faraday cup
   DESCRIPTION
                   in ECLIPJ2000 coordinates"
               = COLUMN
END_OBJECT
OBJECT
               = COLUMN
                 = "FC_Z_ECLIPJ2000"
   NAME
   DATA_TYPE
                = ASCII_REAL
                = 180
   START_BYTE
   BYTES
                 = 6
                = "F6.3"
   FORMAT
   UNIT
                 = "N/A"
                = "Z component of unit vector aligned with Faraday cup
   DESCRIPTION
                   in ECLIPJ2000 coordinates"
               = COLUMN
/* Add index column
                                                      * /
     Index column : measurement number
OBJECT
               = COLUMN
                 = "INDEX"
   NAME
   DATA_TYPE
                 = INTEGER
   START_BYTE
                 = 187
   BYTES
                 = 5
                 = "I5"
   FORMAT
                 = "N/A"
   UNTT
   DESCRIPTION
                = "Measurement index"
               = COLUMN
END_OBJECT
OBJECT
                 = COLUMN
                = "ENERGY"
   NAME
   DATA_TYPE
                = ASCII_REAL
   START_BYTE
                 = 193
                 = 7
   BYTES
                 = "F7.2"
   FORMAT
                 = "ELECTRONVOLT"
   UNIT
   DESCRIPTION
                 = "Energy step"
                 = COLUMN
END_OBJECT
OBJECT
                 = COLUMN
                 = "COUNTS"
   NAME
   DATA_TYPE
                = ASCII_REAL
   START_BYTE
                 = 201
   BYTES
                 = 8
                 = "F8.2"
   FORMAT
                 = "CM**-2*S**-1"
                 = "Electron counts"
   DESCRIPTION
                 = COLUMN
END_OBJECT
```



Document No. RO-ROL-ROMAP-EAICD

Issue/Rev. No. 001 / 003 Date 17-March-09

Page 120

4.3.5.5 Description of Instrument

The description of the instrument is done in above and as a brief overview in the INST.CAT catalog file.

4.3.5.6 Mission Specific Keywords

There is no mission specific keywords for ROMAP.

4.3.6 Housekeeping Calibrated Data Product Design (Level 3)

4.3.6.1 File Characteristics Data Elements

The PDS file characteristic data elements for ROMAP HK calibrated data (level 3) are:

```
RECORD_TYPE = FIXED_LENGTH
RECORD_BYTES = 165
FILE_RECORDS
LABEL_RECORDS
```

4.3.6.2 Data Object Pointers Identification Data Elements

The ROMAP HK calibrated data are organized as ASCII tables. The data object pointers (^TABLE) reference TAB files.

4.3.6.3 Instrument and Detector Descriptive Data Elements

4.3.6.4 Data Object Definition

Each TAB file contains a 18 columns table with the calibrated HK data (ADC units).

```
OBJECT = TABLE

NAME = "ROMAP_CALHK_TABLE"

INTERCHANGE_FORMAT = ASCII

ROWS = 18

ROW_BYTES = 165

^STRUCTURE = "ROMAP_CALHK.FMT"

END_OBJECT = TABLE
```

The structure of the TABLE object is described in the file ROMAP CALHK.FMT as follows:



DATA_TYPE

= CHARACTER

ROMAP EAICD

Document No. Issue/Rev. No.

RO-ROL-ROMAP-EAICD 001 / 003

Date 17-March-09 Page 121

```
YYYY-MM-DDThh:mm:ss.sss"
END_OBJECT
                      = COLUMN
OBJECT
                     = COLUMN
   NAME
                     = "OBT"
                     = ASCII_REAL
   DATA TYPE
                     = 25
    START_BYTE
   BYTES
                     = 15
                     = SECOND
   UNTT
   FORMAT
                     = "F15.5"
   DESCRIPTION
                     = "ROMAP 4 bytes counter representing the measurement
                        time synchronized with Lander On Board Time.
                        The time resolution is 0.03125 s"
END_OBJECT
                     = COLUMN
OBJECT
                     = COLUMN
                     = "CONTROLLER STATUS"
   NAME
   DATA_TYPE
                     = CHARACTER
                     = 42
   START_BYTE
                     = 4
   BYTES
                     = "Hexadecimal Format"
   FORMAT
   UNIT
                     = "N/A"
                     = " Controller Status Bits :
   DESCRIPTION
                      Bit
                                                  Description
                              Status flag: Instrument Mode was loaded
                                            at power-up from TC-Buffer
                              Status flag: MAG setting was loaded from
                      1
                                            TC-Buffer
                      3
                              Error flag : read TC-Buffer error at power-up
                      4
                              Error flag : write BRAM error; cleared after
                                             successfully writing BRAM
                              Error flag : TC-Buffer content error
                      5
                                            (illegal checksum)
                      6
                              Error flag : SPM Ion 1 counter overflow occurred
                                            (cleared after displaying SPM
                                             overflow error flag in HK data)
                              Error flag : SPM Ion 2 counter overflow occurred
                      7
                                            (cleared after displaying SPM
                                            overflow errorflag in HK data)
                              Error flag : SPM Electron counter overflow
                      8
                                            occurred (cleared after displaying
                                           SPM overflow error flag in HK data)
                      9
                              Status flag : Penning pressure sensor on/off
                     10
                              Status flag : Pirani pressure sensor on/off
                              Status flag : DUMMY FPGA output on/off
                     11
                     12..13
                              Not used
                              Status flags: IO, II identify instrument mode
                        If one of the bits 0 .. 5 is set once, it stays active
                        until the instrument is switched off."
END_OBJECT
                     = COLUMN
OBJECT
                     = COLUMN
   NAME
                     = "LAST RECEIVED TC (WORD 1)"
   DATA_TYPE
                     = CHARACTER
   START_BYTE
                     = 49
   BYTES
                     = 4
   FORMAT
                     = "N/A"
                     = "N/A"
   UNTT
   DESCRIPTION
                     = "Last received TC (word 1)in Hexadecimal Format"
END OBJECT
                     = COLUMN
OBJECT
                     = COLUMN
                     = "LAST RECEIVED TC (WORD 2)"
   NAME
```



Document No. RO-ROL-ROMAP-EAICD

Issue/Rev. No. 001 / 003 Date 17-March-09

```
START_BYTE
                    = 56
                    = 4
   BYTES
                   = "N/A"
                    = "N/A"
   UNTT
                   = "Last received TC (word 2 ) in Hexadecimal Format"
   DESCRIPTION
END OBJECT
                   = COLUMN
OBJECT
                    = COLUMN
                    = "POWER CONSUMPTION"
   NAME
   DATA_TYPE
                   = ASCII_REAL
   START_BYTE
                   = 62
   BYTES
                    = 8
                    = "F8.2"
   FORMAT
   UNIT
                    = MILLIWATT
   DESCRIPTION
                    = "Overall instrument power consumption
                      P = N * 76.3E-3 * 4 [mW]
END_OBJECT
                    = COLUMN
OBJECT
                    = COLUMN
                   = "+5V CURRENT"
   DATA_TYPE
                   = ASCII_REAL
   START_BYTE
                    = 71
                   = 7
   BYTES
   FORMAT
                   = "F7.2"
   UNIT
                    = VOLT
   DESCRIPTION
                   = "+5V current
                      I = N * 76.3E-3 * 0.5 [mA]"
END_OBJECT
                    = COLUMN
OBJECT
                    = COLUMN
   NAME
                   = "-5V CURRENT"
                    = ASCII_REAL
   DATA_TYPE
                   = 79
   START_BYTE
   BYTES
                    = 7
                    = "F7.2"
   FORMAT
   UNIT
                    = VOLT
   DESCRIPTION
                    = "-5V current
                      I = N * 76.3E-3 * 0.05 [mA]"
END OBJECT
                    = COLUMN
OBJECT
                   = COLUMN
                    = "ELECTRONICS TEMPERATURE"
   NAME
   DATA_TYPE
                    = ASCII_REAL
   START_BYTE
                    = 87
   BYTES
                    = 6
   FORMAT
                    = "F6.2"
                    = KELVIN
   UNIT
   DESCRIPTION
                   = "electronics temperature
                      T = (N * 76.3E-6 - 0.535) * 472.9 [°C]"
END_OBJECT
                    = COLUMN
OBJECT
                    = COLUMN
                    = "+28V CURRENT"
   NAME
                    = ASCII_REAL
   DATA TYPE
   START_BYTE
                   = 94
   BYTES
                    = 7
                    = "F7.2"
   FORMAT
   UNIT
                    = MILLIAMPERE
   DESCRIPTION
                   = "+28V current
                      I = N * 76.3E-3 * 0.025 [mA]"
END_OBJECT
                    = COLUMN
OBJECT
                    = COLUMN
                    = "SPM HV STATUS 1"
   NAME
   DATA_TYPE
                   = ASCII_REAL
   START_BYTE
                   = 102
   BYTES
                    = 5
```



END_OBJECT

OBJECT

ROMAP EAICD

Document No. Issue/Rev. No.

RO-ROL-ROMAP-EAICD 001 / 003

Date 17-March-09 Page 123

```
FORMAT = "F5.2
UNIT = VOLT
DESCRIPTION = "SPM HV status 1"
= COLUMN
END_OBJECT
OBJECT
                       = COLUMN
                       = "SPM HV STATUS 2"
    NAME
    DATA_TYPE = ASC.
START_BYTE = 108
                        = ASCII_REAL
                       = 8
                        = "F8.4"
    FORMAT
                        = VOLT
    UNIT
    DESCRIPTION = "SPM HV status 2"
END_OBJECT
                       = COLUMN
OBJECT
                        = COLUMN
    NAME = "SPM HV STATUS 3"
DATA_TYPE = ASCII_REAL
START_BYTE = 117
                       = 8
    BYTES
                        = "F8.4"
    FORMAT
    DESCRIPTION = "SPM HV status 3"
OBJECT = COLUMN
END_OBJECT
    - COLUMN
- "SPM HV STATUS 4"

DATA_TYPE = ASCII_REAL
START_BYTE = 126

BYTES
OBJECT
    FORMAT
                       = "F8.4"
    FORMAT = "F8.4"
UNIT = VOLT
DESCRIPTION = "SPM HV status 4"
END_OBJECT
                       = COLUMN
    NAME = "PENNING FACE."

DATA_TYPE = ASCII_INTEGER

RYTE = 135
OBJECT
                        = "PENNING PRESSURE"
    FORMAT
                        = "I7"
                        = PASCAL
    UNIT
    DESCRIPTION OBJECT
                        = "Penning pressure"
                        = COLUMN
END_OBJECT
OBJECT
                        = COLUMN
    = "PIRANI PRESS

DATA_TYPE = ASCII_INTEGER

START_BYTE = 143

BYTES
                        = "PIRANI PRESSURE"
                   1/"
= PASCAL
= "D:-
                        = "I7"
    FORMAT
    UNIT
    DESCRIPTION
                        = "Pirani pressure"
                        = COLUMN
END_OBJECT
OBJECT
                        = COLUMN
                        = "PROM CHECKSUM"
    NAME
                     = CHARACTER
    DATA_TYPE
    START_BYTE
                       = 152
    BYTES
                        = 4
                        = "N/A"
    FORMAT
    UNIT
                        = "N/A"
    DESCRIPTION
                       = "PROM checksum (computed at power-up)
```

in Hexadecimal Format"

= COLUMN

= COLUMN



Document No. RO-ROL-ROMAP-EAICD

Issue/Rev. No. 001 / 003 Date 17-March-09 Page 124

NAME = "INSTRUMENT ERROR FLAGS' DATA_TYPE = CHARACTER START_BYTE = 159 BYTES = 4 FORMAT = "N/A" UNTT = "N/A" = " Instrument Error Flags in Hexadecimal Format : DESCRIPTION Bit Description 0 Command overflow (a TC was received before the former was processed) 1 CDMS illegal word count 2 CDMS message error General CDMS receiving error General CDMS transmission error 5 Wrong telecommand received 6 CDMS request overflow (a CDMS request occurs before the former was processed) 7 Frame buffer overflow R MAG vector sampling overflow 9 CDMS error code word received 10 CDMS checksum error 11 checksum error in received CDMS SST word 12 SPM counter overflow 13 ADC sampling overflow 14 SPM transmission overflow

END_OBJECT = COLUMN

4.3.7 Magnetometer Science calibrated Data Product Design (Level 5)

SPM setup error"

There are two kinds of calibrated science data for the ROMAP MAG instrument, draft calibrated and calibrated. The level 5 contains calibrated data. The calibration includes removal of spacecraft influence, of all kinds of AC disturbances and taking into account of temperature dependency of magnets. Both data products (draft calibrated and calibrated) have the same format, i.e. the UTC, the OBT, the spacecraft position (X, Y, Z) and the magnetic field (Bx, By, Bz) in Instrument, Lander, Orbiter and ECLIP J2000 coordinates.

4.3.7.1 File Characteristics Data Elements

15

The PDS file characteristic data elements for ROMAP MAG science calibrated data are:

RECORD_TYPE = FIXED_LENGTH RECORD_BYTES = 119 FILE_RECORDS LABEL RECORDS

4.3.7.2 Data Object Pointers Identification Data Elements

The ROMAP MAG SC calibrated data are organized as ASCII tables. The data object pointers (^TABLE) reference TAB files.

4.3.7.3 Instrument and Detector Descriptive Data Elements

The following data identification elements provide additional information about the ROMAP-MAG data products.

```
INSTRUMENT_HOST_NAME = "ROSETTA-LANDER"

INSTRUMENT_HOST_ID = RL

INSTRUMENT_ID = ROMAP

INSTRUMENT NAME = "ROSETTA LANDER MAGNETOMETER AND PLASMA MONITOR"
```



Document No. RO-ROL-ROMAP-EAICD

Issue/Rev. No. 001 / 003 Date 17-March-09

Page 125

4.3.7.4 Data Object Definition

4.3.7.4.1 Level E data object definition (calibrated in instrument coordinates)

Each TAB file contains an eight columns table with the magnetic field and the spacecraft position.

```
OBJECT = TABLE

NAME = "ROMAP_MAG_CALSCE_TABLE"

INTERCHANGE_FORMAT = ASCII

ROWS = COLUMNS = 8

ROW_BYTES = 119

^STRUCTURE = "ROMAP_MAG_CALSCE.FMT"

END_OBJECT = TABLE
```

The structure of the TABLE object is described in the file ROMAP_MAG_CALSCE.FMT as follows:

```
Contents of format file
                                         "ROMAP_MAG_CALSCE.FMT"
/*
     Level E data object definition :
                                                                            * /
      calibrated in instrument coordinates
OBJECT
                      = COLUMN
   NAME
                      = "UTC"
   DATA_TYPE
                      = TIME
   START_BYTE
                      = 1
   BYTES
                      = 23
   DESCRIPTION
                      = "This column represents the UTC
                         Of the magnetic field vector in PDS standard format
                         YYYY-MM-DDThh:mm:ss.sss"
END_OBJECT
                      = COLUMN
OBJECT
                     = COLUMN
                     = "OBT"
                     = ASCII_REAL
   DATA TYPE
                     = 25
   START_BYTE
                     = 15
   BYTES
   UNTT
                     = SECOND
                     = "F15.5"
    FORMAT
   DESCRIPTION
                     = "ROMAP 4 bytes counter representing the measurement
                        time synchronized with Lander On Board Time.
                        The time resolution is 0.03125 s"
END_OBJECT
                     = COLUMN
OBJECT
                     = COLUMN
   NAME
                     = "POS_X"
   DATA TYPE
                     = ASCII_REAL
   START_BYTE
                     = 41
   BYTES
                     = 16
                     = "F16.3"
   FORMAT
                     = KILOMETER
   DESCRIPTION
                     = "X component of the Spacecraft (Lander) position,
                        ECLIPJ2000 coordinates"
END_OBJECT
                     = COLUMN
OBJECT
                     = COLUMN
                     = "POS_Y"
   NAME
    DATA_TYPE
                     = ASCII_REAL
   START_BYTE
                     = 58
```



END_OBJECT

ROMAP EAICD

Document No. RO-ROL-ROMAP-EAICD

Issue/Rev. No. 001 / 003 Date 17-March-09

Page 126

```
BYTES
                     = 16
                     = "F16.3"
   FORMAT
                    = KILOMETER
   UNIT
   DESCRIPTION
                    = "Y component of the Spacecraft (Lander) position,
                       ECLIPJ2000 coordinates"
END OBJECT
                     = COLUMN
OBJECT
                     = COLUMN
                    = "POS_Z"
   NAME
   DATA_TYPE
                    = ASCII_REAL
                    = 75
   START_BYTE
   BYTES
                     = 16
                    = "F16.3"
   FORMAT
                     = KILOMETER
   UNIT
   DESCRIPTION
                     = "Z component of the Spacecraft (Lander) position,
                        ECLIPJ2000 coordinates"
END_OBJECT
                     = COLUMN
OBJECT
                     = COLUMN
                    = "BX"
   NAME
   DATA_TYPE
                    = ASCII_REAL
   START_BYTE
                     = 92
                    = 8
   BYTES
   FORMAT
                    = "F8.2"
   UNIT
                     = NANOTESLA
   DESCRIPTION
                    = "Magnetic field X component,
                        calibrated, instrument coordinates"
                     = COLUMN
END_OBJECT
OBJECT
                    = COLUMN
   NAME
                    = "BY"
   DATA_TYPE
                    = ASCII_REAL
                    = 101
   START_BYTE
   BYTES
                    = 8
   FORMAT
                     = "F8.2"
                     = NANOTESLA
    UNIT
   DESCRIPTION
                     = "Magnetic field Y component,
                      calibrated, instrument coordinates"
END OBJECT
                     = COLUMN
OBJECT
                    = COLUMN
   NAME
                    = "BZ"
   DATA_TYPE
                     = ASCII_REAL
   START_BYTE
                    = 110
   BYTES
                     = 8
   FORMAT
                     = "F8.2"
                     = NANOTESLA
   UNIT
   DESCRIPTION
                    = "Magnetic field Z component,
                      calibrated, instrument coordinates"
```

4.3.7.4.2 Level F data object definition (calibrated in Lander coordinates)

Each TAB file contains an eight columns table with the magnetic field and the spacecraft position.

```
OBJECT = TABLE

NAME = "ROMAP_MAG_CALSCF_TABLE"

INTERCHANGE_FORMAT = ASCII

ROWS = 
COLUMNS = 8

ROW_BYTES = 119

^STRUCTURE = "ROMAP_MAG_CALSCF.FMT"

END_OBJECT = TABLE
```

= COLUMN

The structure of the TABLE object is described in the file ROMAP_MAG_CALSCF.FMT as follows:



Document No. Issue/Rev. No.

Date

RO-ROL-ROMAP-EAICD 001 / 003

17-March-09

```
Contents of format file "ROMAP_MAG_CALSCF.FMT"
/*
                                                                           * /
     Level F data object definition :
      calibrated in Lander coordinates
OBJECT
                      = COLUMN
   NAME
                      = "UTC"
    DATA_TYPE
                      = TIME
   START_BYTE
                      = 1
                      = 23
                      = "This column represents the UTC
   DESCRIPTION
                         Of the magnetic field vector in PDS standard format
                         YYYY-MM-DDThh:mm:ss.sss"
END_OBJECT
                      = COLUMN
OBJECT
                     = COLUMN
   NAME
                     = "OBT"
   DATA_TYPE
                     = ASCII_REAL
                    = 25
   START_BYTE
                     = 15
   BYTES
   UNTT
                     = SECOND
    FORMAT
                     = "F15.5"
                     = "ROMAP 4 bytes counter representing the measurement
   DESCRIPTION
                        time synchronized with Lander On Board Time.
                        The time resolution is 0.03125 s"
END_OBJECT
                     = COLUMN
                     = COLUMN
OBJECT
   NAME
                     = "POS_X"
   DATA TYPE
                    = ASCII_REAL
    START_BYTE
                    = 41
                     = 16
   BYTES
                    = "F16.3"
   FORMAT
   UNIT
                     = KILOMETER
   DESCRIPTION
                     = "X component of the Spacecraft (Lander) position,
                        ECLIPJ2000 coordinates"
END OBJECT
                     = COLUMN
OBJECT
                     = COLUMN
                    = "POS_Y"
   NAME
    DATA_TYPE
                     = ASCII_REAL
                     = 58
    START_BYTE
   BYTES
                     = 16
                     = "F16.3"
   FORMAT
   TINIT
                     = KILOMETER
   DESCRIPTION
                    = "Y component of the Spacecraft (Lander) position,
                        ECLIPJ2000 coordinates"
END_OBJECT
                     = COLUMN
OBJECT
                     = COLUMN
   NAME
                     = "POS_Z"
   DATA_TYPE
                     = ASCII_REAL
                     = 75
    START_BYTE
                     = 16
   BYTES
   FORMAT
                     = "F16.3"
   UNIT
                     = KILOMETER
   DESCRIPTION
                     = "Z component of the Spacecraft (Lander) position,
                        ECLIPJ2000 coordinates"
                     = COLUMN
END_OBJECT
OBJECT
                     = COLUMN
   NAME
                     = "BX"
   DATA TYPE
                     = ASCII REAL
                     = 92
   START_BYTE
                     = 8
   FORMAT
                     = "F8.2"
   UNIT
                     = NANOTESLA
```



Document No. Issue/Rev. No. 0

RO-ROL-ROMAP-EAICD 001 / 003

Date 17-March-09 Page 128

```
DESCRIPTION = "Magnetic field X component, calibrated, Lander coordinates"

END_OBJECT = COLUMN

OBJECT = COLUMN

NAME = "BY"

DATA_TYPE = ASCII_REAL

START_BYTE = 101
```

BYTES = 8
FORMAT = "F8.2"
UNIT = NANOTESLA

DESCRIPTION = "Magnetic field Y component, calibrated, Lander coordinates"

END_OBJECT = COLUMN

OBJECT = COLUMN NAME = "BZ"

DATA_TYPE = ASCII_REAL START_BYTE = 110

BYTES = 8
FORMAT = "F8.2"
UNIT = NANOTESLA

DESCRIPTION = "Magnetic field Z component, calibrated, Lander coordinates"

END_OBJECT = COLUMN

4.3.7.4.3 Level G data object definition (calibrated in Orbiter coordinates)

Each TAB file contains an eight columns table with the magnetic field and the spacecraft position.

```
OBJECT
                          = TABLE
                          = "ROMAP_MAG_CALSCG_TABLE"
 NAME
  INTERCHANGE_FORMAT
                          = ASCII
 ROWS
                          =
  COLUMNS
                          = 8
                          = 119
 ROW_BYTES
                          = "ROMAP_MAG_CALSCG.FMT"
  ^STRUCTURE
END_OBJECT
                          = TABLE
```

The structure of the TABLE object is described in the file ROMAP_MAG_CALSCG.FMT as follows:

```
/*
                Contents of format file "ROMAP_MAG_CALSCG.FMT"
                                                                            * /
/*
      Level F data object definition :
                                                                            * /
      calibrated in Orbiter coordinates
                                                                            * /
OBJECT
                      = COLUMN
                      = "UTC"
    NAME
    DATA_TYPE
                      = TIME
    START_BYTE
                      = 1
    BYTES
                      = 23
    DESCRIPTION
                      = "This column represents the UTC
                         Of the magnetic field vector in PDS standard format
                         YYYY-MM-DDThh:mm:ss.sss"
END_OBJECT
                      = COLUMN
OBJECT
                     = COLUMN
   NAME
                     = "OBT"
    DATA_TYPE
                     = ASCII_REAL
    START_BYTE
                     = 25
    BYTES
                     = 15
    UNIT
                     = SECOND
                     = "F15.5"
    FORMAT
    DESCRIPTION
                     = "ROMAP 4 bytes counter representing the measurement
                        time synchronized with Lander On Board Time.
                        The time resolution is 0.03125 s"
```



Document No. RO-ROL-ROMAP-EAICD

Issue/Rev. No. 001 / 003 Date 17-March-09

```
END_OBJECT
                    = COLUMN
OBJECT
                    = COLUMN
                    = "POS_X"
   NAME
   DATA_TYPE
                    = ASCII_REAL
   START_BYTE
                    = 41
                    = 16
   BYTES
   FORMAT
                    = "F16.3"
                    = KILOMETER
   UNTT
   DESCRIPTION
                    = "X component of the Spacecraft (Lander) position,
                       ECLIPJ2000 coordinates"
END_OBJECT
                     = COLUMN
OBJECT
                     = COLUMN
   NAME
                    = "POS_Y"
   DATA_TYPE
                    = ASCII_REAL
   START_BYTE
                    = 58
                    = 16
   BYTES
                    = "F16.3"
   FORMAT
                    = KILOMETER
   UNIT
   DESCRIPTION
                   = "Y component of the Spacecraft (Lander) position,
                       ECLIPJ2000 coordinates"
END OBJECT
                    = COLUMN
OBJECT
                    = COLUMN
   NAME
                    = "POS_Z"
                    = ASCII_REAL
   DATA_TYPE
                    = 75
    START_BYTE
                    = 16
   BYTES
                    = "F16.3"
   FORMAT
   UNIT
                    = KILOMETER
   DESCRIPTION
                   = "Z component of the Spacecraft (Lander) position,
                       ECLIPJ2000 coordinates"
END_OBJECT
                    = COLUMN
OBJECT
                    = COLUMN
   NAME
                    = "BX"
   DATA_TYPE
                    = ASCII_REAL
                    = 92
   START_BYTE
                    = 8
   BYTES
   FORMAT
                    = "F8.2"
                    = NANOTESLA
   UNIT
   DESCRIPTION
                     = "Magnetic field X component,
                       calibrated, Orbiter coordinates"
END_OBJECT
                    = COLUMN
                    = COLUMN
OBJECT
                    = "BY"
   DATA_TYPE
                    = ASCII_REAL
   START_BYTE
                    = 101
   BYTES
                    = 8
                    = "F8.2"
   FORMAT
                     = NANOTESLA
    UNIT
                    = "Magnetic field Y component,
   DESCRIPTION
                     calibrated, Orbiter coordinates"
END_OBJECT
                    = COLUMN
OBJECT
                    = COLUMN
                    = "BZ"
   NAME
   DATA_TYPE
                    = ASCII_REAL
                    = 110
   START_BYTE
   BYTES
                    = 8
                    = "F8.2"
   FORMAT
                    = NANOTESLA
   UNIT
   DESCRIPTION
                   = "Magnetic field Z component,
                     calibrated, Orbiter coordinates"
END_OBJECT
                     = COLUMN
```



Document No. RO-ROL-ROMAP-EAICD

Issue/Rev. No. 001 / 003 Date 17-March-09

Page 130

4.3.7.4.4 Level H data object definition (calibrated in ECLIP J2000 coordinates)

Each TAB file contains an eight columns table with the magnetic field and the spacecraft position.

```
OBJECT = TABLE

NAME = "ROMAP_MAG_CALSCH_TABLE"

INTERCHANGE_FORMAT = ASCII

ROWS = 
COLUMNS = 8

ROW_BYTES = 119

^STRUCTURE = "ROMAP_MAG_CALSCH.FMT"

END_OBJECT = TABLE
```

The structure of the TABLE object is described in the file ROMAP_MAG_CALSCH.FMT as follows:

```
Contents of format file "ROMAP_MAG_CALSCH.FMT"
      Level F data object definition :
      calibrated in ECLIP J2000 coordinates
OBJECT
                     = COLUMN
                     = "UTC"
   NAME
   DATA_TYPE
                      = TIME
   START_BYTE
                     = 1
   BYTES
                     = 23
   DESCRIPTION
                      = "This column represents the UTC
                         Of the magnetic field vector in PDS standard format
                         YYYY-MM-DDThh:mm:ss.sss"
                      = COLUMN
END_OBJECT
OBJECT
                     = COLUMN
   NAME
                    = "OBT"
   DATA_TYPE
                    = ASCII_REAL
                    = 25
   START_BYTE
                    = 15
   BYTES
                     = SECOND
   UNIT
   FORMAT
                     = "F15.5"
                     = "ROMAP 4 bytes counter representing the measurement
   DESCRIPTION
                       time synchronized with Lander On Board Time.
                        The time resolution is 0.03125 s"
END_OBJECT
                     = COLUMN
OBJECT
                     = COLUMN
   NAME
                     = "POS_X"
   DATA TYPE
                     = ASCII_REAL
   START_BYTE
                    = 41
   BYTES
                     = 16
                    = "F16.3"
   FORMAT
                     = KILOMETER
   UNIT
   DESCRIPTION
                    = "X component of the Spacecraft (Lander) position,
                          ECLIPJ2000 coordinates"
END_OBJECT
                     = COLUMN
OBJECT
                     = COLUMN
                     = "POS Y"
   NAME
   DATA_TYPE
                     = ASCII_REAL
   START_BYTE
                     = 58
   BYTES
                     = 16
   FORMAT
                     = "F16.3"
   UNIT
                     = KILOMETER
   DESCRIPTION
                     = "Y component of the Spacecraft (Lander) position,
                        ECLIPJ2000 coordinates"
END_OBJECT
                     = COLUMN
OBJECT
                     = COLUMN
```



Document No. RO-ROL-ROMAP-EAICD

Issue/Rev. No. 001 / 003 Date 17-March-09

Page 131

```
NAME
                    = "POS_Z"
                  = ASCII_REAL
   DATA_TYPE
   START_BYTE
                   = 75
                    = 16
   BYTES
                    = "F16.3"
   FORMAT
   UNTT
                   = KILOMETER
   DESCRIPTION = "Z component of the Spacecraft (Lander) position,

FCLIDI2000 coordinates"
                       ECLIPJ2000 coordinates"
END_OBJECT
                   = COLUMN
OBJECT
                    = COLUMN
   NAME
                    = "BX"
   DATA_TYPE = ASCII_REAL
START_BYTE = 92
   BYTES
                    = 8
                    = "F8.2"
   FORMAT
   UNIT
                   = NANOTESLA
   DESCRIPTION = "Magnetic field X component,
                       calibrated, ECLIPJ2000 coordinates"
                   = COLUMN
END_OBJECT
OBJECT
                    = COLUMN
                   = "BY"
   NAME
   DATA_TYPE
                 = ASCII_REAL
                   = 101
   START_BYTE
   BYTES
                    = 8
                   = "F8.2"
   FORMAT
   UNIT
                    = NANOTESLA
   DESCRIPTION
                   = "Magnetic field Y component,
                     calibrated, ECLIPJ2000 coordinates"
END_OBJECT
                   = COLUMN
OBJECT
                   = COLUMN
                   = "BZ"
   START_BYTE = ASCII_REAL = 110
   BYTES
                    = 8
   FORMAT
                   = "F8.2"
   UNIT
                    = NANOTESLA
   DESCRIPTION = "Magnetic field Z component,
                     calibrated, ECLIPJ2000 coordinates"
END OBJECT
                    = COLUMN
```

4.3.7.5 Description of Instrument

The description of the instrument is done in above and as a brief overview in the INST.CAT catalog file.

5 Appendix: Available Software to read PDS files

The level 3 housekeeping and science PDS files can be read with the PDS table verifier tool "tbtool" and readpds (Small Bodies Node tool).

6 Appendix: Example of PDS detached label for ROMAP MAG level 2 data product



Document No. Issue/Rev. No.

Date

001 / 003 17-March-09

RO-ROL-ROMAP-EAICD

```
LABEL_REVISION_NOTE = "2007-07-16, SONC, version 1.0"
/* PVV version 3.0 */
/* Edited Science data
/* FILE CHARACTERISTIC DATA ELEMENTS */
RECORD_TYPE
                     = FIXED_LENGTH
                     = 18990
FILE_RECORDS
RECORD_BYTES
                     = 65
FILE_NAME
                     = "MAG_FS2_070225015459_00004.TAB"
/* DATA OBJECT POINTERS */
^ROMAP_MAG_RAWSC_TABLE
                          = ("MAG_FS2_070225015459_00004.TAB",1 <BYTES>)
DATA_SET_ID
                   = "RL-CAL-ROMAP-2-MARS-MAG-V1.0"
              = "ROSETTA-LANDER MARS ROMAP 2 MARS MAG V1.0"
= "MAG_FS2_070225015459_00004"
DATA_SET_NAME
PRODUCT ID
PRODUCT_CREATION_TIME = 2008-03-17T10:20:01
                    = "INTERNATIONAL ROSETTA MISSION"
MISSION_NAME
MISSION_PHASE_NAME = "MARS SWING-BY"
MISSION ID
                     = ROSETTA
INSTRUMENT_HOST_NAME = "ROSETTA-LANDER"
INSTRUMENT_HOST_ID = RL
PRODUCT_TYPE
                    = EDR
                     = 2007-02-25T01:54:59.194
START_TIME
STOP_TIME
                     = 2007-02-25T01:59:55.303
SPACECRAFT_CLOCK_START_COUNT = "1/130989270.09"
SPACECRAFT_CLOCK_STOP_COUNT = "1/130989566.12"
                     = "SONC"
PRODUCER ID
PRODUCER_FULL_NAME = "SCIENCE OPERATIONS AND NAVIGATION CENTER"
PRODUCER_INSTITUTION_NAME = "CNES"
INSTRUMENT ID
                     = ROMAP
INSTRUMENT_NAME
                     = UNK
INSTRUMENT TYPE
                     = {"FLUXGATE MAGNETOMETER", "ELECTROSTATIC ANALYZER",
                          "FARADAY CUP" }
DETECTOR_ID
                     = MAG
                     = "Magnetometer"
DETECTOR_DESC
INSTRUMENT MODE ID
                     = "N/A"
INSTRUMENT_MODE_DESC = "N/A"
TARGET_NAME
                     = "MARS"
                     = "PLANET"
TARGET TYPE
PROCESSING_LEVEL_ID = 2
DATA_QUALITY_ID
                    = -1
DATA_QUALITY_DESC
                    = "-1 : NOT QUALIFIED"
/* GEOMETRY PARAMETERS */
/* SPACECRAFT LOCATION: Position <km> */
SC_SUN_POSITION_VECTOR = ( -18553289.9, 195616341.6, 90223877.3)
/* TARGET PARAMETERS: Position <km>, Velocity <km/s> */
SC_TARGET_POSITION_VECTOR = ( -153787159.6, 250943772.8, 114210041.1)
SC_TARGET_VELOCITY_VECTOR = (
                                     -35.3,
                                                   -20.1,
                                                                 -8.6)
/* SPACECRAFT POSITION WITH RESPECT TO CENTRAL BODY */
SPACECRAFT_ALTITUDE = 315694750.8 <km>
SUB_SPACECRAFT_LATITUDE = -21.06 <deg>
SUB_SPACECRAFT_LONGITUDE = 122.76 <deg>
NOTE = "The values of the keywords SC_SUN_POSITION_VECTOR,
       SC_TARGET_POSITION_VECTOR and SC_TARGET_VELOCITY_VECTOR
       are related to the EMEJ2000 reference frame.
       The values of SUB_SPACECRAFT_LATITUDE and SUB_SPACECRAFT_LONGITUDE
```

Document No. RO-ROL-ROMAP-EAICD

Issue/Rev. No. 001 / 003 Date 17-March-09

Page 133

```
are northern latitude and eastern longitude in the standard
      planetocentric IAU_<TARGET_NAME> frame.
      All values are computed for the time = START_TIME.
      Distances are given in <km> velocities in <km/s>, Angles in <deg>"
/* DATA OBJECT DEFINITION */
                    = ROMAP_MAG_RAWSC_TABLE
                    = "ROMAP_MAG EDITED SCIENCE DATA"
 NAME
 INTERCHANGE_FORMAT = ASCII
                    = 18990
 ROWS
 COLUMNS
                    = 5
 ROW BYTES
                   = 65
                   = "ROMAP_MAG_RAWSC.FMT"
 ^STRUCTURE
END_OBJECT
                    = ROMAP_MAG_RAWSC_TABLE
END
```

7 Appendix: Example of PDS combined detached label for ROMAP SPM level 2 data product

```
PDS_VERSION_ID
                            = PDS3
LABEL_REVISION_NOTE = "2009-03-16, SONC, version 1.0"
/* PVV version 3.0 */
               Edited Science data (Level 2)
                                                               * /
DATA_SET_ID
                     = "RL-CAL-ROMAP-2-CVP-SPM-V1.0"
DATA_SET_NAME
                    = "ROSETTA-LANDER CAL ROMAP 2 CVP SPM V1.0"
PRODUCT_ID
                     = "SPM_FS2_040514013124"
PRODUCT_CREATION_TIME = 2009-03-11T08:29:37
MISSION NAME
                 = "INTERNATIONAL ROSETTA MISSION"
MISSION_PHASE_NAME = "COMMISSIONING"
MISSION_ID
                     = ROSETTA
INSTRUMENT_HOST_NAME = "ROSETTA-LANDER"
INSTRUMENT_HOST_ID
                     = RL
PRODUCT_TYPE
                    = EDR
START TIME
                   = 2004-05-14T01:31:24.815
STOP TIME
                    = 2004-05-14T01:34:17.627
SPACECRAFT_CLOCK_START_COUNT = "031312529.93750"
SPACECRAFT_CLOCK_STOP_COUNT = "042637969.93750"
                    = "SONC"
PRODUCER ID
PRODUCER_FULL_NAME = "SCIENCE OPERATIONS AND NAVIGATION CENTER"
PRODUCER_INSTITUTION_NAME = "CNES"
INSTRUMENT_ID
                    = ROMAP
INSTRUMENT_NAME
                  = "N/A"
                   = {"FLUXGATE MAGNETOMETER", "ELECTROSTATIC ANALYZER",
INSTRUMENT_TYPE
                        "FARADAY CUP"}
                    = SPM
DETECTOR ID
DETECTOR_DESC
                   = "Simple Plasma Monitor"
INSTRUMENT_MODE_ID = "N/A"
INSTRUMENT_MODE_DESC = "N/A"
              = "CALIBRATION"
TARGET_NAME
TARGET_TYPE
                    = "CALIBRATION"
PROCESSING_LEVEL_ID = 2
DATA_QUALITY_ID = -1
DATA_QUALITY_DESC = "-1 : NOT QUALIFIED"
```



Document No. RO-ROL-ROMAP-EAICD

Issue/Rev. No. 001 / 003 Date 17-March-09

```
/* GEOMETRY PARAMETERS */
/* SPACECRAFT LOCATION: Position <km> */
SC_SUN_POSITION_VECTOR = ( 58256145.8, 110046457.3, 46674031.2)
/* TARGET PARAMETERS: Position <km>, Velocity <km/s> */
SC_TARGET_POSITION_VECTOR = ( -31604133.9, -1530439.7, SC_TARGET_VELOCITY_VECTOR = ( -6.8, -3.6,
                                               -3.6,
/* SPACECRAFT POSITION WITH RESPECT TO CENTRAL BODY */
SPACECRAFT_ALTITUDE = 31680363.9 <km>
SUB_SPACECRAFT_LATITUDE = 3.08 <deg>
SUB_SPACECRAFT_LONGITUDE =
                            108.33 <deg>
NOTE = "The values of the keywords SC_SUN_POSITION_VECTOR,
       SC_TARGET_POSITION_VECTOR and SC_TARGET_VELOCITY_VECTOR
       are related to the EMEJ2000 reference frame.
       The values of SUB_SPACECRAFT_LATITUDE and SUB_SPACECRAFT_LONGITUDE
       are northern latitude and eastern longitude in the standard
       planetocentric IAU_<TARGET_NAME> frame.
       All values are computed for the time = START_TIME.
       Distances are given in <km> velocities in <km/s>, Angles in <deg>"
/* DATA OBJECT DEFINITION */
OBJECT
                            = FILE
  RECORD_TYPE
                            = FIXED_LENGTH
  FILE_RECORDS
                             = 96
  RECORD_BYTES
                            = 196
  ^ROMAP_SPM_PAR_ION_CNA_TABLE = "SPMP_FS2_040514013124_CNA.TAB"
                            = ROMAP_SPM_PAR_ION_CNA_TABLE
  OBJECT
                             = ROMAP_SPM_PAR_ION_CNA
      INTERCHANGE_FORMAT
                            = ASCII
      ROWS
                            = 96
                            = "ROMAP_SPM_PAR_ION_CNA.FMT"
      ^STRUCTURE
                            = 14
      COLUMNS
     ROW_BYTES
                            = 196
  END_OBJECT
                             = ROMAP_SPM_PAR_ION_CNA_TABLE
END_OBJECT
                             = FILE
OBJECT
                             = FILE
  RECORD TYPE
                             = FIXED LENGTH
  FILE_RECORDS
                            = 192
  RECORD_BYTES
                            = 148
  ^ROMAP_SPM_PAR_ION_CNE_TABLE = "SPMP_FS2_040514013124_CNE.TAB"
  OBJECT
                            = ROMAP_SPM_PAR_ION_CNE_TABLE
                            = ROMAP_SPM_PAR_ION_CNE
      NAME
      INTERCHANGE_FORMAT
                            = ASCII
                            = 192
                            = "ROMAP_SPM_PAR_ION_CNE.FMT"
      ^STRUCTURE
      COLUMNS
                            = 14
      ROW_BYTES
                            = 148
  END_OBJECT
                             = ROMAP_SPM_PAR_ION_CNE_TABLE
END_OBJECT
                             = FILE
OBJECT
                             = FILE
  RECORD TYPE
                             = FIXED_LENGTH
  FILE_RECORDS
                             = 96
  RECORD_BYTES
                             = 194
  ^ROMAP_SPM_PAR_ION_CRA_TABLE = "SPMP_FS2_040514013124_CRA.TAB"
                            = ROMAP_SPM_PAR_ION_CRA_TABLE
                            = ROMAP_SPM_PAR_ION_CRA
      INTERCHANGE_FORMAT
                            = ASCII
                            = 96
      ROWS
      ^STRUCTURE
                            = "ROMAP_SPM_PAR_ION_CRA.FMT"
      COLUMNS
                             = 14
                            = 194
      ROW_BYTES
  END_OBJECT
                            = ROMAP_SPM_PAR_ION_CRA_TABLE
END_OBJECT
                             = FILE
```



END

ROMAP EAICD

Document No. RO-ROL-ROMAP-EAICD

Issue/Rev. No. 001 / 003 Date 17-March-09

Page 135

```
OBJECT
                           = FILE
 RECORD_TYPE
                           = FIXED_LENGTH
 FILE_RECORDS
 RECORD_BYTES
                           = 145
 ^ROMAP_SPM_PAR_ION_CRE_TABLE = "SPMP_FS2_040514013124_CRE.TAB"
 OBJECT
                          = ROMAP_SPM_PAR_ION_CRE_TABLE
                           = ROMAP_SPM_PAR_ION_CRE
     INTERCHANGE_FORMAT
                           = ASCII
     ROWS
                           = 192
     ^STRUCTURE
                           = "ROMAP_SPM_PAR_ION_CRE.FMT"
     COLUMNS
                           = 14
     ROW_BYTES
                           = 145
 END OBJECT
                           = ROMAP_SPM_PAR_ION_CRE_TABLE
END_OBJECT
                           = FILE
OBJECT
                           = FILE
 RECORD_TYPE
                           = FIXED_LENGTH
 FILE_RECORDS
                           = 54
 RECORD_BYTES
                           = 119
 ^ROMAP_SPM_PAR_FC_TABLE = "SPMF_FS2_040514013124.TAB"
 OBJECT
                           = ROMAP_SPM_PAR_FC_TABLE
                           = ROMAP_SPM_PAR_FC
     INTERCHANGE_FORMAT = ASCII
     ROWS
                           = 54
     COLUMNS
                           = 12
     ROW_BYTES
                           = 119
                           = "ROMAP_SPM_FC.FMT"
     ^STRUCTURE
 END_OBJECT
                           = ROMAP_SPM_PAR_FC_TABLE
END_OBJECT
                           = FILE
OBJECT
                           = FILE
 RECORD_TYPE
                           = FIXED_LENGTH
                           = 96
 FILE_RECORDS
                           = 119
 RECORD_BYTES
 ^ROMAP_SPM_PAR_ELEC_TABLE = "SPME_FS2_040514013124.TAB"
 OBJECT
                           = ROMAP_SPM_PAR_ELEC_TABLE
                           = ROMAP_SPM_PAR_ELEC
     NAME
     INTERCHANGE_FORMAT = ASCII
     ROWS
                           = 96
     COLUMNS
                           = 12
     ROW_BYTES
                           = 119
                           = "ROMAP_SPM_ELEC.FMT"
      ^STRUCTURE
 END_OBJECT
                           = ROMAP_SPM_PAR_ELEC_TABLE
END_OBJECT
                           = FILE
```

8 Appendix: Example of Directory Listing of Data Set RL-CAL-ROMAP-2-CVP-SPM-V1.0

```
-AAREADME.TXT

-CATINFO.TXT
-DATASET.CAT
-INST.CAT
-CATALOG----- INSTHOST.CAT
-MISSION.CAT
-PERSON.CAT
-REF.CAT
-SOFTWARE.CAT

-HK----- -RHK_FH2_040908120217_02155.LBL
-RHK_FH2_040908120217_02155.TAB
```



Document No. Issue/Rev. No. Date

RO-ROL-ROMAP-EAICD 001 / 003

Date 17-March-09 Page 136

		raye	130
-RL-CAL-ROMAP-2-CVP-SPM-V1.0-	-DATA	-sc	-SPME_FS2_040514013124.TAB -SPME_FS2_041007004354.TAB -SPME_FS2_041007004502.TAB -SPME_FS2_041009001317.TAB -SPME_FS2_041009001425.TAB -SPMF_FS2_040514013124.TAB -SPMF_FS2_041007004354.TAB -SPMF_FS2_041007004502.TAB -SPMF_FS2_041009001317.TAB -SPMF_FS2_041009001317.TAB -SPMF_FS2_041009001425.TAB -SPMF_FS2_040514013124_CNA.TAB -SPMP_FS2_040514013124_CNA.TAB -SPMP_FS2_040514013124_CNA.TAB -SPMP_FS2_040514013124_CRA.TAB -SPMP_FS2_040514013124_CRA.TAB -SPMP_FS2_041007004502_CNA.TAB -SPMP_FS2_041007004502_CNA.TAB -SPMP_FS2_041007004502_CRA.TAB -SPMP_FS2_041007004502_CRA.TAB -SPMP_FS2_041007004502_CRA.TAB -SPMP_FS2_041009001425_CNA.TAB -SPMP_FS2_041009001425_CNA.TAB -SPMP_FS2_041009001425_CRA.TAB -SPMF_FS2_041009001425_CRA.TAB -SPMF_FS2_041007004354_CR.TAB -SPMF_FS2_041007004354_CR.TAB -SPMF_FS2_041009001317_CN.TAB -SPMF_FS2_041009001317_CN.TAB -SPMF_FS2_041009001317_CR.TAB -SPMF_FS2_041007004354_RAW.LBL -SPM_FS2_041007004354_RAW.LBL -SPM_FS2_041009001317_RAW.LBL -SPM_FS2_041009001317_RAW.LBL -SPM_FS2_041009001317_RAW.LBL -SPM_FS2_041009001317_RAW.LBL
	-DOCUMENT	-DOCINFO.TXT -EAICD_ROMAP.DOC -EAICD_ROMAP.LBL -RO-LRO-DP-300002-UA.LBL -RO-LRO-DP-300002-UA.PDF -ROMAP_CALIBRATION_DESC.TXT -ROMAP_CALIBRATION_DESC.LBL -TIMELINE_CVP.TXT -TIMELINE_CVP_DESC.TXT -TIMELINE_CVP_PART1.LBL -TIMELINE_CVP_PART1.PNG -TIMELINE_CVP_PART2.LBL -TIMELINE_CVP_PART2.PNG	
	-INDEX	-INDXINFO.TXT -INDEX.LBL -INDEX.TAB	
	-LABEL	-ROMAP_SPM -ROMAP_SPM -ROMAP_SPM -ROMAP_SPM	HK.FMT _ELEC.FMT